

ALLIANZ GROUP SOLVENCY AND FINANCIAL CONDITION REPORT 2017



CONTENT

Executive Summary	7
A Business and Performance	9
A.1 Business	
A.1.1 Business operations	
A.1.1.1 Insurance operations	
A.1.1.2 Asset Management	
A.1.1.3 Corporate and Other	
A.1.2 Group structure	
A.1.2.1 Group holdings	
A.1.2.2 Interest in the share capital exceeding 10 % of the voting rights	
A.1.3 Significant business and other events	
A.1.3.1 Significant changes in the scope of consolidation	
A.1.3.2 Recent organizational changes	
A.1.4 Further information	
A.1.4.1 Group supervisor	
A.1.4.2 Group auditor	
A.1.4.3 Relevant transactions within the Group	
A.1.4.4 Scope of consolidation	
A.2 Underwriting Performance	
A.2.1 Non-life	
A.2.1.1 Underwriting performance at an aggregate level	12
A.2.1.2 Underwriting performance by material geographical area A.2.1.3 Underwriting performance by material Solvency II line of business	LZ
A.2.1.5 Onder writing performance by material solvency if the or business	
A.2.2 Lire A.2.2.1 Underwriting performance at an aggregate level	
A.2.2.2 Underwriting performance by material geographical area	
A.2.2.3 Underwriting performance by material Solvency II line of business	
A.3 Investment Performance	
A.3.1 Investment result and its components	
A.3.2 Gains and losses directly recognized in equity	
A.3.3 Information about investments in securitization	
A.4 Performance of Other Activities	
A.4.1 Asset Management – material income and expenses incurred over the reporting period	
A.4.1.1 Operating revenues	
A.4.1.2 Operating profit	
A.4.2 Corporate and Other – operating result incurred over the reporting period	
A.4.3 Leasing arrangements	
A.5 Any Other Information	

B System of Governance

B.1	General Information on the System of Governance	21
I	3.1.1 Overview	21
	B.1.1.1 Allianz as a European Company (SE)	21
	B.1.1.2 Board of Management of Allianz SE	21
	B.1.1.3 Supervisory Board of Allianz SE B.1.1.4 Annual General Meeting	22
	B.1.1.4 Annual General Meeting	23
	B.1.1.5 Declaration of conformity with the German Corporate Governance Code	23
I	3.1.2 Internal control framework	23
	B.1.2.1 Overview	23
	B.1.2.2 "Three Lines of Defense" model	25
I	3.1.3 Policy framework	28
I	3.1.4 Material changes to the System of Governance	29
	3.1.5 Remuneration policy and practices	29
	B.1.5.1 Remuneration principles	29

B.1.5.2 System of Governance	
B.1.5.3 Remuneration of the Allianz SE Board of Management	
B.1.5.4 Remuneration of the Allianz SE Supervisory Board	
B.1.5.5 Individual and collective performance criteria	
B.1.5.6 Related party transactions	
B.2 Fit and Proper Requirements	
B.2.1 Policy	
B.2.2 Processes	
B.3 Risk Management System including the Own Risk and Solvency Assessment	34
B.3.1 Risk management framework	34
B.3.2 Strategy and objectives	34
B.3.3 Risk governance structure	
B.3.3.1 Supervisory Board and Board of Management	
B.3.3.2 Overall risk organization and roles in risk management	
B.3.4 Risk management process	
B.3.4.1 Risk-based steering and risk management	
B.3.4.2 Internal risk capital model for quantifiable risks	
B.3.4.3 Adequacy of internal model to business profile and model governance B.3.4.4 Top Risk Assessment	
B.3.4.5 Specific risk management processes	
B.3.5 Own Risk and Solvency Assessment (ORSA)	
B.3.5.1 Review and approval	
B.3.5.2 ORSA process	
B.4 Internal Control System	
B.5 Internal Audit Function	
B.5.1 Implementation of the Internal Audit function	41
B.5.2 Organizational independence	
B.6 Actuarial Function	
B.7 Outsourcing	
B.7.1 Overview	
B.7.2 Group Outsourcing Policy	
B.7.3 Scope of transactions and participating companies (legal entities) included in this report	
B.7.4 Outsourcing transactions	
B.8 Any Other Information	
B.8 Any Other Information B.8.1 Assessment of the adequacy of the System of Governance	
B.o.1 Assessment of the ddequacy of the system of Governance	
B.8.3 Other material information	
B.8.3 Other material information	

C Risk Profile

C1 Underwriting Dick	FO
C.1 Underwriting Risk	
C.1.1 Underwriting risk Property-Casualty	
C.1.1.1 Premium risk	50
C.1.1.2 Reserve risk	
C.1.2 Underwriting risk Life/Health	51
C.1.2.1 Risk measurement	51
C.1.2.2 Concentration of risks	51
C.1.2.3 Mitigation of risks	
C.1.2.4 Risk sensitivity	
C.1.3 Business risk	
C.1.3.1 Risk measurement	
C.1.3.2 Concentration of risks	
C.1.3.3 Mitigation of risks	
C.1.3.4 Risk sensitivity	
C.1.4 Results	
C.2 Market Risk	
C.2.1 Risk measurement	
C.2.2 Mitigation of risks	
C.2.3 Concentration of risks	
C.2.4 Equity risk	
C.2.4.1 Risk sensitivity	
C.2.5 Interest rate risk	

C.2.5.1 Risk sensitivity	
C.2.6 Credit spread risk	
C.2.6.1 Risk sensitivity	
C.2.7 Inflation risk	
C.2.8 Currency risk	
C.2.8.1 Risk sensitivity	
C.2.9 Real estate risk	
C.2.10 Results	
C.3 Credit Risk	
C.3.1 Risk measurement	
C.3.2 Concentration of risks	
C.3.3 Mitigation of risks	
C.3.4 Risk sensitivities	
C.3.5 Results	
C.4 Liquidity Risk	
C.4.1 Risk measurement	
C.4.2 Concentration of risks	
C.4.3 Mitigation of risks	
C.4.4 Risk sensitivities	
C.4.5 Expected profit included in future premiums (EPIFP)	
C.5 Operational Risk	
C.5.1 Risk measurement	
C.5.2 Concentration of risks	
C.5.3 Mitigation of risks	
C.5.4 Risk sensitivity	
C.5.5 Results	
C.6 Other Material Risks	
C.6.1 Strategic risk	
C.6.1.1 Risk measurement and mitigation	
C.6.2 Reputational risk	
C.6.2.1 Risk measurement and mitigation	
C.6.3 Intra-group transactions	
C.7 Any Other Information	
C.7.1 Significant risk concentration at the Group level	
C.7.2 Other material information	

D Valuation for Solvency Purposes

50	cope of consolidation	61
	1 Assets	
	D.1.1 Goodwill	
	D.1.2 Deferred acquisition costs	
	D.1.3 Intangible assets	64
	D.1.4 Deferred tax assets	64
	D.1.5 Pension benefit surplus	65
	D.1.6 Property, plant and equipment held for own use	65
	D.1.7 Investments (other than assets held for index-linked and unit-linked funds)	
	D.1.7.1 Property (other than for own use)	66
	D.1.7.2 Holdings in related undertakings, including participations	66
	D.1.7.3 Equities	67
	D.1.7.3 Equities D.1.7.4 Bonds	67
	D.1.7.5 Collective investment undertakings (Investment funds)	67
	D.1.7.6 Derivatives	67
	D.1.7.7 Deposits other than cash equivalents	67
	D.1.7.8 Other investments	
	D.1.8 Assets held for index-linked and unit-linked contracts	
	D.1.9 Loans and mortgages	68
	D.1.10 Reinsurance recoverables	68
	D.1.11 Deposits to cedants	68
	D.1.12 Insurance and intermediaries receivables	68

D.1.16 Amounts due in respect of Own Funds items or initial funds called up but not yet paid in	69
D.1.17 Cash and cash equivalents	69
D.1.18 Any other assets, not elsewhere shown	69
D.2 Technical Provisions	70
D.2.1 Technical provisions as of 31 December 2017	70
D.2.1.1 Overview	70
D.2.1.2 Changes in technical provisions compared to previous year	72
D.2.1.3 Valuation differences between IFRS and MVBS	
D.2.2 Calculation of technical provisions	
D.2.2.1 General principles	
D.2.2.2 Best estimate liabilities D.2.2.3 Reinsurance recoverables and SPVs	
D.2.2.4 Risk margin	
D.2.2.5 Methods and assumptions used for valuation	
D.2.2.6 Group and legal entity responsibilities	
D.3 Other Liabilities	
D.3.1 Contingent liabilities	
D.3.2 Provisions other than technical provisions	
D.3.3 Pension benefit obligations	
D.3.3.1 Overview	
D.3.3.2 Defined benefit plans	79
D.3.3.3 Defined contribution plans	
D.3.4 Deposits from reinsurers	
D.3.5 Deferred tax liabilities	
D.3.6 Derivatives	81
D.3.7 Debts owed to credit institutions	82
D.3.8 Financial liabilities other than debts owed to credit institutions	
D.3.9 Insurance and intermediaries payables	
D.3.10 Reinsurance payables	
D.3.11 Payables (trade, not insurance)	
D.3.12 Subordinated liabilities	
D.3.13 Any other liabilities, not elsewhere shown	
D.3.14 Leasing	
D.3.14.1 General description, recognition and valuation	
D.3.14.2 Leasing arrangements	
D.4 Alternative Methods for Valuation	
D.5 Any Other Information	
D.5.1 Calculation of the credit spreads used for the valuation of financial liabilities	
D.5.2 Other material information	85
E Capital Management	86
E.1 Own Funds	
E.1.1 Objectives, policies and processes	
E.1.2 Scope of consolidation	
E.1.2 Scope of consolidation E.1.3 Compilation process for eligible Own Funds	
E.1.4 Reconciliation between IFRS and MVBS excess of assets over liabilities	
E.1.5 Basic Own Funds (after deductions) and available Own Funds	
E.1.6 Eligible Own Funds (excluding Own Funds from other financial sector and from undertakings included via	
E.1.7 Eligible Own Funds (including Own Funds from other financial sector and from undertakings included via I	JAA) to meet the

Group SCR	00
E.1.8 Structure, amount, and quality of basic Own Funds (after deductions)	90
E.1.9 Nature of the restrictions to the transferability and fungibility of Solo Own Funds	92
E.1.10 Own Funds movements over the reporting period	93
E.1.11 Subsequent events with impact on Own Funds in future	94
E.2 Solvency Capital Requirement and Minimum Capital Requirement	95
E.2.1 Use of standard formula and simplifications	

E.	2.2 Use of undertaking-specific parameters in the standard formula	95
	.2.3 Inputs used for the MCR calculation	
E.3	Use of the Duration-based Equity Risk Sub-module in the Calculation of the Solvency Capital Requirement	96
E.4	Differences between the Standard Formula and Any Internal Model Used	97
E.	.4.1 Scope and usage of the internal model	97
E.	.4.2 Methodology underlying the internal model	97
E.	.4.3 Aggregation and capital add-ons	99
E.	.4.4 Main differences per risk module between the internal model and the standard formula	100
E.5	Non-compliance with the Minimum Capital Requirement and Non-compliance with the Solvency Capital Requirement	102
E.6	Any Other Information	103

Appendix

Simplified Overview of the Allianz Group Structure	105
Quantitative Reporting Templates	
List of Tables	188
List of Figures	189

EXECUTIVE SUMMARY

The Allianz Group (Allianz SE and its subsidiaries) has prepared this Solvency and Financial Condition Report for the Allianz Group based on §§ 40, 277 of the German Insurance Supervisory Act (VAG, transposing Articles 51 and 256 of the Directive/138/EC), chapter XII of Title I, chapter V of Title II of the Delegated Regulation (EU) 2015/35, and the Guidelines on reporting and public disclosure EIOPA-BoS-15/109.

The structure of this report follows Annex XX of the Delegated Regulation and covers the financial year 2017.

All amounts in this report are presented in thousands of Euros (\in thou), in line with Article 2 of the Regulation (EU) 2015/2452. Due to rounding, numbers presented may not add up precisely to the totals provided and percentages may not precisely reflect the absolute figures.

Information is provided in a sufficient level of detail, so as to allow the reader to obtain a comprehensive view of the solvency and financial condition of the Allianz Group and addresses the following topics:

A: BUSINESS AND PERFORMANCE

The Allianz Group offers property-casualty insurance, life/health insurance, and asset management products and services in over 70 countries, with the largest of our operations located in Europe. This chapter offers an overview of the Group and its structure. It then provides an analysis of the strong underwriting performance of our Non-life and Life insurance segments $- \notin 2,607,659$ thou and $\notin 4,411,638$ thou, respectively – including material geographic areas and lines of business, followed by an analysis of our resilient investment performance of $\notin 24,450,869$ thou. The performance of our Asset Management and Corporate and Other business segments is also covered where material.

B: SYSTEM OF GOVERNANCE

This chapter describes the roles, functions, and responsibilities of our two-tier board system (Board of Management and Supervisory Board) as well as the internal control and policy framework. In general, the application of our corporate rules framework is governed by the principles of proportionality and materiality, with specific cases evaluated based on sound business judgment. In the section on the Fit and Proper requirements, we describe our specific requirements concerning skills, knowledge, and expertise of our key function holders. Allianz has set up a comprehensive risk management framework, which is described in detail, including our risk management strategies, objectives, monitoring and reporting procedures, as well as an overview of the Own Risk and Solvency Assessment (ORSA) process. The chapter concludes with descriptions of how our internal control system, Internal Audit function, Actuarial function and outsourcing are implemented.

C: RISK PROFILE

Risk is measured and steered based on an approved Group internal model¹. The resulting risk profile provides an overview of how risks are distributed over different risk categories, and determines the regulatory capital requirements in accordance with Solvency II. This chapter

provides an overview of the risk categories contributing to our Solvency Capital Requirement (SCR) of \in 33,316,733 thou. We provide qualitative and quantitative information on risk exposures, concentrations, mitigation and sensitivities for the following risk categories: underwriting, market, credit, liquidity, operational, and any other material risks.

D: VALUATION FOR SOLVENCY PURPOSES

This chapter provides information on the market value balance sheet (MVBS) and a comparison of MVBS and statutory figures, which are based on IFRS at Group level. We provide a quantitative and qualitative explanation for material differences in the valuation of assets, technical provisions and other liabilities, including the main differences between the bases, methods and main assumptions used.

E: CAPITAL MANAGEMENT

We provide information on our Group's Own Funds including a quantitative and qualitative description of material differences in the excess of assets over liabilities, as calculated for the financial statements and for Solvency II purposes, including information on the structure of basic Own Funds and the tiering of eligible Own Funds. Eligible Own Funds (including Own Funds from other financial sector and from undertakings included in the Group solvency figures, using the deduction and aggregation method) amount to \in 76,393,131 thou. This chapter also explains the main differences between the underlying assumptions of the standard formula and our internal model used for, and any other relevant information regarding, the calculation of our Group Solvency Capital Requirement.

In terms of Solvency II regulatory capitalization, our capitalization ratio was 229%. Without considering the volatility adjuster it would amount to 212%.

There were no material changes to our business and performance, System of Governance, risk profile, valuation for solvency purposes, and capital management over the reporting period.

¹_The Group internal model is a partial model as its scope does not include all related insurance undertakings of Allianz SE (but all quantifiable risk categories).

BUSINESS AND PERFORMANCE



A.1 BUSINESS

A.1.1 Business operations

Allianz SE and its subsidiaries (the Allianz Group) offer propertycasualty¹ insurance, life/health² insurance and asset management products and services in over 70 countries, with the largest of our operations located in Europe. The Allianz Group serves 88.0 million customers.

Allianz SE is headquartered in Munich, Germany, and has the legal form of a European Company (Societas Europaea). Allianz SE, the parent company of the Group, also acts as a reinsurer, providing reinsurance coverage in particular to Group companies.

A.1.1.1 INSURANCE OPERATIONS

We offer a wide range of property-casualty and life/health insurance products to both retail and corporate customers. For the Property-Casualty business segment, these include motor, accident, property, general liability, travel insurance and assistance services; the Life/Health business segment offers savings and investment-oriented products in addition to life and health insurance. We are the leading property-casualty insurer worldwide and rank among the top five in the life/health insurance business. Our key markets (in terms of premiums) for both property-casualty and life/health are Germany, France, Italy, and the United States.

Most of our insurance markets are served by local Allianz companies. However, some business lines – such as Allianz Global Corporate & Specialty (AGCS), Allianz Partners (AP) (formerly Allianz Worldwide Partners) and Credit Insurance – are run globally.

A.1.1.2 ASSET MANAGEMENT

Our two major investment management businesses, PIMCO and AllianzGI, operate under Allianz Asset Management (AAM). We are one of the largest asset managers in the world that actively manage assets. Our offerings cover a wide range of equity, fixed income, and alternative investment products and solutions. Our core markets here are the United States, Germany, France, Italy, Great Britain, and the Asia-Pacific region.

A.1.1.3 CORPORATE AND OTHER

The Corporate and Other business segment's activities include the management and support of the Allianz Group's businesses through its central holding functions, as well as Banking and the reportable segment Alternative Investments.

A.1.2 Group structure

For information on the governance and organizational structure of the Group, please refer to the chapter "B. System of Governance".

A simplified overview of the Allianz Group structure as of 31 December 2017 can be found in the Appendix to this report on page 105.

1_Property-Casualty is also referred to as Non-life 2_Life/Health is also referred to as Life.

A.1.2.1 GROUP HOLDINGS

A list of all subsidiaries and related undertakings of the Allianz Group, along with details on their business activities, size, regulation status, and information as to whether they use an internal model, can be found in the Qualitative Reporting Template (QRT) S.32.01.22 in the Appendix to this report on page 123.

The Allianz Group does not have any branches considered material according to Article 354 (1) of the Delegated Regulation (EU) 2015/35 (Delegated Regulation).

A.1.2.2 INTEREST IN THE SHARE CAPITAL EXCEEDING 10% OF THE VOTING RIGHTS

We are not aware of any direct or indirect interests in the share capital of Allianz SE that exceed 10% of the voting rights.

A.1.3 Significant business and other events

A.1.3.1 SIGNIFICANT CHANGES IN THE SCOPE OF CONSOLIDATION

SIGNIFICANT ACQUISITIONS

In 2017 no significant acquisitions occurred.

SIGNIFICANT CHANGES IN NON-CONTROLLING INTERESTS

In November and December 2017, the Allianz Group increased its share of the Euler Hermes Group SA share capital (excluding treasury shares held by Euler Hermes) to approximately 78%. Through a simplified cash tender offer in January and February 2018, as well as the following acquisition of further Euler Hermes shares, the Allianz Group extended its ownership of Euler Hermes to 93.86% (excluding the treasury shares) until 22 February 2018.

In April 2018 Allianz initiated the necessary steps for a squeezeout procedure by launching a further simplified cash tender offer. With this tender offer, Allianz Group increased its share to 94.91% (excluding the treasury shares) as of 20 April 2018. The squeeze out of the remaining free float shares (3.64% of the share capital) was conducted on 27 April 2018 as announced by the French securities and markets authority Autorité des Marchés Financiers on 24 April 2018.

CLASSIFICATION AS HELD FOR SALE

As of 31 December 2017, all requirements were still fulfilled to present Oldenburgische Landesbank AG, Oldenburg, allocated to the reportable segment Banking (Corporate and Other) as a disposal group classified as held for sale. The Allianz shares in Oldenburgische Landesbank AG were transferred to the buyer on 7 February 2018.

SIGNIFICANT DISPOSALS AND DECONSOLIDATIONS

In 2017 no significant disposals and deconsolidations occurred.

A.1.3.2 RECENT ORGANIZATIONAL CHANGES

Some minor reallocations between the reportable segments have been made.

A.1.4 Further information

A.1.4.1 GROUP SUPERVISOR

Responsibility for the financial supervision of the Allianz Group lies with the German Federal Financial Supervisory Authority ("Bundesanstalt für Finanzdienstleistungsaufsicht" – BaFin), which is also the coordinator appointed from amongst the competent authorities involved in the supervision of financial conglomerates. Contact data are as follows:

Graurheindorfer Str. 108 53117 Bonn Postfach 1253 53002 Bonn Phone: + 49 228 / 4108-0 Fax: + 49 228 / 4108-1550 E-Mail: poststelle@bafin.de De-Mail: poststelle@bafin.de-mail.de

A.1.4.2 GROUP AUDITOR

The Allianz Group's financial statements as well as the respective management report as of 31 December 2017 have been audited by KPMG AG Wirtschaftsprüfungsgesellschaft (KPMG). Contact data are as follows:

Ganghoferstraße 29 80339 München Phone: + 49 89 / 9282 - 00 E-Mail: information@kpmg.de

KPMG issued an unqualified auditor's opinion on 28 February 2017. Our consolidated financial statements have been prepared in line with the International Financial Reporting Standards (IFRS) adopted by the European Union. In addition, KPMG performed both an audit of our market value balance sheet as of 31 December 2017 and a review of our interim financial statements as of 30 June 2017. The completion of the audit/review and the resulting unqualified opinions are both stated in the auditor's report, which carries the signature of the two independent auditors responsible.

For the fiscal year 2018, the Supervisory Board has appointed PricewaterhouseCoopers GmbH (PwC) as auditor for our financial statements.

A.1.4.3 RELEVANT TRANSACTIONS WITHIN THE GROUP

"Relevant transactions within the Group", in the Allianz Group's definition, are transactions between Allianz entities to which at least one (re)insurer established in the European Economic Area (EEA) is a party and with transaction amounts exceeding 5% of the Group Solvency Capital Requirement. In 2017, these very significant transactions were mainly related to intra-group loans, cash-pool transactions, internal reinsurance and to the internal sale of loans. New or prolonged very significant intra-group loans amounting to \in 23,960,463 thou were incepted during the reporting period, of which \in 8,558,174 thou already expired in 2017. Very significant intragroup loans amounting to \in 3,492,270 thou were repaid early during the reporting period. Very significant reinsurance transactions are related to quota-share contracts between Allianz Versicherungs-AG and Allianz SE with a premium volume of \in 4,313,736 thou.

During the reporting period there has been a very significant internal sale of loans between Allianz entities amounting to \in 1,959,713 thou. The Allianz cash pool enables Allianz entities (on a voluntary basis) to pool available liquidity resources in order to achieve attractive returns. Allianz SE guarantees daily liquidity and a performance of at least the EONIA rate. Apart from a share of any outperformance, there is no associated cost for the participating entities. Short-term overdrafts for Allianz entities are available subject to central approval. In addition, the Group supervisor has defined that intra-group transactions decided by the Board of Management of Allianz SE also qualify for very significant intra-group transactions. All very significant intra-group transactions have to be reported to the Group supervisor on an ad-hoc basis.

For information on significant changes in the scope of consolidation – such as significant acquisitions, significant changes in noncontrolling interests, classification as held for sale as well as significant disposals and deconsolidations – as well as for recent organizational changes, please refer to the section "A.1.3 Significant business and other events".

A.1.4.4 SCOPE OF CONSOLIDATION

Material differences between the scope of the Group used for the consolidated financial statements and the scope used for the consolidated data, as determined in accordance with Article 335 of the Delegated Regulation, are described in the chapter "D. Valuation for Solvency Purposes".

Chapter A is based on the scope of consolidation used for the consolidated financial statements, as there are no material differences between the two in terms of performance measures.

A.2 UNDERWRITING PERFORMANCE

€ thou

A.2.1 Non-life

The Allianz Group's definition of underwriting performance for the Non-life segment (Property-Casualty) as used for its financial statements under IFRS is consistent with the line items shown in the QRT S.05.01.02.

A reconciliation between the total underwriting performance as shown in our financial statements and in the aforementioned QRT is provided below.

Table 1: Non-life – reconciliation of the underwriting performance as shown in the financial statements and in the QRT S.05.01.02 € thou

	2017
Total as shown in financial statements	2,010,511
Change in aggregated policy reserve – part of life insurance under Solvency II	304,776
Health insurance pursued similar to life insurance	(22,529)
Annuities – part of life insurance under Solvency II	277,320
Scope difference	37,581
Total according to QRT S.05.01.02	2,607,659

The reason for the above-mentioned adjustments is that IFRS product classifications might differ from the classification methodology applied in this report. An example is German accident insurance with premium refund, where risk products are jointly sold with life-like components. The movements of these life-like components are normally reported in the "change in aggregate policy reserve" line under IFRS but are excluded from the Non-life underwriting result for this report.

The scope difference between Solvency II and IFRS financial statements is due to the fact that not all of our subsidiaries report according to Solvency II logic. This is true in particular for subsidiaries with immaterial contributions or which have recently been acquired.

A.2.1.1 UNDERWRITING PERFORMANCE AT AN AGGREGATE LEVEL

Our Non-life underwriting performance was affected by high losses from natural catastrophes throughout the year 2017 and by a lower run-off result than in 2016, which was additionally affected by the Ogden rate change in the beginning of 2017. These negative impacts were, however, mitigated by a continued strong underwriting performance at the Allianz Group's core European markets, such as Italy and Spain. Furthermore, we registered major improvements in our Latin American subsidiaries.

A.2.1.2 UNDERWRITING PERFORMANCE BY MATERIAL GEOGRAPHICAL AREA

In the below analysis – as opposed to the QRT S.05.01.02 – we show the performance of our Global Lines separately, in order to better reflect the true underlying drivers of our performance by geographical area. Table 2: Non-life – underwriting performance by material geographical area

2017 603,423 815,380 196,807 165,368	2016 820,786 676,759 147,332
815,380 196,807	676,759
815,380 196,807	676,759
196,807	
196,807	
	147.332
165,368	/= = =
	159,337
(6,399)	62,503
-	-
369,101	450,852
(75,872)	(196,235)
203,804	121,946
63,642	33,439
282,677	444,357
(34,889)	37,899
(116,024)	144,547
(61,895)	64,378
(88,598)	131,712
(1,058,980)	65,237
1,350,112	(165,868)
	(75,872) 203,804 63,642 282,677 (34,889) (116,024) (61,895) (88,598)

1 Business in the United States is written by the Global Lines only.

2_Underwriting performance contains foreign currency translation differences due to different translation treatments

between country and line of business view of approximately € 7.6 mn.

The Allianz Group's home country **Germany** remains the biggest market in terms of premiums, with Allianz Versicherungs AG being the market-leader in the local property-casualty market. The underwriting performance weakened compared to the previous year. The losses from storms in 2017 – such as Xavier, Paul and Herwart – surmounted the already high level of 2016.

The underwriting performance of our operations in **Italy** increased and remained outstanding. A negative trend in average premium levels and a higher amount of natural catastrophe losses was more than offset by an improvement in underlying losses as well as a higher contribution from run-off.

France's underwriting result increased profiting from favorable claims development and further expense savings. These improvements overcompensated a lower contribution from run-off.

Australia's underwriting performance remained stable. Favorable claims development combined with expense savings could offset a higher burden from natural catastrophes as well as a lower run-off level.

Our underwriting result in **Great Britain** decreased. This was mainly due to reserve adjustments following the Ogden rate change as well as a higher impact from large losses.

Western & Southern European markets recorded a decline in underwriting performance. Our positive performance in Spain could only partly offset the losses resulting from heavy hails in Turkey, while Turkey also suffered from a regulatory change on the motor thirdparty liability insurance policies. Although our underwriting performance in Latin America was still negative, it improved compared to the previous year, mainly driven by a positive development of our Brazilian motor business.

Central & Eastern Europe continued to record good underwriting performance. Aside from a technical effect due to a change in the annuities model in Hungary, price increases, cost-savings, and other profitability measures led to an overall better underwriting result compared to the previous year, mainly attributable to Hungary, the Czech Republic, and Romania.

Other includes our business in the Middle East, Russia, Ukraine, and Asia. Overall, we saw an improvement in our underwriting performance. This was mainly attributable to our business in Malaysia, and China.

Our **Global Insurance Lines** book comprises the global portfolios of Allianz Global Corporate & Specialty, Euler Hermes, Reinsurance, and Allianz Partners. This year's underwriting performance was heavily impacted by a high burden from natural catastrophes such as the storms Irma, Maria, and Harvey but also events such as the California wildfires in October as well as large losses. In sum, these events were the main driver for a decline in underwriting performance.

A.2.1.3 UNDERWRITING PERFORMANCE BY MATERIAL SOLVENCY II LINE OF BUSINESS

Table 3: Non-life – underwriting performance by material Solvency II line of business

	2017	2016
Direct business and accepted proportional reinsurance	2,462,755	2,318,348
Fire and other damage to property insurance	290,027	452,203
Motor vehicle liability insurance	401,168	279,883
Other motor insurance	259,609	147,703
General liability insurance	333,716	81,049
Assistance	122,662	117,305
Marine, aviation, and transport insurance	100,310	86,820
Other	955,264	1,153,385
Accepted non-proportional reinsurance	144,903	680,632
Total	2,607,659	2,998,981

DIRECT BUSINESS AND ACCEPTED PROPORTIONAL REINSURANCE

Fire and other damage to property insurance is Allianz Group's biggest line of business in terms of net premiums earned, with the strongest contributions coming from our Allianz companies in Germany and France as well as from our Global Insurance Lines AGCS, and Reinsurance. Compared to 2016, we saw a decrease in our underwriting result which was mainly attributable to Germany, Italy and AGCS. It was a result of natural catastrophes such as the heavy storm season and the California wildfires.

Although our **motor vehicle liability insurance** portfolio shrunk slightly in terms of net earned premiums, it increased its underwriting performance over the last year. This was mainly due to a positive run-off result in Italy as well as a positive run-off development in Germany, where a reserve strengthening weighed down on the previous year's results. Furthermore, a technical effect from an annuities model change, price increases, and cost-savings in Hungary affected the underwriting performance positively. Our other motor insurance line of business mostly includes motor own-damage short-tail covers for both retail and commercial customers. Here, an increase in underwriting performance was largely driven by Spain and Brazil as a result of improved profitability management and – in the case of Brazil – of growth due to a newly released product. This overall positive development was partially offset by Switzerland and Germany, which both recorded a rise in claims severity and were also burdened by weather related events such as storms and hail.

The positive development in our underwriting performance of our **general liability insurance** portfolio was mainly driven by improved run-off levels in Italy and AGCS. The latter benefited from a base effect from 2016, when reserves had to be strengthened. The biggest driver for this strengthening was the integration of Fireman's Fund Insurance Company into AGCS. Further profitability measures at AGCS also contributed positively.

Allianz Partners, the global leader for travel and assistance, is the main provider of **assistance** products within Allianz Group. It contributes almost 90% of net earned premiums to this line of business and generates the largest share of our net underwriting result in this field. Overall, the underwriting performance development of this portfolio remained stable over the reporting period.

While many local Allianz companies offer **marine**, **aviation**, **and transport insurance**, this line comprises mostly business written by AGCS, which kept its underwriting performance stable. The increase over the reporting period can largely be attributed to our Reinsurance business, which benefited from a higher run-off result.

The following lines of business are summarized as **other**:

- credit and suretyship insurance,
- income protection insurance,
- workers' compensation insurance,
- legal expenses insurance,
- medical expense insurance, and
- miscellaneous financial loss.

Compared to 2016, the underwriting result declined. Main drivers were **miscellaneous financial loss** from reserve strengthening at AGCS and **income protection insurance** with a reallocation of performance to the Life segment in Switzerland.

ACCEPTED NON-PROPORTIONAL REINSURANCE

A major share of our portfolio in **accepted non-proportional reinsurance** was written in the property line at Reinsurance and AGCS. The decline in underwriting performance is mainly attributable to the wide range of natural catastrophes in 2017.

A.2.2 Life¹

Allianz Group defines its underwriting performance for the Life segment (Life/Health insurance) as operating profit shown under IFRS,

€ thou

¹_Prior year figures changed in order to reflect the roll-out of profit source reporting to Turkey. Furthermore, prior year figures have been adjusted in order to reflect the impact resulting from an accounting policy change to measure the Guaranteed Minimum Income Benefit (GMIB) liability at fair value for our life business.

and thus more broadly than under the definition given for the line items in the QRT S.05.01.02.

A reconciliation between the total underwriting performance as shown in the financial statements (operating profit) and in the aforementioned QRT, is provided below.

Table 4: Life – reconciliation of the underwriting performance as shown in the financial statements and in the QRT S.05.01.02

€ thou

	2017
Total as shown in the financial statements ¹	4,411,638
Operating investment result (excl. investment expenses)	(21,293,788)
Net fee and commission result	(753,784)
Net other result	198,469
Non-scope entities, life-like business and consolidations	(449,252)
Total according to QRT S.05.01.02	(17,886,717)
1_Corresponds to operating profit under IFRS.	

The line items in the above-mentioned QRT do not include one of the major components of the underwriting performance (operating profit) in our Life segment (Life/Health insurance) according to IFRS, namely the operating investment result. The net fee and commission result as well as the net other result are also not subject to the Solvency II reporting.

The scope difference between Solvency II and IFRS is due to the fact that our subsidiaries with immaterial contributions are not included in the Solvency II reporting scope.

Further adjustments are related to the Non-life products which are jointly sold with life-like components. For purposes of the aforementioned QRT, these life-like components are reclassified from the Non-life to the Life underwriting result.

A.2.2.1 UNDERWRITING PERFORMANCE AT AN AGGREGATE LEVEL

Our South Korean business was disposed of at the end of 2016. In order to best reflect the actual underlying drivers, our underwriting performance in 2016 was reported excluding South Korea and the South Korean loss was specified as a separate item.

We recorded a strong underwriting result in 2017. The increase compared to 2016 was largely due to an improved technical margin in France and higher unit-linked fees in Italy.

A.2.2.2 UNDERWRITING PERFORMANCE BY MATERIAL GEOGRAPHICAL AREA

Table 5: Life – underwriting performance by material geographical area

€ thou

	2017	2016
Home country		
Germany Life	1,155,292	1,259,889
Germany Health	210,060	170,609
Top 5		
France	663,917	656,235
Italy	243,148	253,658
Spain	277,473	226,943
Belgium	94,742	106,603
USA	1,049,269	1,081,086
Asia Pacific	192,121	165,567
Other markets	525,616	438,541
Total (excl. South Korea)	4,411,638	4,359,132
Loss – South Korea	-	(81,689)
Total (incl. South Korea)	4,411,638 ¹	4,277,443 ¹

1_Corresponds to operating profit under IFRS. In light of the new operating profit definition, restructuring charges are reported outside of operating profit unless shared with policyholders. 2016 figures have been adjusted accordingly.

Our underwriting performance in the region German Speaking Countries declined slightly, due to a high deferred acquisition costs true-up in 2016 and a lower investment margin in our **German** life business, driven by asset/liability management optimization in 2016. This was partially offset by a higher investment margin in the German health business following a better performance of the equity market.

In the region Western & Southern Europe, the two biggest sources of the underwriting performance were **Italy** and **France**. A better combined ratio in the health business in France offset a lower investment margin, driven by a one-off gain due to a real estate sale in the previous year. In Italy, the slight decrease in underwriting performance in 2017 was primarily driven by a non-recurring coinsurance reserve release in 2016. This was partially compensated by higher unit-linked management fees.

The underwriting performance in the **United States** remained almost stable in U.S. Dollar, as the lower hedging result and unlocking impact in our business with fixed-indexed annuities was largely offset by favorable hedging-related effects in our variable annuity business. However, our overall underwriting performance in the Unites States decreased slightly, driven by the depreciation of the U.S. Dollar.

Our underwriting performance in 2017 in **Spain** benefited from non-recurring realized gains that resulted from the optimization of our asset/liability management.

In the Asia-Pacific region, the underwriting performance improved supported by a better claim experience from Group health contracts in **Thailand**.

A.2.2.3 UNDERWRITING PERFORMANCE BY MATERIAL SOLVENCY II LINE OF BUSINESS

Table 6: Life – underwriting performance by material Solvency II line of business

€ thou

	2017	2016
Health insurance	476,207	325,868
Insurance with profit participation	1,855,247	2,077,750
Index-linked and unit-linked insurance	809,805	649,039
Other life insurance	1,153,903	1,239,915
Non-scope entities and non-material lines of business	116,476	66,560
Total (excl. South Korea)	4,411,638	4,359,132
Loss – South Korea	-	(81,689)
Total (incl. South Korea)	4,411,638 ¹	4,277,443 ¹

1_Corresponds to operating profit under IFRS. In light of the new operating profit definition, restructuring charges are

reported outside of operating profit unless shared with policyholders. 2016 figures have been adjusted accordingly.

The higher results in the **health insurance** line of business were mainly driven by France, due to an improved combined ratio, and by the German health business where a higher investment margin was achieved.

Insurance with profit participation contributed the most of all lines of business in the Life/Health business segment. The lower underwriting performance compared to 2016 was largely attributable to the German life business, caused by a high deferred acquisition costs true-up in 2016 and the optimization of asset/liability management, which led to higher realized gains in 2016. Our French business contributed as well, as a real estate sale had generated a nonrecurring gain.

Major contributors among the **index-linked and unit-linked insurance** lines of business were the United States, Germany, Italy, and France. The increased underwriting performance was driven by favorable hedging-related impacts in our U.S. variable annuities business.

Our other life insurance mainly consists of our fixed-indexed annuity business in the United States as well as European portfolios, e.g. in Spain, Portugal, Italy, Benelux, and in the Central Eastern Europe region. The lower underwriting performance was driven by the normalization of the U.S. fixed-indexed annuity business due to a lower hedging result and the unlocking impact. This was partly offset by the one-off realized gains in Spain that resulted from the optimization of asset/liability management.

A.3 INVESTMENT PERFORMANCE

A.3.1 Investment result and its components

Allianz Group assets held for investment are mainly driven by our insurance businesses, with the vast majority of our assets being invested in debt instruments.

In the following table we provide an overview of the asset allocation within our investment portfolio.

Table 7: Asset allocation

As of 31 December	2017		2016	
Type of investment		%		%
Debt instruments; thereof:	576,141,027	86.7	577,256,223	88.4
Government bonds	213,553,660	37.1	213,574,269	37.0
Covered bonds	82,992,992	14.4	89,900,398	15.6
Corporate bonds (excl. banks)	195,622,213	34.0	189,473,305	32.8
Banks	30,559,710	5.3	32,871,029	5.7
Other	53,412,452	9.3	51,437,221	8.9
Equities	60,167,400	9.1	49,940,485	7.6
Real estate	11,419,013	1.7	11,731,854	1.8
Cash & Other	16,701,751	2.5	14,152,657	2.2
Total	664,429,191	100.0	653,081,218	100.0

The development of our investment result and its components is mainly driven by the asset allocation of our investments and the capital market developments within the respective asset classes. The table below provides an overview of our investment result and its components:

Table 8: Development of the investment result

~		
£	thou	
τ	uiuu	

	Debt instruments		Equities		Real Estate, Cash & Other		Total	
	2017	2016	2017	2016	2017	2016	2017	2016
Interest and similar income ¹	17,641,875	18,669,133	2,708,019	2,104,294	1,498,296	1,375,824	21,537,553	21,800,123
Realized gains and losses	4,089,787	5,988,830	2,311,502	2,186,440	144,484	227,560	6,545,773	8,402,830
Impairments (net)	(9,579)	(105,429)	(1,114,887)	(1,876,918)	(35,306)	42,165	(1,159,772)	(1,940,182)
Income from financial assets and liabilities carried at fair value through income (net)	-	_	-	-	_	-	(1,203,926)	(849,883) ²
Investment expenses	-	-	-	-	-	-	(1,268,759)	(1,305,745)
Investment result ¹							24,450,869	26,107,143

 $1_{\text{The total}}$ is calculated net of interest expenses of \in (310,636) thou (2016: \in (349,128) thou) as those expenses are not assigned to single asset categories. Therefore the values shown for each asset category do not add up to the total presented. 2_Due to the change in accounting policies for the Guaranteed Minimum Income Benefits (GMIBs), the figures as of 31 December 2016 were adjusted retrospectively.

Table 9: Development of interest and similar income (net of interest expenses) – split by instruments

€ thou		
Type of investment	2017	2016
Debt instruments; thereof:	17,641,875	18,669,133
Bonds	15,917,931	17,041,349
Loans	1,723,944	1,627,784
Equities	2,708,019	2,104,294
Listed	1,067,668	972,288
Non-Listed	1,640,350	1,132,006
Real estate, Cash & Other	1,498,296	1,375,824
Total ¹	21,537,553	21,800,123

 $1_{\text{The total}}$ is calculated net of interest expenses of \in (310,636) thou (2016: \in (349,128) thou) as those expenses are not assigned to single asset categories. Therefore the values shown for each asset category do not add up to the total presented.

Our investment result slightly decreased in 2017, primarily driven by lower realized gains, predominantly on debt instruments. This was mainly attributable to our Life business in Germany, where the prior year had benefited from our sales of Italian government bonds as well as transactions related to duration management.

Our income from financial assets and liabilities carried at fair value through income (net) declined, much of which was attributable to negative foreign currency translation effects – mostly due to the appreciation of the Euro against the U.S. Dollar. Part of the decrease was offset by positive effects from our trading result.

Another negative effect came from a decline in our interest and similar income: The income from debt instruments – namely bonds – decreased, much of which was due to the interest rate development in combination with foreign currency translation effects. Positive developments at our available-for-sale-equity investments could not fully offset the decrease.

The negative development was only partly compensated by lower impairments, primarily on equities.

A.3.2 Gains and losses directly recognized in equity

The following table shows the composition of our other comprehensive income:

Table 10: Composition of the other comprehensive income

€ thou

	2017
Items that may be reclassified to profit or loss in future periods:	
Foreign currency translation adjustments	(2,034,851)
Available-for-sale investments	372,773
Cash flow hedges	(23,674)
Share of other comprehensive income of associates and joint ventures	(77,695)
Miscellaneous	18,732
Items that may never be reclassified to profit or loss:	
Changes in actuarial gains and losses on defined benefit plans	100,051
Total	(1,644,665)

Gains and losses recognized directly in equity are mostly related to foreign currency translation adjustments.

A.3.3 Information about investments in securitization

The asset category definitions used for financial reporting deviate slightly from those defined under Solvency II. The largest deviation, however, concerns the scope of our Group financial statements versus Solvency II. To provide comprehensive information about our investments in securitization we base the following analysis on the definitions and scope used in our financial reporting.

As of 31 December 2017, our exposure to asset-backed securities (ABS; incl. mortgage-backed securities (MBS)) totaled \in 21,715,294 thou, or 4% of our debt instruments portfolio. The largest share of our ABS portfolio consisted of MBS. Overall, 99% of the ABS portfolio received an investment grade rating, with 91% rated "AA" or better.

A.4 PERFORMANCE OF OTHER ACTIVITIES

A.4.1 Asset Management – material income and expenses incurred over the reporting period

A.4.1.1 OPERATING REVENUES

In our Asset Management business segment, operating revenues increased from \in 6,022,312 thou to \in 6,407,517 thou, or by 6.4% on a nominal basis.

We recorded lower performance fees, due to a decrease in PIMCO's fees, where carried interest declined due to the phasing out of one large private fund. AllianzGI's performance fees went up significantly, driven by positive developments in all business regions, especially in the United States.

Other net fee and commission income rose, driven by increased average third-party AuM, mostly at PIMCO. Third-party AuM-driven margins declined mainly at AllianzGI.

Other operating revenues increased largely due to positive foreign currency translation effects on financial assets and liabilities carried at fair value through profit and loss.

A.4.1.2 OPERATING PROFIT¹

Our operating profit increased by a strong 10.6%, from \notin 2,205,674 thou to \notin 2,439,673 thou. This was mainly due to strong growth in operating revenues, which was only partly offset by increased administrative expenses.

The increase in administrative expenses was mainly driven by higher personnel expenses at both PIMCO and AllianzGI. This development was mainly due to a rise in variable compensation going along with the overall positive business performance. To a lesser extent, an increase in non-personnel expenses contributed to the rise in administrative expenses.

Our cost-income ratio improved significantly, as revenue growth outpaced the increase in expenses.

A.4.2 Corporate and Other – operating result incurred over the reporting $period^1$

Our operating result improved in 2017 to a loss of \in 782,669 thou (2016: \in 867,588 thou), due to the positive developments in all our reportable segments.

A.4.3 Leasing arrangements

For information on existing leasing arrangements, please refer to the section "D.3.14 Leasing".

 $¹_{\rm In}$ light of the new operating profit definition, restructuring charges are reported outside of operating profit. Prior-year figures have been adjusted accordingly.

A.5 ANY OTHER INFORMATION

All material information regarding the business and performance has been addressed in the previous sections.

SYSTEM OF GOVERNANCE



B.1 GENERAL INFORMATION ON THE SYSTEM OF GOVERNANCE

B.1.1 Overview

B.1.1.1 ALLIANZ AS A EUROPEAN COMPANY (SE)

As a European Company, Allianz SE is subject to special European SE regulations and the German SE Implementation Act ("SE-Ausführungsgesetz") in addition to the German SE Employee Involvement Act ("SE-Beteiligungsgesetz"). However, the main features of a German stock corporation – in particular the two-tier board system (Board of Management and Supervisory Board) and the principle of equal employee representation on the Supervisory Board – have been maintained by Allianz SE.

B.1.1.2 BOARD OF MANAGEMENT OF ALLIANZ SE

COMPOSITIONS AND RESPONSIBILITIES

The Allianz SE Board of Management comprises nine members. It is responsible for setting business objectives and the strategic direction, for coordinating and supervising the operating entities, and for implementing and overseeing an efficient risk management system. The Board of Management also prepares the annual financial statements of Allianz SE, the Allianz Group's consolidated financial statements, the market value balance sheet, and the interim report.

The members of the Board of Management are jointly responsible for management and for complying with legal requirements. Notwithstanding this overall responsibility, the individual members head the departments they have been assigned independently. There are divisional responsibilities for business segments as well as functional responsibilities. The latter include the functions Finance, Risk Management and Controlling, Investments, Operations – including IT –, Human Resources, Legal, Compliance, Internal Audit, and Mergers & Acquisitions. Business division responsibilities focus on geographical regions or Global Lines, such as Asset Management. Rules of procedure specify in more detail the structure and departmental responsibilities of the Board of Management.

DECISIONS OF THE BOARD OF MANAGEMENT

Board of Management meetings are led by the Chairman. Each member of the Board may request a meeting, providing notification of the proposed subject. The Board takes decisions by a simple majority of participating members. In the event of a tie, the Chairman casts the deciding vote. The Chairman can also veto decisions, but he cannot impose any decisions against the majority vote.

Important decisions of the Board of Management require approval by the Supervisory Board. These requirements are stipulated by law, by the Statutes, or in individual cases by decisions of the Annual General Meeting (AGM). Supervisory Board approval is required, for example, for certain capital transactions, intercompany agreements, and the launch of new business segments or the closure of existing ones. Approval is also required for acquisitions of companies and holdings in companies, as well as for divestments of Group companies that exceed certain threshold levels. The Agreement concerning the Participation of Employees in Allianz SE, in the version dated 3 July 2014 (hereinafter "SE Agreement"), requires the approval of the Supervisory Board for the appointment of the member of the Board of Management responsible for employment and social welfare.

BOARD OF MANAGEMENT AND GROUP COMMITTEES

In the financial year 2017, the following Board of Management committees were in place:

Table 11: Board committees

Board committees GROUP FINANCE AND RISK COMMITTEE Dr. Dieter Wemmer (Chairman), Sergio Balbinot, Dr. Günther Thallinger, Dr. Axel Theis.

STANDING GUESTS:

Head of Group Risk, Head of Group Treasury & Corporate Finance, Head of Group Planning & Controlling, Head of Group Actuarial, Head of CEO Office.

GROUP IT COMMITTEE

Dr. Christof Mascher (Chairman), Jacqueline Hunt, Dr. Axel Theis, Dr. Dieter Wemmer, Dr. Werner Zedelius.

STANDING GUESTS

Group Chief Information Officer, Head of Group Operations.

GROUP MERGERS

Dr. Helga Jung (Chairwoman), Oliver Bäte, Dr. Dieter Wemmer.

STANDING GUESTS

Head of Group Mergers & Acquisitions, Head of Group Treasury & Corporate Finance, Head of Group Planning & Controlling, Head of Group Strategy & Portfolio Management.

As of 31 December 2017

In addition to Board committees, there are also Group committees. They are responsible for preparing decisions for the Board of Management of Allianz SE, submitting proposals for resolutions, and ensuring a smooth flow of information within the Group.

Responsibilities

Preparation of the capital and liquidity planning for the Group and Allianz SE, implementing and overseeing the principles of group-wide capital and liquidity planning, as well as investment strategy and preparing risk strategy. This includes, in particular, significant individual investments and guidelines for currency management, Group financing and internal Group capital management, as well as establishing and overseeing a group-wide risk management and monitoring system including dynamic stress tests.

Developing, proposing, implementing and monitoring a group-wide IT strategy, approving relevant IT investments.

Managing and overseeing Group M&A transactions, including approval of individual transactions within certain thresholds.

In the financial year 2017, the following Group committees were in place:

Table 12: Group committees

Group committees	Responsibilities
GROUP COMPENSATION COMMITTEE Board members of Allianz SE and executives below Allianz SE Board level	Designing, monitoring, and improving group-wide compensation systems in line with regulatory requirements and submitting an annual report on the results of its monitoring, along with proposals for improvement.
GROUP INVESTMENT COMMITTEE Members of the Board of Management and executives below Allianz SE Board level	Implementing the Group investment strategy, including monitoring group-wide investment activities as well as approving investment- related frameworks and guidelines and individual investments within certain thresholds.

B.1.1.3 SUPERVISORY BOARD OF ALLIANZ SE

COMPOSITION

The German Co-Determination Act ("Mitbestimmungsgesetz") does not apply to Allianz SE because it has the legal form of a European Company (SE). Instead, the size and composition of the Supervisory Board is determined by general European SE regulations. These regulations are implemented in the Statutes and by the SE Agreement.

The Supervisory Board comprises twelve members, including six shareholder representatives appointed by the AGM. The six employee representatives are appointed by the SE works council. The specific procedure for their appointment is laid down in the SE Agreement. This agreement stipulates that the six employee representatives must be allocated in proportion to the number of Allianz employees in the different countries. The Supervisory Board currently in office comprises four employee representatives from Germany and one each from France and the United Kingdom. According to § 17 (2) of the German SE Implementation Act ("SE-Ausführungsgesetz"), the Supervisory Board of Allianz SE shall be composed of at least 30% women and at least 30% men.

FUNCTION OF THE SUPERVISORY BOARD

The Supervisory Board oversees and advises the Board of Management on managing the business. It is also responsible for appointing the members of the Board of Management, determining their overall remuneration, and reviewing Allianz SE's and the Allianz Group's annual financial statements.

In the financial year 2017, the Supervisory Board held seven meetings and a conference call. The regular meetings took place in February, March, May, August, October, and December. In addition, a constituent meeting took place after the election of the new Supervisory Board by the Annual General Meeting (AGM) 2017.

In all of the Supervisory Board's 2017 meetings, the Board of Management reported on Group revenues and results as well as developments in individual business segments. The Board of Management informed us on the course of business as well as on the development of the Allianz SE and Allianz Group, including deviations in actual business developments from the planning. The Board of Management reported to the Supervisory Board on a regular basis and in a timely and comprehensive manner, both verbally and in writing.

Key reporting issues were strategic topics, such as the implementation of the Renewal Agenda and the portfolio strategy, the risk strategy and capital management, as well as the strategy in the Asset Management business segment and the global health insurance. In addition, the Supervisory Board was extensively involved in the Board of Management's planning for both the financial year 2018 and the three-year period from 2018 to 2020. Cyber risk security was discussed regularly. A Technology Committee was established to carry out in-depth reviews of IT issues, the digitalization of the business model, and new technologies. In addition, the Supervisory Board dealt with the implementation of the new recommendations of the German Corporate Governance Code (Code), the legislation regarding the implementation of the EU guideline on corporate social responsibility (CSR), as well as the supervisory authority's (BaFin's) new requirements for self-assessments by the Supervisory Board. In November 2017, a conference call was held regarding the Board of Management's considerations for a potential further share buy-back program.

The Board of Management's verbal reports at the meetings were accompanied by written documents, which were sent to each member of the Supervisory Board in time for the relevant meeting. The Board of Management also informed us in writing of important events that occurred between meetings. The chairmen of the Supervisory and Management Boards also had regular discussions about major developments and decisions. The Chairman of the Supervisory Board also had individual discussions with each member of the Board of Management about their respective half-year as well as full-year performance.

The Supervisory Board takes all decisions based on a simple majority. The special requirements for appointing members to the Board of Management, as stipulated in the German Co-Determination Act, and the requirement to have a Conciliation Committee do not apply to an SE. In the event of a tie, the casting vote lies with the Chairman of the Supervisory Board, who at Allianz SE must be a shareholder representative. If the Chairman is not present in the event of a tie, the casting vote lies with the vice chairperson from the shareholder side. A second vice chairperson is elected on the proposal of the employee representatives.

COMMITTEES

Part of the Supervisory Board's work is carried out by its committees. The Supervisory Board receives regular reports on the activities of its committees. The composition of committees and the tasks assigned to them are regulated by the Supervisory Board's Rules of Procedure.

Table 13: Supervisory Board committees

Supervisory Board committees

STANDING COMMITTEE

- 5 members
- Chairman: Chairman of the Supervisory Board (Michael Diekmann)
- Two further shareholder representatives
- (Herbert Hainer, Jim Hagemann Snabe)
- Two employee representatives (Gabriele Burkhardt-Berg, Jürgen Lawrenz)
- _ and a berg, surger Luwrenz)

AUDIT COMMITTEE 5 members

- J mempers
- Chairman: appointed by the Supervisory Board (Dr. Friedrich Eichiner)
- Three shareholder
- representatives (in addition to Dr. Friedrich Eichiner: Sophie Boissard, Michael
- Diekmann)
- Two employee representatives (Jean-Jacques Cette, Martina Grundler)

RISK COMMITTEE

- 5 members
- Chairman: appointed by the Supervisory Board (Michael Diekmann)
- Three shareholder representatives (in addition to Michael Diekmann: Christine Bosse, Dr. Friedrich Eichiner)
- Two employee representatives (Godfrey Hayward, Jürgen Lawrenz)

PERSONNEL COMMITTEE

- 3 members – Chairman: Chairman
- of the Supervisory Board (Michael Diekmann) – One further shareholder representative
- (Herbert Hainer) – One employee representative (Rolf Zimmermann)

NOMINATION COMMITTEE

- 3 members
- Chairman: Chairman of the Supervisory Board (Michael Diekmann)
- Two further shareholder representatives
- (Christine Bosse, Jim Hagemann Snabe)

TECHNOLOGY COMMITTEE

- 5 members
- Chairman: appointed by the Supervisory Board (Jim Hagemann Snabe)
 Three shareholder representatives
- (in addition to Jim Hagemann Snabe: Michael Diekmann, Dr. Friedrich Eichiner)
- Two employee representatives (Gabriele Burkhardt-Berg, Rolf Zimmermann)
- As of 31 December 2017

Responsibilities

- Approval of certain transactions which require the approval of the Supervisory Board, e.g. capital measures, acquisitions, and disposals of participations
- Preparation of the Declaration of Conformity pursuant to § 161 "Aktiengesetz" (German Stock Corporation Act) and checks on
- corporate governance - Preparation of the efficiency review of the
- Supervisory Board - Initial review of the annual Allianz SE and
- consolidated financial statements, management reports (incl. Risk Report) and the dividend proposal, review of half-yearly reports or, where applicable, quarterly financial reports or statements
- Monitoring of the financial reporting process, the effectiveness of the internal control and audit system and legal and compliance issues
- Monitoring of the audit procedures, including the independence of the auditor and the
- the independence of the auditor and the services additionally rendered, awarding of the audit contract and determining the focal points of the audit
- Monitoring of the general risk situation and special risk developments in the Allianz Group
 Monitoring of the effectiveness of the risk
- management system – Initial review of the Risk Report and other risk-related statements in the annual financial statements and management reports of Allianz SE and the Allianz Group, informing
- the Audit Committee of the results of such reviews
 - Preparation of the appointment of Board of
- Preparation of the appointment of Board of Management members
 Preparation of plenary session resolutions on
- the compensation of Board of Management compensation of Board of Management members
- Conclusion, amendment, and termination of service contracts of Board of Management members unless reserved for the plenary session
- Long-term succession planning for the Board of Management
- Approval of the assumption of other mandates by Board of Management members
- Setting of concrete objectives for the composition of the Supervisory Board
 Establishment of selection criteria for shareholder representatives on the Supervisory Board in compliance with the Code's recommendations on the composition of the Supervisory Board
- Selection of suitable candidates for election to the Supervisory Board as shareholder representatives
- Regular exchange regarding technological developments
- In-depth monitoring of the Board of Management's technology and innovation strategy
- Support of the Supervisory Board in monitoring the implementation of the Board of Management's technology and innovation strategy.
- _____

B.1.1.4 ANNUAL GENERAL MEETING

Shareholders exercise their rights at the Annual General Meeting. When adopting resolutions, each share carries one vote. Shareholders can follow the AGM's proceedings on the internet and be represented by proxies. These proxies exercise voting rights exclusively on the basis of instructions given by the shareholder. Shareholders can also cast their votes via the internet in the form of online voting. Allianz SE regularly promotes the use of internet services. The AGM elects the shareholder representatives of the Supervisory Board and approves the actions taken by the Board of Management and the Supervisory Board. It decides on the use of profits, capital transactions, the approval of intercompany agreements, the remuneration of the Supervisory Board, and changes to the company's Statutes. In accordance with European regulations and the Statutes, changes to the Statutes require a two-thirds majority of votes cast in case less than half of the share capital is represented in the AGM. Each year, an ordinary AGM takes place at which the Board of Management and Supervisory Board give an account of the preceding financial year. For special decisions, the German Stock Corporation Act provides for the convening of an extraordinary AGM.

B.1.1.5 DECLARATION OF CONFORMITY WITH THE GERMAN CORPORATE GOVERNANCE CODE

On 14 December 2017, the Board of Management and the Supervisory Board issued the following Declaration of Conformity of Allianz SE with the German Corporate Governance Code (hereinafter the "Code"):

Declaration of Conformity in accordance with § 161 of the German Stock Corporation Act

"Declaration of Conformity by the Management Board and the Supervisory Board of Allianz SE with the recommendations of the German Corporate Governance Code Commission in accordance with § 161 of the German Stock Corporation Act (AktG)

- Allianz SE currently complies with all recommendations of the German Corporate Governance Code (Code) in the version of February 7, 2017 and will comply with them in the future.
- Since the last Declaration of Conformity as of December 15, 2016, Allianz SE has complied with all recommendations of the German Corporate Governance Code in the version of May 5, 2015

Munich, December 14, 2017 Allianz SE

For the Board of Management: Signed Oliver Bäte Signed Dr. Helga Jung

For the Supervisory Board: Signed Michael Diekmann"

In addition, Allianz SE follows all the suggestions of the Code in its 7 February 2017 version.

B.1.2 Internal control framework

B.1.2.1 OVERVIEW

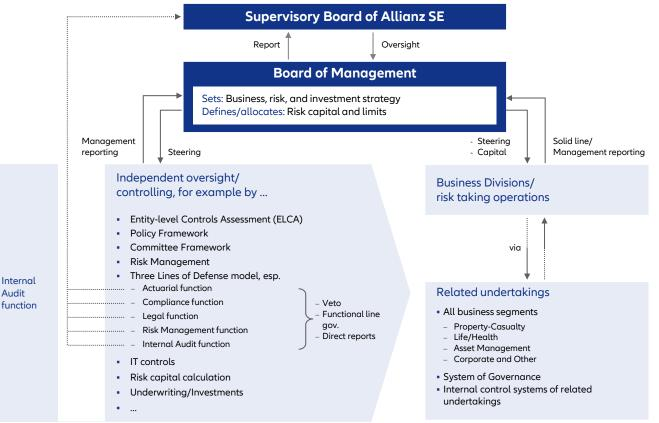
Based on proportionality and materiality, the Allianz Group's internal control system (ICS) comprises a series of entity- and process-level controls as well as further control elements. Notwithstanding the oversight exercised by the Supervisory Board of Allianz SE, controls carried out within the Allianz Group concern control areas, activities, and reporting, taking into account independence requirements. These controls are embedded in the operational and organizational set-up, exercised throughout the Group, and subject to constant reviews (e.g. as part of the regular review of our System of Governance).

The following principles may serve as examples:

- Safeguarding and segregation of duties to avoid potential conflicts of interests (e.g., distinguishing the payment and settlement from the booking of trade takings, separation of limit-setting from the authorization of transactions, and the exercise of controls from control testing).
- Material decisions are taken by at least two representatives of the Group company in question, even if under local law such company could be represented by one person only (four-eyes principle).
- To facilitate group-wide communication, our company language is English. All significant cross-border communication in writing within the Group is, therefore, in English. Exceptions are possible if deemed appropriate by the parties involved in the respective matter.
- For our financial reporting process, the Allianz Group uses the internationally recognized control framework based on criteria laid down by the Committee of Sponsoring Organizations of the Treadway Commission (COSO) as well as parts of the Control Objectives for Information and related Technology (COBIT) model.
- Our "Three Lines of Defense" model (see section "B.1.2.2. "Three lines of defense" model").
- To ensure operational effectiveness, we have implemented both entity-level and process-level controls.
- We develop and regularly update a pre-emptive recovery plan (§ 26 (1) VAG) as well as a contingency plan to deal with any emergency for recovery situations the Group may face.

The following chart illustrates, in a simplified form, our control framework:

Figure 1: Internal control framework



In addition to the general elements that form part of each of the control activities listed above, as well as our risk management framework, we also use specific controls, in particular entity-level controls, for financial reporting, IT, calculation of the Solvency Capital Requirement, underwriting (including products and distribution), and investments. This system of controls is supplemented by management reports.

Furthermore, Solvency II regulation requires to implement internal control functions (so-called key functions), which are:

- Actuarial,
- Compliance,
- Risk Management and
- Internal Audit.

Besides the above key functions, Allianz has designated two other functions as key functions, beyond the minimum requirements of Solvency II:

- Legal and
- Accounting and Reporting.

B.1.2.2 "THREE LINES OF DEFENSE" MODEL

As a core conceptual element of the internal control framework, Allianz Group has a Three Lines of Defense model in place, allowing for different and clearly distinguished levels of control with graduated control responsibilities.

The **first line of defense** comprises the management of day-to-day activities, of risks, and of risk controls. Key activities focus on the operational assessment of risks and returns by taking or by directly influencing the origination, pricing, and acceptance of risks, as well as implementing control standards to support the optimization of risks and returns.

The **second line of defense** involves the independent overseeing and challenging of the day-to-day risk-taking actions and controls performed by the first line. Key activities include defining overarching control frameworks, performing control activities, and advising on risk mitigation strategies and control activities. In order to enable the second line of defense to execute its role, the key functions in charge are assigned certain competencies, such as independence vis-a-vis first-line responsibilities, a direct reporting line to the relevant Board of Management member, and the right to veto business decisions for important reasons. Independent oversight of any of the first-line-ofdefense functions is exercised by the following second-line functions:

- Compliance (Group Compliance),
- Legal (Group Legal),
- Risk management (Group Risk), and
- Actuarial (Group Actuarial).

The **third line of defense** provides independent assurance across the first and second lines. Its activities include, in particular, providing an independent assessment of the effectiveness and efficiency of the Internal Control System and issuing a report on the results of such assessment to the Board of Management member in charge. The third-line-of-defense function is executed by Internal Audit.

The distinction between the different lines of defense is principlebased and determined by control activities. Any function has independent control responsibilities. The intensity of their controls depends on their role within the Three Lines of Defense model. While second and third-line-of-defense functions have explicit competencies to execute their general oversight activities, each first-line-ofdefense function performs general control activities in their areas of responsibility along the principles above (see section "B.1.2.1 Overview"). For instance the Accounting and Reporting function is an additional, voluntary key function within the Three Lines of Defense model by Allianz, but it is not a second-line-of-defense function.

RELATIONSHIP BETWEEN CONTROL FUNCTIONS WITHIN THE THREE LINES OF DEFENSE MODEL

To ensure the effectiveness of our internal control system, all function holders are obliged to cooperate and exchange necessary information and advice. Given that control activities may be exercised by staff in different organizational units, appropriate mechanisms are in place between the control functions to allow fully informed and educated decision-making. For example, the key functions work together in the Group Governance and Control Committee. This body serves the structured exchange of governance and control issues. It consists of representatives of the key functions and other functions with temporary participation of members of the Allianz SE Board of Management.

AUTHORITIES OF THE CONTROL FUNCTIONS

Within the Allianz System of Governance, the second and third-lineof-defense control functions are independent of the first line of defense in their daily operations. They can also veto decisions made by first-line-of-defense functions, if there is good cause. Respective escalations may be directed to a related committee, a member of the Board of Management, or the entire Board of Management. Second and third-line-of-defense functions directly report to a member of the Board of Management. In addition, they may report specific issues on their own initiative to either a committee or the entire Board of Management (e.g. annual functional reports from the Internal Audit, Risk Management, Compliance, Actuarial functions or ad-hoc). The heads of these second and third-line-of-defense functions as well as the head of Accounting and Reporting (so-called key function holders) correspondingly, are subject to instructions of the Board of Management only. To further enhance the operational independence of the second and third-line-of-defense functions, there are additional functional reporting lines in which the respective functions at the related undertakings report directly to the related functions at Group level. Local control functions may escalate an issue to the Group's control function, which, in turn, may escalate it to Allianz SE's Board of Management. Also, staffing decisions at local control functions must be made in consultation with the respective group-level function. This applies in particular for the replacement of local heads of a key function: Decisions like these require the approval of the head of the respective group-level function.

The second-line-of-defense functions are routinely involved in the decision-making process regarding material decisions, in that they provide advice to the Board of Management. For Allianz SE, the heads of the group-level Risk and Actuarial functions are standing guests of the Group Finance and Risk Committee. As such, they advise the Board of Management on questions such as capital and liquidity management, risk appetite, and risk limits. They also support the Group Underwriting Committee by bringing in their expert opinion on whether the underwriting policy is in line with the company's risk appetite. Likewise, Group Risk is also a standing guest in the Group Investment Committee, where it advises whether the intended strategic asset allocation and/or individual investments are in line with the risk appetite. Finally, Group Legal also contributes to the Group Compensation Committee, ensuring that remuneration policies and practices are in line with legal requirements. All key functions are members of the Group Governance and Control Committee, where they consult on and coordinate governance and control-related topics in a structured and collaborative approach.

In addition to this committee work, and in line with the business judgment rule, material decisions by the Board of Management or one of its committees are prepared by collecting opinions from the various stakeholders and experts, including the second-line-ofdefense functions. In this process, the latter express their opinion and, if these were not heard, would escalate the issue to a member of or the entire Board of Management.

Material issues would thus be reported by the holders of the key functions to a member of or the entire Board of Management, or to the respective group-level function, or even to the Chairperson of the Supervisory Board, as the case may be particularly for Internal Audit as a third-line-of-defense function. Likewise, the group-level control functions are in regular exchange with the local functions, and also regularly address the question of resources. The key function holders at the Group level believe that the Group is dedicating adequate resources to the control functions.

RELATIONSHIP BETWEEN SECOND LINE FUNCTIONS AND INTERNAL AUDIT FUNCTION

The Actuarial, Legal, Compliance, and Risk Management functions are separated from the Internal Audit function. There are no instruction rights or reporting obligations between any of these functions. The Actuarial, Legal, Compliance, and Risk Management functions are included in the audit program and methodology applied by the Internal Audit function, in that it performs a periodic assessment of the adequacy and effectiveness of these functions.

The head of Internal Audit keeps the heads of the key functions – Actuarial, Legal, Compliance, and Risk Management – informed of any audit findings in their respective areas of responsibility. For a more detailed description of the Internal Audit function, please refer to the section "Group Audit function".

JOINT RESPONSIBILITIES OF KEY FUNCTIONS

The Risk Management, Actuarial, Legal, Compliance, Accounting and Reporting, and Internal Audit functions jointly verify at least once per year that clear and consistent responsibilities and processes regarding our control framework are in place and duly observed. These functions cooperate closely, monitor one another, and are familiar with the specific tasks and competencies of each sister function. The Internal Audit function's responsibility to independently assess the effectiveness and efficiency of the Group's internal control system remains unaffected by this.

GROUP COMPLIANCE FUNCTION

For Compliance, a high level of integration and embedding in the Internal Control System (ICS) and the three lines of defense is key to an effective control environment and a healthy integrity culture.

For the Allianz Group, this is done via a compliance organization that reflects the organizational structure of the Group, including local, divisional, and regional Compliance functions. These interact across all levels and other key functions based on documented principles, and escalate material cases based on severity level. Regulatory changes of Group impact are identified and addressed. Ensuring local coverage of the related undertakings, a global compliance network deals with the activities mentioned below, side by side with the other key functions. A high level of standardization is guaranteed by managing regulatory change projects across related undertakings, applying e.g. the ELCA (Entity-level Controls Assessment) approach on key compliance topics such as Code of Conduct, by using a risk and maturity methodology for the assessment of compliance risk, and by using the same IT platforms for reporting and other activities.

With regard to communication and exchange of know-how, there are frequent touch points like conferences or training events where speakers of the other functions are invited and joint workshops are conducted. The Internal Audit function frequently assesses Compliance topics and controls to independently verify that the compliance framework is applied effectively. This is an important source for the continuous improvement of the compliance framework.

The main objectives and activities of the Compliance function are:

- Support and monitor compliance with applicable law, regulations, and administrative provisions to protect the Allianz Group against compliance risks. This includes the identification, assessment and mitigation of these risks.
- Advise senior management and supervisory bodies on questions of compliance with the laws, regulations, and administrative provisions adopted pursuant to Article 46 of the Solvency II Directive, and assess the possible impact of any of these changes of the legal environment on the Allianz Group's operations.

GROUP LEGAL FUNCTION

The Legal function (Group Legal) has the general task of working towards compliance with all areas of applicable laws, rules, and regulations and to advise the Board of Management and the Supervisory Board on all legal aspects. That also includes the interpretation of statutory law and the monitoring of all relevant legal changes. In addition, Group Legal also performs compliance-related tasks, of course. Specifically, these include:

- ensuring antitrust compliance,
- overseeing the Group's governance and its corporate rules and committee framework, and
- interpreting and applying supervisory law.

Both the Legal function and the Compliance function cooperate closely in executing their tasks, in interpreting and ensuring adherence to the relevant Solvency II regulations, and in preparing and delivering the respective reports to senior management.

The Legal function also provides support for the Risk Management function's regular risk assessment activities (e.g. Top Risk Assessment).

GROUP RISK MANAGEMENT FUNCTION

Group Risk is managed by the Group Chief Risk Officer and supports the Board of Management of Allianz SE, including its committees, through the analysis and communication of risk management related information and in implementing committee decisions.

Group Risk supports the Allianz SE Board of Management develop the risk management framework, which covers risk governance, risk strategy and appetite and risk monitoring and reporting. Group Risk is operationally responsible for assessing risks and monitoring limits and accumulations of specific risks across business lines, including natural and man-made disasters and exposures to financial markets and counterparties. Group Risk strengthens and maintains the Group's risk network through regular and close interaction with the management of related undertakings and other key stakeholders such as the local finance, risk, actuarial and investment departments. A strong group-wide risk network allows the Allianz Group to identify risks at early stages and bring them to management's attention.

GROUP AUDIT FUNCTION

Under our Three Lines of Defense model, the Internal Audit function acts as a third and last line of defense. It is an independent, objective assurance and consulting activity designed to add value and improve the organization's operations. It helps the organization to accomplish its objectives by using a systematic disciplined approach to evaluate and improve the effectiveness of risk management, control, and governance processes.

The Internal Audit function's activities start with the definition of the audit universe, i.e. the areas and topics which need to be audited to ensure adequate coverage of all relevant activities, procedures, and processes in all areas. The frequency and sequence of the audits in the course of the five-year audit cycle is then determined using a risk-based approach, in which we assign risk ratings to all areas and topics. The resulting annual audit plan is approved by the chairperson of the Board of Management and the Audit Committee, as applicable. The execution of an audit is concluded by an audit report, which is generally shared with the auditee as well as with the chairperson of the Board of Management and the Board of Management member responsible. Finally, the Internal Audit function monitors the implementation of the auditee's plans to remediate deficiencies.

In terms of organizational structure, Group Audit is the Internal Audit function for Allianz SE and also coordinates and steers all Internal Audit units within the Allianz Group. This includes, but is not limited to:

- establishing new Internal Audit units within the Group,
- setting standards and exercising quality control, and
- designing audit strategies and related audit programs.

Quality control includes, above all, a quality assurance and improvement program comprising both internal and external assessments. The local Chief Audit Executives are required to present the results of these assessments to their respective chairpersons of the Board of Management and Audit Committees (where existing).

Local Chief Audit Executives are obliged to immediately inform Group Audit of any significant risk or finding in their area of responsibility, if, based upon their professional judgment, they decide that there may be a need for such information and/or action on the part of Group Audit.

Local Internal Audit units report to Group Audit on audit issues, compliance with the Group Audit Policy, adherence to their management-approved audit plans, and disagreements with local management on important measures. Through these processes, a high consistency and quality of the Internal Audit units throughout the Group is ensured.

For further details on the organizational independence of the Internal Audit function, please refer to the section "B.5 Internal Audit function".

GROUP ACTUARIAL FUNCTION

The Actuarial function and its setup are governed by the Allianz Group Actuarial Policy. This corporate rule sets the framework for the Actuarial function at the Allianz Group in general and facilitates the implementation of regulatory requirements with respect to the Actuarial function. As such, it incorporates best-practice actuarial standards across the Group and establishes core principles regarding key responsibilities, the organizational framework, and the reporting and monitoring duties of the regulatory Actuarial function in the Solvency II context.

The Group Actuarial function has a direct reporting line to the Board of Management and provides an Actuarial function report on an annual basis, which comprises statements on a proper governance framework as well as on the essence and results of its key tasks. This includes coordinating and validating the calculation of technical provisions for the Solvency II market value balance sheet and the IFRS balance sheet, and to provide assessment and recommendation on the underwriting and reinsurance strategy.

The Actuarial function's opinion and the results of its work are considered in strategic decisions, taking into account the level of the company's risk appetite. In this way, actuarial work contributes to the organization's forward-looking steering mechanism.

The results of actuarial work are communicated to all relevant stakeholders including the Board of Management and embedded in day-to-day decision-making processes. Actuarial work is governed by a robust control framework which detects and prevents material errors and ensures that potential conflicts of interest are identified and avoided. In addition, the Group Actuarial function ensures the appropriateness and consistency of models, methodologies, assumptions, change policies, and validations regarding the calculation of the technical provisions. Furthermore, the Group Actuarial function contributes to the effective implementation of the risk management system through its holder's participation in the Group Finance and Risk Committee, which oversees the Allianz Group's risk management framework and risk appetite.

The local Actuarial functions are assessed regularly by the Group Actuarial function and results are communicated to the Board of Management and the respective local equivalent. This way, ongoing monitoring is ensured regarding the duties of the Actuarial function within the Allianz Group (including the preparation of its annual report), as well as supporting the continuous advancement of the Actuarial function and the strengthening of its enduring contribution to business decisions.

GROUP ACCOUNTING AND REPORTING FUNCTION

While the Accounting and Reporting function is a key function as defined by the Allianz Group's Fit and Proper Policy, it does not constitute a "second line of defense" function at Allianz. Its activities are governed by the Group Accounting and Reporting Policy (GARP): This policy provides basic guidelines to ensure the Allianz Group provides reliable and high-quality financial information; also, it facilitates the implementation of regulatory and accounting requirements, the aim being to minimize accounting and reporting risks and protect the Group's financial stability and reputation. The main processes and activities of the Accounting and Reporting function are:

- Establishment of accounting and reporting principles and procedures (e.g. establishment of internal rules for accounting and reporting, training and communication, interpretation of accounting and reporting topics, supporting activities around the external audit).
- Closing activities (e.g. coordination of closing activities, data collection, consolidation and qualitative review of accounting treatment).
- External reporting (e.g. Solvency II quantitative and qualitative reporting, regulatory reporting other than Solvency II, IFRS reporting).

Organizationally, the Group Accounting and Reporting function is assigned to Group Accounting & Reporting. The Head of Group Accounting & Reporting (Group Chief Accountant) is the key function holder for the Group Accounting and Reporting function as well as for Allianz SE Solo and has to fulfil the respective fit and proper requirements. The Group Chief Accountant reports directly to the member of the Allianz SE Board of Management responsible for "Finance, Controlling, Risk". The Group Accounting and Reporting function is responsible for carrying out Accounting and Reporting tasks on Group level and monitoring the adherence to accounting and reporting related internal rules. Monitoring activities include onsite business reviews at related undertaking level which are conducted by Group Accounting & Reporting with or without the involvement of the local finance function or external support.

Each holder of a local Accounting and Reporting function must have a direct reporting line to the Board of Management of the related undertaking. A functional reporting line exists up to the regional or global line Accounting and Reporting function, and ultimately up to the Group Chief Financial Officer.

Group Accounting & Reporting relies on and cooperates with other functions that provide deliveries for external reporting products, i.e. interim and annual IFRS reports as well as qualitative and quantitative regulatory reports. Such deliveries are part of the responsibility of the respective function. To assure highest quality standards and consistency in external reporting, these functions are required to also follow the principles outlined in the GARP.

B.1.3 Policy framework

The steering and control of the Group is further supported by a set of internal corporate rules. At Group level, Allianz SE has defined a policy framework outlining the relevant criteria for creating and updating internal corporate rules, and also including the underlying rule-setting process. This framework comprises four levels (from top to bottom) of corporate rules:

- Allianz Code of Conduct,
- Allianz policies,
- Allianz standards, and
- Allianz functional rules.

The responsibility for the policy framework lies with the Legal function at Group Legal. In 2017, Allianz conducted, as in previous years, an annual review process for all policies required under Solvency II. Revised versions of the Group policies were approved by the Allianz SE Board of Management in June 2017. These policies form the policies required by regulatory provisions for both the Allianz Group and Allianz SE. The following table summarizes the respective policies in force:

Policy	Core features	Responsible function/Group center
Group Governance and Control Policy	Umbrella document to describe the Group's System of Governance and the fundamentals for the risk management and internal control system	Group Legal
Group Audit Policy	Definition of key rules and principles for the internal audit function including professional minimum standards	Group Audit
Group Risk Policy	Central document that outlines the conceptual and procedural basis for the risk management function Description of the risk governance and the risk-related policy framework	Group Risk
Group Compliance Policy	Core policy for the Group's Compliance function Policy contains the key rules, principles, tasks and the relevant Compliance risk areas as well as specific requirements and compliance-related processes including its governance framework	Group Compliance
Group Actuarial Policy	Outlines basics for the actuarial function (e.g. actuarial work, regulatory tasks, governance structure, fit and proper requirements)	Group Actuarial
Group Fit and Proper Policy	Policy to define the general Group fit and proper requirements for the key function members G Determination of the Group's key functions	
Group Outsourcing Policy	cing Policy Definition of "Outsourcing" of functions and services Regulation of related requirements regarding the procedural and conceptual parameters of outsourcing along the outsourcing process, including control activities	
Group Capital Management Policy Establishes core principles and processes for the capitalization of the Allianz Group (and Allianz SE), including its subsidiaries Defines key rules for planning and managing capital and capitalization levels (targets) on Group and OE level, based on regulatory requirements		Group Treasury & Corporate Finance
Group Accounting and Reporting Policy	Outlines requirements regarding external reporting (IFRS, regulatory, esp. Solvency II) Forms part of controls around financial reporting, particular as regards the related Statement of Accountability	Group Accounting & Reporting
Group Remuneration Policy	Establishes general remuneration principles as well as general and specific compensation principles Defines processes for the performance management, the remuneration system and plan review, and roles and responsibilities	Group Human Resources

Table 14: Allianz Group policies

The corporate rules form an essential element for the steering of the Group. In applying the Group policies within the Group, the principles of proportionality and materiality are taken into account. Individual cases are decided on the basis of a proper weighing and assessment.

Based on these principles, all corporate rules generally apply to all of the related undertakings of Allianz SE. That said, exceptions and reliefs may apply depending on the nature, size, and complexity of the undertaking, taking into account the principle of proportionality (i.e. based on the relevance and risk materiality of the concrete entity in question). In particular non-operating undertakings, such as non-strategic and non-operational holding companies, are exempted from most of the corporate rules.

To implement the Group's corporate rules at the local level, related undertakings need to either establish their own corporate rules in line with the Group's (this applies to (re)insurers from the European Economic Area) or directly apply the Group's rules. Consistent implementation of and adherence to the Group's corporate rules (in particular those governing the internal control system) is ensured through several processes. On principle, each of the Group's key functions regularly assesses the related undertakings' adherence to corporate rules. After the coming into force of Solvency II, each related undertaking in scope had to confirm its local implementation to Allianz SE's Board Management by providing a statement of accountability.

B.1.4 Material changes to the System of Governance

In 2017, there have been no material changes to the Allianz Group's governance system.

B.1.5 Remuneration policy and practices

B.1.5.1 REMUNERATION PRINCIPLES

Remuneration structures and incentives are designed to encourage sustainable value-creating activities for Allianz. We therefore use different remuneration structures and strategies across the Group, which take into account the specific roles of executives, relevant business activities, and local remuneration and regulatory environments. Further key objectives of our executive remuneration strategy are to:

- align pay with both the individual's performance and his/her achievement of financial and strategic goals, and to do so in a way consistent with shareholder interests,
- vary the mix and weight of fixed versus variable remuneration and short-term versus long-term incentives to reflect executives' influence on the results of the Group, business division, or related undertaking, and
- provide compensation that is both competitive and in line with legal requirements as well as prevailing market conditions. The base salary recognizes the scope and responsibilities of a position, while the variable compensation enforces the Allianz Group's culture of meritocracy.

B.1.5.2 SYSTEM OF GOVERNANCE

Allianz operates an effective system of compensation committees across its major global companies and global lines of business. They periodically review and decide on remuneration guidelines and practices below the Board of Management. Based on the specific nature, scale and scope of each business, the appropriate level of compensation committee oversight has been determined by the respective Board of Management.

The Group Compensation Committee (GCC) oversees the design, governance, and operation of the group-wide compensation systems and plans as well as their further development. The GCC monitors compliance of the Allianz Group's compensation system with relevant regulatory law. It also ensures that the compensation of Allianz global and senior executives¹ is adequate, and monitors the implementation of its own decisions. The committee has direct responsibility for the Allianz global executives and risk takers compensation packages.

Membership in the GCC requires approval by the Allianz SE Board of Management and reflects the nature of the principal Allianz businesses and the breadth and depth of expertise required for Group oversight to comply with the relevant remuneration regulation. Cross-representation on different committees (i.e. compensation, risk, finance, and capital committees) supports effective information flows.

The responsibilities of compensation committees below the GCC level are similar, also covering compensation systems and oversight of their respective/relevant executives. Local compensation committees typically comprise regional CEOs, business division Heads, Chief Financial Officers or Chief Operating Officers, a representative of the Legal and/or Compliance function, and the head of Human Resources.

B.1.5.3 REMUNERATION OF THE ALLIANZ SE BOARD OF MANAGEMENT

The remuneration of the Board of Management is decided upon by the entire Supervisory Board, based on proposals prepared by the Personnel Committee. If required, outside advice is sought from independent external consultants. The Personnel Committee and the Supervisory Board consult with the Chairman of the Board of Management, as appropriate, in assessing the performance and remuneration of Board of Management members. However, the Chairman of the Board of Management is not present when his own remuneration is discussed.

REMUNERATION COMPONENTS – GENERAL PRINCIPLES

Across the Group, a key basis for executive compensation is the compensation model used by the Allianz insurance businesses. It provides for a balance of fixed and variable remuneration components, with a stronger focus on longer-term results when determining the actual total remuneration. In keeping with applicable regulations, the remuneration of senior executives in most of our Group companies and divisions is composed of the following components (although the relative weight of components may vary in the individual case):

1_Based on internal ranking.

Base salary

Base salary is the fixed remuneration component. Annual adjustments also take into account the person's sustained performance in the respective position, the performance of the company, general economic conditions, and compensation-related labor market conditions. The share in total remuneration of the fixed component balances performance incentives to avoid excessive risk-taking. The base salary is expressed as an annual cash sum paid in twelve monthly installments.

Variable remuneration

Variable remuneration is designed to encourage and reward achievement of both annual performance goals and the sustainable success of the Group as well as of local companies. It is aligned with Allianz's risk positioning strategy and structured in such a way that personal contributions will be rewarded. Annual targets, both quantitative and qualitative, are set and communicated prior to the performance period. Variable remuneration components may not be paid, or payment may be restricted, in the case of a breach of the Allianz Code of Conduct or Solvency II policies or standards, including risk limits. Additionally, a reduction or cancellation of variable remuneration may occur if the BaFin requires this in accordance with its statutory powers.

For operations that represent either asset management or alternative investment business for Allianz or third-party assets, incentive programs and remuneration structures are consistent with the risk positions and competitive markets in which they operate. These may deviate from the general Allianz variable remuneration program descriptions and may include profit sharing, co-investment, carry and other cash-based incentive plans. These businesses use appropriate risk control measures. Oversight is performed by their respective compensation committees.

Additionally, depending on the specific country or entity, Allianz operates a number of pension and flexible benefit plans – above all, deferred compensation schemes – which may grant participants other opportunities to accumulate retirement income.

Most senior executives are participants in the Allianz Sustained Performance Plan (ASPP):

The ASPP addresses the specific compensation requirements that exist for the insurance business. Participation in ASPP is mandatory for Allianz global executives and Allianz senior executives but excludes Allianz Asset Management, for which business specific and market-aligned variable compensation schemes are offered. With the ASPP, Allianz balances fixed and variable compensation. The relative weighting of fixed versus variable compensation is regularly reviewed against applicable regulation and market trends. The volume and relative weighting of the variable component should depend on the level of seniority and the position, i.e. higher percentages of variable compensation relative to fixed compensation should typically apply to more senior positions. The grant of variable elements is capped at 165% of target variable compensation, in exceptional cases a cap of 200% may be approved. However, for the Board of Management of Allianz SE a strict cap of 150% applies. The ASPP consists of the following variable compensation components:

 Annual bonus: the annual bonus is paid in cash following the annual performance assessment. Depending on the results of the performance assessment, the pay-out may be less than 100% of the target bonus (= malus).

- Mid-term bonus (MTB): Allianz global executives receive a portion of their actual total direct compensation in the form of the MTB – a deferred award which reflects the achievement of the annual targets by accruing an amount identical to the annual bonus. The actual award is subject to a three-year sustainability assessment and is paid at the end of a three-year performance cycle, subject to adjustments. The sustainability criteria assessed for the MTB provide for ex-post risk adjustment (malus).
- Equity-related remuneration: equity-related remuneration is a virtual share award, referred to as "Restricted Stock Units" (RSUs). The grant value of the RSUs allocated equals the annual bonus of the performance year. The number of RSUs allocated is derived by dividing the grant value by the fair market value of an RSU at the time of grant. The fair market value is calculated based on the ten-trading-day average Xetra closing price of the Allianz stock following the financial press conference on the annual results. As RSUs are virtual stocks without dividend payments, the average Xetra closing price is reduced by the net present value of the expected future dividend payments during the vesting period. The expected dividend stream is discounted with the swap rates as of the valuation day. Following the end of the four-year vesting period, the company makes a cash payment based on the number of RSUs granted, as well as on the ten-day average Xetra closing price of the Allianz stock following the annual financial press conference in the year of expiry of the respective RSU plan. To avoid extreme payouts, the RSU payout level is capped at 200% of the grant price to avoid extreme payouts. Outstanding RSU holdings are forfeited, should an executive leave at his/her own request or be terminated for cause.

Specifics for remuneration components for the Allianz SE Board of Management

The four main remuneration components (base salary, annual bonus, MTB, and equity-related remuneration) are weighted equally within the annual target remuneration.

For the Allianz SE Board of Management, too, all variable awards are made in line with the rules and conditions provided by the ASPP. The grant of variable remuneration components is related to performance and can vary between 0% and 150% of the respective target values. If performance is rated at 0% no variable component will be granted. Consequently, the minimum total direct compensation for a regular member of the Board of Management will equal the base salary of \in 750 thou (excluding perquisites and pension contributions). The maximum total direct compensation (excluding perquisites and pension contributions) is \in 4,125 thou: base salary \notin 750 thou + \in 3,375 thou (150% of the sum of all three variable compensation components at target).

Pensions and similar benefits for the members of the administrative, management or supervisory body or other key function holders in Germany

To provide competitive and cost-effective retirement and disability benefits, company contributions to the current pension plan "My Allianz Pension" are invested in a fund with a guarantee for the contributions paid, but no further interest guarantee. Upon retirement, the accumulated capital is paid out as a lump sum or, alternatively, can be converted into a lifetime annuity. Each year the Supervisory Board decides whether and to what extent a budget is provided, also taking into account the target pension level. This budget includes a risk premium paid to cover death and disability. The earliest age a pension can be drawn is 62. Should board membership cease before retirement age for other reasons, the accrued pension rights are maintained if vesting requirements are met.

This general system also applies for key functions or members of the management body. The annual budget decision is the responsibility of the respective Board of Management or the respective Supervisory Board in Germany. For members of Supervisory Boards we do not have a pension system.

TERMINATION OF SERVICE

Transition payment (appointment before 1 January 2010)

Board members who receive a transition payment are subject to a six-month non-compete clause.

The transition payment comprises an amount corresponding to the most recent base salary, covering a period of six months, plus 25% of the target variable remuneration at the notice date. A Board member with a base salary of \in 750 thou would receive a maximum of \in 937.5 thou.

Where an Allianz pension is immediately payable, transition payment amounts are offset against it.

Severance payment cap

Payments for early termination to Board members with a remaining term of contract of more than two years are capped at twice the annual compensation.

Whereby the annual compensation is determined based on the previous year's annual base salary plus 50% of the target variable remuneration (annual bonus, annualized MTB, and equity-related remuneration: For a Board member with a fixed base salary of € 750 thou, the annual compensation would amount to € 1,875 thou. Hence, he/she would receive a maximum severance payment of € 3,750 thou) and shall not exceed the latest year's actual total compensation.

If the remaining term of contract is less than two years, the payment is pro-rated according to the remaining term of the contract.

Change of control

In case of early termination as a result of a change of control, severance payments made to Board members generally amount to three times the annual compensation (as defined above) and shall not exceed 150% of the severance payment cap. A Board member with a base salary of \in 750 thou would receive a maximum of \in 5,625 thou.

B.1.5.4 REMUNERATION OF THE ALLIANZ SE SUPERVISORY BOARD

The remuneration of the Supervisory Board is governed by the Statutes of Allianz SE and the German Stock Corporation Act. The structure of the Supervisory Board's remuneration is regularly reviewed with regard to its compliance with German, European, and international corporate governance recommendations and regulations.

- Set total remuneration at a level both aligned with the scale and scope of the Supervisory Board's duties and appropriate in view of the company's activities and its business and financial situation.
- Establish a remuneration structure that takes into account the individual functions and responsibilities of Supervisory Board members, such as chair, vice chair, or committee mandates.
- Establish a remuneration structure that allows proper oversight of business as well as independent decisions on executive personnel and remuneration.

REMUNERATION STRUCTURE AND COMPONENTS

The remuneration structure, which comprises fixed and committee related remuneration only, was approved by the Annual General Meeting in 2011 and is laid down in the Statutes of Allianz SE.

Fixed annual remuneration

The remuneration of a Supervisory Board member consists of a fixed cash amount paid after the end of each business year for services rendered over that period. In 2017, as in 2016, each regular Supervisory Board member received a fixed compensation amounting to \notin 100 thou per year. Each Vice Chairperson received \notin 150 thou, the Chairperson received \notin 200 thou.

Committee-related remuneration

The Chairperson and members of the Supervisory Board committees receive additional committee-related remuneration. The committeerelated remuneration is as follows (in € thou): Personnel Committee, Standing Committee, Risk Committee, Technology Committee: 40 (Chair) 20 (Member); Audit Committee: 80 (Chair) 40 (Member), membership in the Nomination Committee is not remunerated.

Attendance fees and expenses

In addition to the fixed and committee-related remuneration, members of the Supervisory Board receive an attendance fee of € 750 for each Supervisory Board or committee meeting they attend. Should several meetings be held on the same or consecutive days, the attendance fee will only be paid once. In addition, Allianz SE reimburses the Supervisory Board members for their out-of-pocket expenses and the VAT payable on their Supervisory Board service. The Company provides insurance coverage and technical support to the Supervisory Board members to an extent reasonable for carrying out the Supervisory Board duties.

B.1.5.5 INDIVIDUAL AND COLLECTIVE PERFORMANCE CRITERIA

GENERAL TARGET SETTING PRINCIPLES

Selected key performance indicators from the financial plans form the basis for the financial and operational targets which shall reflect the strategy of the Group, related undertaking and/or the business and shall be designed to avoid excessive risk taking and conflicts of interest as well as to reflect appropriately the material risks and their time horizon.

ANNUAL BONUS (SHORT-TERM) AND MTB (MID-TERM)

Annual bonus (short-term)

The annual bonus depends on performance in the respective financial year, and is paid out in the following financial year. For the Allianz SE Board of Management and Allianz SE executives performance targets consist of Group and individual targets. Group targets include – equally weighted – operating profit and net income. Performance targets for executives in related undertakings consist of financial targets of the related undertaking and individual targets. Individual performance is assessed against qualitative as well as against responsibility-related quantitative targets.

As part of the assessment of the individual qualitative target achievement, the personal contribution to the Renewal Agenda is reviewed alongside behavioral aspects. The latter is framed in a common standard ("People Letter") designed to drive necessary change across the Allianz Group, and comprises of customer orientation, collaborative leadership, entrepreneurship and trust (e.g. with regards to sustainability, corporate social responsibility and diversity as well as integrity).

To support the assessment of the individual qualitative behavioral targets, a so-called multi-rater process has been introduced: Each executive and each member of the Board of Management collects, amongst others, feedback from his or her peers or fellow Board members, and his or her direct reports as well as his or her line manager. Furthermore, each executive and each Board member perform a self-assessment.

Quantitative, individual targets – Allianz SE Board of Management

For members of the Board of Management with business division responsibilities, respective quantitative targets comprise operating profit, net income, Non-life revenues and Life New Business Value. For members of the Board of Management with a functional focus, the divisional quantitative targets are determined based on their key responsibilities. The Chairman of the Allianz SE Board of Management does not have divisional quantitative targets.

MTB (mid-term)

The MTB 2016–2018 comprises sustainability (performance and health) indicators, which are aligned with the Group's external targets:

"Performance":

- Sustainable improvement/stabilization of return on equity (excluding unrealized gains/losses on bonds net of shadow accounting), and
- Compliance with economic capitalization guidance (capitalization level and volatility limit).

"Health" (aligned with the Renewal Agenda):

- True Customer Centricity,
- Digital by Default,
- Technical Excellence,
- Growth Engines, and
- Inclusive Meritocracy (including gender diversity and women in leadership).

B.1.5.6 RELATED PARTY TRANSACTIONS

During 2017 there were no material transactions between the Allianz Group and the members of the Board of Management or the Supervisory Board.

Transactions of major shareholders have to be published when reaching, exceeding or falling below notifiable voting right thresholds. The release of voting rights notifications is being performed by Deutsche Gesellschaft für Ad-hoc-Publizität mbH (DGAP). In 2017, seven threshold crossings had been reported by BlackRock Inc. As of 31 December 2017, BlackRock Inc. held around 7% of our ordinary shares.

Transactions between Allianz SE and its subsidiaries that are to be deemed related parties have been eliminated in the consolidation. Business relations with joint ventures and associates are set on an arm's length basis. Most of them concern investments in, or loans to, associates and joint ventures.

B.2 FIT AND PROPER REQUIREMENTS

B.2.1 Policy

The Group Fit and Proper Policy (GFPP) sets out principles, criteria, and processes which ensure the fitness and propriety of the Supervisory Board members, the senior management, and key functions holders and staff (as defined in the GFPP). The GFPP contains a definition of fitness and propriety and the fitness and propriety requirements for the various relevant positions:

- Members of the Supervisory Board must collectively possess the qualifications, knowledge, and expertise to appropriately and independently fulfill the Board's tasks and responsibilities, in particular with regard to the overseeing and advising of the respective Board of Management. They must understand the business and be able to assess the risks involved as well as to enforce changes in management.
- Members of the Board of Management must collectively possess appropriate qualifications, knowledge, and expertise on insurance and/or asset management and financial markets, financial and actuarial analysis, regulatory framework and requirements, and Allianz's business strategy, business model, and System of Governance. Each member must possess the qualifications, experience, and knowledge required to fulfill the specific responsibilities assigned to him/her within the Board of Management.
- The remaining senior management members must possess the same qualifications, experience, and knowledge as outlined for Board of Management members to the extent relevant for their particular scope of responsibility.
- Holders of the Risk Management function must have the qualification, experience, and knowledge required to manage risks and the related internal control system; they must understand how the company's solvency and the contributions to the Allianz Group's solvency are determined, and be able to assess both economic solvency needs as well as our compliance with regulatory solvency requirements.
- Holders of the Compliance function must have the qualification, experience, and knowledge required to manage compliance risks, monitor compliance with applicable laws, regulations, and internal compliance principles and procedures, advise on compliance with relevant laws and regulations, and assess the impact of any changes of applicable laws and regulations.
- Holders of the Internal Audit function must have the qualifications, experience, and knowledge required to evaluate the adequacy and effectiveness of our System of Governance, issue recommendations – in particular with regard to existing deficiencies in our Internal Control System and in the level of compliance with corporate rules – and verify the execution of possible decisions taken to remedy said deficiencies.
- Holders of the Actuarial function must have the qualifications, experience, and knowledge required to coordinate and validate the calculation of technical provisions for the Solvency II market value balance sheet, and to provide recommendations and opinions on the management of insurance/underwriting risks as well as on our solvency position.

- Holders of the Legal function must have the qualifications, experience, and knowledge required to exercise general oversight of all areas of the company with regard to compliance with applicable laws, rules, and regulations, as well as to interpret statutory law, monitor relevant legal changes, and provide legal advice to senior management.
- Holders of the Accounting and Reporting function must possess the qualifications, experience, and knowledge required to provide reliable financial information to senior management, regulators, and the public by preparing quarterly and annual closings, regular reports, plans and forecasts for IFRS, and Solvency II reports.
- For the staff of key functions (as defined in the GFPP), the respective fitness requirements apply accordingly, taking into account their respective positions, roles, and responsibilities.

B.2.2 Processes

The GFPP provides guidance on how fitness and propriety are assessed, based on the findings and information gathered during recruiting, regular reviews, and ad-hoc reviews. It also provides guidance on the consequences of negative assessments.

The assessment process with regards to recruiting into a new position is as follows: for each position in scope, a job description including a profile of requirements is established, against which the candidates' profile is compared. The information in the candidates' profile, e.g. on education, is verified through background checks. Subsequently, several interviews are held, depending on the position with members of the Board of Management or Supervisory Board. In addition, an assessment is provided by a human resources professional. The assessment extends to the candidates' propriety, which is evidenced through e.g. certificates of good conduct.

Essential procedures ensuring a person's fitness and propriety also after his appointment include performance reviews for all persons in the scope of the GFPP and career development conferences for the senior management and key function members, which both take place on an annual basis. In the event of extraordinary situations that raise questions regarding a person's fitness or propriety (e.g. due to a breach of the Allianz Code of Conduct), ad-hoc reviews of that fitness and propriety are carried out. Constant professional training ensures that the persons in question meet the specific fitness requirements; in addition, training on ethical business behavior, anti-fraud, and anticorruption is offered to provide employees with clear rules for proper conduct.

B.3 RISK MANAGEMENT SYSTEM INCLUDING THE OWN RISK AND SOLVENCY ASSESSMENT

B.3.1 Risk management framework

As a provider of financial services, we consider risk management to be a core competency and an integral part of our business. Our risk management framework covers all operations and subsidiaries within the Group in proportion to the inherent risks of the activities, ensuring that risks across the Group are consistently identified, analyzed, assessed and managed. The primary goals of our risk management framework are:

- promotion of a strong risk management culture, supported by a robust risk governance structure.
- consistent and proportional application of an integrated risk capital framework to protect our capital base and support effective capital management.
- integration of risk considerations and capital needs into management and decision-making process by attributing risk and allocating capital to business segments, products, and strategies.

Our risk management system is based on the following four pillars:

- Risk identification and underwriting: Risk identification and underwriting forms the foundation for adequate risk management decisions. Supporting activities include standards for underwriting, valuation methods, individual transaction and new product approvals, emerging-/operational-/top-risk assessments, and scenario analysis, amongst others.
- Risk strategy and risk appetite: Our risk strategy defines our risk appetite consistent with our business strategy. It ensures that rewards are appropriately based on the risks taken and capital required and that delegated authorities are in line with our overall risk-bearing capacity and strategy.
- Risk reporting and monitoring: Our comprehensive qualitative and quantitative risk monitoring and reporting framework provides management with the transparency needed to assess whether our risk profile falls within delegated limits and to identify emerging issues and risks quickly. For example, risk dashboards and limit consumption reports as well as scenario analysis and stress tests are regularly prepared and communicated.
- Communication and transparency: Transparent risk disclosure provides the basis for communicating our strategy and performance to internal and external stakeholders, ensuring a sustainable positive impact on valuation and financing. It also strengthens the risk awareness and risk culture throughout the entire Group.

B.3.2 Strategy and objectives

The Allianz Group's risk strategy is a core element of our risk management framework that defines a strategy for managing the risks that the Group faces during the pursuit of its broader business strategy. With this risk strategy, Allianz aims to:

- protect the Allianz brand and reputation,
- remain solvent even in the event of extreme worst-case scenarios,
- maintain sufficient liquidity to always meet financial obligations, and
- provide sustainable profitability.

Implementation of the risk strategy is supported through our risk appetite, which establishes in more concrete terms the risk tolerance level of the Group through the following five core elements:

- Setting target ratings for top risks,
- Allocating capital and defining minimum and target capital ratios,
- Managing liquidity to ensure flexibility,
- Defining guantitative financial limits, and
- Defining corporate rules that govern the conduct of business.

Adherence to the Allianz risk strategy and corresponding risk appetite is achieved by implementing appropriate risk management and monitoring processes.

B.3.3 Risk governance structure

Allianz's approach to risk governance enables an integrated management of local and global risks and ensures that our risk profile remains consistent with both our risk strategy and our capacity to bear risks.

B.3.3.1 SUPERVISORY BOARD AND BOARD OF MANAGEMENT

Within our risk governance system, the Supervisory Board and Board of Management of Allianz SE have both Allianz SE and group-wide responsibilities. The Board of Management formulates business objectives and a corresponding risk strategy; the core elements of the risk framework are set out in the Allianz Group Risk Policy, approved by the Board of Management. The Supervisory Board advises, challenges and supervises the Board of Management in the performance of its management activities. The following committees support the Board and the Supervisory Board on risk issues:

SUPERVISORY BOARD RISK COMMITTEE

The Risk Committee of the Supervisory Board monitors the effectiveness of the Allianz risk management framework. Furthermore, it focuses on risk-related developments as well as general risks and specific risk exposures.

THE GROUP FINANCE AND RISK COMMITTEE

The Group Finance and Risk Committee (GFRC) provides oversight of the Group's and Allianz SE's risk management framework, acting as a primary early-warning function by monitoring the Allianz Group's and Allianz SE's risk profiles as well as the availability of capital. The GFRC also ensures that an adequate relationship between return and risk is maintained. Additionally, the GFRC defines risk standards, forms the limit-setting authority within the framework set by the Board of Management, and approves major financing and reinsurance transactions. Finally, the GFRC supports the Board of Management with recommendations regarding the capital structure, capital allocation, and investment strategy, including the strategic asset allocation.

B.3.3.2 OVERALL RISK ORGANIZATION AND ROLES IN RISK MANAGEMENT

A comprehensive system of risk governance is achieved by setting standards related to organizational structure, risk strategy and appetite, limit systems, documentation, and reporting. These standards ensure the accurate and timely flow of risk-related information and a disciplined approach towards decision-making and execution at both the global and local level.

For more details on the "Three Lines of Defense" model, please refer to the section "B.1.2.2 "Three Lines of Defense" model".

GROUP RISK

Group Risk has a central role within the risk governance framework: It is the key Group function to support the Board of Management in fulfilling its risk oversight responsibilities, and likewise the Risk Management function for Allianz SE. Some of the key responsibilities of Group Risk include:

- Regularly reviewing consistency between the Allianz Group's risk strategy and business strategy and, if and as appropriate, proposing changes to the Board of Management,
- Proposing standards for the Allianz Group's risk management framework based on consideration of the risk strategy and applicable regulations and submitting these proposals to the GFRC and Board of Management for approval,
- Monitoring the related undertakings' adherence to the requirements from the Group's risk management framework and escalating major breaches of framework compliance or exposures outside the risk limits set to the GFRC or Board of Management, and
- Supporting the understanding and implementation of Group framework requirements by related undertakings' risk management functions and acting in a consultant role concerning risk management decisions at their level.

RELATED UNDERTAKINGS

Related undertakings¹ are responsible for their own risk management, including adherence to both external requirements (for example, those imposed by local regulators) and internal standards. Their Boards of Management are responsible for setting and approving a local risk strategy during the annual Strategic and Planning Dialogues with the Group, and for ensuring adherence to their risk strategy.

A risk function, headed by a Chief Risk Officer which is independent from business line management, is established by each related undertaking. A local risk committee supports both the Board of Management and the Chief Risk Officer by acting as the primary risk controlling body.

Consistent implementation of the Group's risk management framework in the related undertakings, including regular dialogue between the Group and the entity, is ensured through, for example, the representation of Group Risk on local Risk Committees and regular assessments of the local risk management framework and Chief Risk Officers by Group Risk. Moreover, the Group Chief Risk Officer must be consulted on decisions regarding the staffing of local Chief Risk Officers.

OTHER FUNCTIONS AND BODIES

In addition to Group Risk and the local Risk Management functions, Legal, Compliance and Actuarial functions established at both the Group and related undertaking level constitute additional components of the second line of defense.

B.3.4 Risk management process

B.3.4.1 RISK-BASED STEERING AND RISK MANAGEMENT

The Allianz Group is exposed to a variety of risks through its core insurance and asset management activities including market, credit, underwriting, business, operational, strategic, liquidity, and reputational risks.

As an integrated financial services provider, we consider diversification across different business segments and regions to be a key element in managing our risks efficiently, limiting the economic impact of any single event and contributing to relatively stable results. Our aim is to maintain a balanced risk profile without any disproportionately large risk concentrations and accumulations.

With Solvency II being the regulatory regime relevant for the Group since 1 January 2016, our risk profile is measured and steered based on our approved Solvency II internal model². We have introduced a target solvency ratio, according to Solvency II, based on predefined shock scenarios at the level of both the Group and related undertakings, supplemented by economic scenarios and sensitivity analysis.

In addition, central elements of Allianz's dividend policy are linked to Solvency II capitalization based on our internal model. By that we allow for a consistent view on risk steering and capitalization according to the Solvency II framework.

Allianz steers its portfolio using a comprehensive view of risk and return based on the internal model and including scenario analysis: Risk and concentrations are actively restricted by limits based on our

²_From a formalistic perspective, the German Supervisory Authority deems our model to be "partial" because not all our entities are using the internal model. Some of our smaller entities report under the standard model and others under the deduction and aggregation approach. Without loss of generality, we might use the term internal model within the following chapters e.g. in case descriptions are also referring to entities that use the internal model, or descriptions focusing on processes with respect to the internal model components.

¹_Related undertakings are also referred to as operating entities.

model and there is a comprehensive analysis of the return on risk capital (RoRC) for all business activities. RoRC allows us to identify profitable lines of business and products on a sustainable basis, reflecting the capital commitment over the life time of the products and is a key criterion for capital allocation decisions.

As a consequence, the internal model is fully integrated in business steering and its application satisfies the so-called "use-test" under Solvency II.

RISK EXPOSURES

The following sections offer further details on the three broadly defined elements comprising our risk management process, which collectively address all of the significant risk categories we are exposed to.

Table 15: Key elements of the risk management process and their relation to risk categories the Allianz Group is exposed to

Risk category	Internal model	Top Risk Assessment	Specific risk management process
Market risk	٠	۰	٠
Credit risk	٠	۰	٠
Underwriting risk	٠	•	٠
Business risk	٠	٠	٠
Operational risk	٠	٠	٠
Reputational risk		٠	٠
Liquidity risk		٠	0
Strategic risk		•	

B.3.4.2 INTERNAL RISK CAPITAL MODEL FOR QUANTIFIABLE RISKS

COVERAGE OF THE RISK CAPITAL CALCULATIONS

Allianz Group's internal model to calculate the Solvency Capital Requirement covers all major insurance operations¹. This includes the relevant assets (including fixed income, equities, real estate and derivatives) and liabilities (including the run-off of all current and planned technical provisions as well as deposits, issued debt and other liabilities). For with-profit products in the Life/Health business segment, options and guarantees embedded in insurance contracts – including policyholder behavior – are taken into account.

Smaller related undertakings within the European Economic Area which are not covered by the internal model are reflected with their standard formula results. At Group level, the Solvency Capital Requirements for smaller insurance undertakings outside the European Economic Area with only an immaterial impact on the Group's risk profile are accounted for by means of book value deduction².

Risk capital related to our European banking operations is allocated to the Corporate and Other business segment, based on the approach applied by banks in accordance with the local requirements resulting from the Basel regulation (Basel standards). Capital requirements for banks represent an insignificant amount of approximately 1.7% (2016: 1.7%) of our total pre-diversified Group Solvency Capital Requirement. Therefore, risk management with respect to banking operations is not discussed in more detail.

For our Asset Management business segment, we assign internal risk capital requirements based on sectorial regulatory capital requirements. The Asset Management business is mainly affected by operational risks. However, since most of our Asset Management business is not located within the Eurozone, at Group level its participation value bears a foreign exchange rate risk. Our Asset Management business is covered by adequate risk controlling processes, including qualitative risk assessments (such as the Top Risk Assessment) and regular reporting to the Group. As the impact on the Group's total Solvency Capital Requirement is minor, risk management with respect to Asset Management is not discussed in more detail.

Therefore Allianz's risk capital framework covers all material and quantifiable risks. Risks specifically not covered by our internal model include reputational, liquidity, and strategic risks.

B.3.4.3 ADEQUACY OF INTERNAL MODEL TO BUSINESS PROFILE AND MODEL GOVERNANCE

The use of the internal risk capital model is subject to approval by the Board of Management of Allianz SE and the respective entities. According to Solvency II requirements, a set of compulsory model governance and control principles (the Allianz Internal Model Governance Framework) apply to the whole lifecycle of the internal model from its development to its implementation and use. Specifically, key topics covered include model changes, model updates, validation, approval, implementation and operational use, and the monitoring of ongoing appropriateness for use.

In order to ensure that the internal model reflects the risk profile of Allianz, all stakeholders are required to submit requests for model changes/improvements which are considered in accordance with established model governance processes.

The following standards and documents constitute the main model governance building blocks.

ALLIANZ STANDARD FOR MODEL GOVERNANCE

The Allianz Standard for Model Governance sets the rules and principles for ensuring the appropriateness of the internal model. Key rules and principles are:

- All elements of the internal model must go through a structured validation and approval process before it may be used.
- The validation process takes into account all relevant qualitative and quantitative aspects and verifies that the internal model is adequate given the risk profile of the business and can reliably be used as input for risk decisions;
- There must be controls in place to prevent or detect errors during the operative use of the internal model.
- There must be documentation of all quantitative and qualitative components of the internal model to provide evidence of model appropriateness.

¹_Allianz Life US is based on third-country equivalence.

²_Under book value deduction, the book value of the respective entity is deducted from eligible Own Funds of the Group.

With respect to model validation, the following approach is applied:

- Model owners assess whether the results produced by the model are appropriate and whether the existing documentation is sufficient.
- Independent validation reviews the assessments and considers model-specific validation topics such as coverage, methodology, calibration, data, computational process, results, and documentation, as well as qualitative aspects including model governance, expert judgment, and use test.
- Suitability assessments are performed to assess whether model components are appropriate taking into account local specificities.
- Transversal model validation is done to validate the entire model, taking into consideration the results obtained across all validation areas and the interrelation between them.

ANNUAL VALIDATION REPORT

An annual validation report is produced to document the results of the regular model validation process and to confirm the appropriateness of the internal model overall, as well as its fulfillment of the Solvency II regulatory requirements.

ALLIANZ STANDARD FOR MODEL CHANGE

The Allianz Standard for Model Change sets rules and principles to ensure the appropriateness of internal model changes including:

- The internal risk capital model may need to be changed after initial validation and approval in order to ensure it remains appropriate after the occurrence of events such as a material change in the risk profile, business model or operating environment.
- All model changes must go through a structured model change and approval process before the model change can be implemented.
- The level of the respective model governance (i.e., approval body) depends on the materiality and proportionality of the model component.
- The quantitative impacts of individual and multiple changes in aggregate are analyzed as an integral part of the model change process.

CHANGES TO MODEL GOVERNANCE FRAMEWORK

In 2017, the following updates were made to the Allianz Internal Model Governance Framework:

- We successfully applied for major model changes to our approved internal model. By doing this, we gained experience with the regulatory approval process putting our model change governance into practice.
- In order to intensify the mutual exchange with the regulatory authority regarding minor model changes, we further enhanced the change process, including a notification to regulatory authorities after implementation of minor model changes.
- In an effort to strengthen group-wide oversight, we also allocated additional resources to our independent validation unit.

B.3.4.4 TOP RISK ASSESSMENT

The Group Top Risk Assessment (TRA) is Allianz's process for the identification, assessment, mitigation and monitoring of both quantifiable and non-quantifiable risks, including concentration and emerging risks, that have the potential to significantly threaten the achievement of company objectives. The TRA process incorporates all risks which are either calculated or managed through specific processes (see overview in table 15, "Key elements of the risk management process and their relation to risk categories the Allianz Group is exposed to"), into a holistic risk assessment. The process follows a standardized qualitative assessment methodology through which experts assign ratings to risks reflecting the materiality of those risks for the Allianz Group and management implements mitigation plans in the event that an assessed risk exceeds its risk tolerance level. In addition to the Group TRA, a similar TRA process is carried out at the level of the related undertakings.

The TRA process, both on local and Group level, requires an annual scoping to identify risks that may merit inclusion. The Risk Management function initiates and facilitates the TRA process by performing a preliminary analysis of potential top risks, taking into account existing TRA results, results from other risk assessment and management processes and changes in the internal and external business and control environment.

Based on this preliminary analysis, the Risk Management function determines the appropriate scope of assessments and arranges discussions or workshops with relevant risk experts and/or risk owners throughout the company. These workshops may be conducted on sub-functional, departmental, regional, or any other level deemed appropriate, provided they adequately cover all potential top risks. Workshop participants agree on the final set of top risks. These are then subjected to an assessment of actual (residual) risk as well as an assessment of control environment effectiveness, and a target risk (i.e. an appropriate level of risk appetite) is established. Whenever an assessed top risk exceeds its defined level of risk appetite, further mitigating activities must be defined and implemented.

Each top risk is assigned to a single risk owner within the Board of Management. The risk owner is responsible for the final rating of actual and target risk and, where necessary, for action plans to further mitigate the risk. The comprehensive list of top risks in scope and their actual and target risk ratings is ultimately approved by the Board of Management based upon the recommendation given by the related undertaking's risk committee (the GFRC for the Allianz Group), which is additionally responsible for monitoring execution of the action plans.

While the end-to-end TRA process is applied once a year, there are quarterly monitoring activities as well which include the tracking of key risk indicators for top risks above target as well as a quarterly update of the action plan implementation status. In the event that new potential top risks emerge during the year an extraordinary, outof-cycle TRA update is performed.

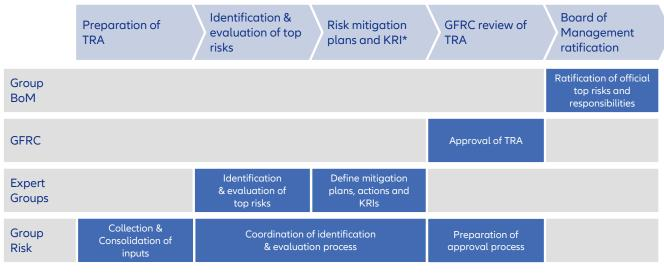
CONSOLIDATION OF LOCAL RISK ASSESSMENTS

Each related undertaking is required to perform a full TRA within the first half of each year. Based on a combination of related undertaking results (where applicable) and group-level risk assessment workshops, Group top risk candidates are selected, evaluated, and finally reported to and approved by the Allianz SE Board of Management. Approved Group top risks and the implementation of action plans are subsequently monitored by Group Risk and reported to the GFRC as necessary.

Figure 2: Top Risk Assessment on Group level

GROUP TOP RISK ASSESSMENT PROCESS

The annual TRA process at Group level takes place during the first half of each year and is primarily coordinated and facilitated by Group Risk.



* KRIs represent key risk indicators

B.3.4.5 SPECIFIC RISK MANAGEMENT PROCESSES

In addition to the TRA, related undertakings manage all material risks of any risk category by applying specific risk management processes, as outlined in more detail by further rules comprised in the corporate risk policy framework. Please refer to the chapter "C. Risk Profile" for more detail.

B.3.5 Own Risk and Solvency Assessment (ORSA)

The ORSA is a comprehensive assessment of all risks in the business to determine whether current and future capital will be sufficient to ensure sustained solvency in the face of these risks. As such, the ORSA goes beyond applying internal models and/or the standard formula. It considers all risks which have been identified according to the risk management processes outlined in table 15, "Key elements of the risk management process and their relation to risk categories the Allianz Group is exposed to" and includes risks which are very complex to quantify accurately, for example, reputational, liquidity and strategic risks. In addition, it also considers stress scenarios, model limitations, and determines how all these risks translate into capital needs over a longer time horizon or how they can otherwise be mitigated. If they translate into capital needs, the ORSA concludes with an assessment as to whether these increased needs can be met with available eligible Own Funds or whether alternative measures are necessarv.

B.3.5.1 REVIEW AND APPROVAL

The Allianz Group performs an ORSA and summarizes the results in an ORSA Results Report at least annually based on the reference date 31 December ("regular ORSA"). Ad-hoc ORSA triggers are also defined and monitored to identify events with the potential to significantly impact conclusions from the most recent ORSA. If one or more ad-hoc ORSA triggers are breached, the Allianz Group CRO decides if performance of an ad-hoc ORSA is required ("non-regular ORSA").

B.3.5.2 ORSA PROCESS

The outcome of the annual ORSA is documented in an ORSA report which contains all information relevant for the overall ORSA conclusion. Performance of the ORSA, including preparation of the ORSA report, is coordinated by Group Risk and governed by the ORSA Process report. The ORSA Process report describes the overall implementation process, including the relevant stakeholders, and records the functions, approaches, standards, methods and related documents which serve as inputs for the ORSA. It also provides information related to the derivation of the risk assessment results as presented in the ORSA Results report.

The regular ORSA process is initiated in the fourth quarter by reviewing the structure of the previous ORSA Results report, taking into account feedback from any reviews of the Allianz Group ORSA Results report (e.g. by Group Audit), latest external ORSA requirements and any other gaps identified. Once the report structure is finalized, it is circulated to all topic owners so that they can provide input on their respective subject matter. These key subject matter experts and their contributions include:

 Group Risk contributes input on all risk categories including financial market, credit, operational, insurance risks as well as strategic, liquidity, and reputational risks.

- Group Treasury & Corporate Finance provides input on potential future material changes to the Allianz Group's risk profile from capital, liquidity, foreign currency management activities and intra-group transactions.
- Group Accounting & Reporting prepares the assessment of the Allianz Group's Own Funds over the business planning period, including the composition of Own Funds across tiers and how this composition may change as a result of redemption, repayment, and maturity dates during this period.
- Group Actuarial provides input on whether Allianz Group complies with the requirements regarding the calculation of technical provisions and provides an assessment of potential risks arising from the uncertainties connected to this calculation.
- Group Audit provides an independent assessment of the Allianz Group's Internal Control System.

All inputs received from subject matter experts are compiled and assessed by Group Risk, which then drafts a proposal regarding the overall ORSA conclusion for Group CRO review and approval.

Following the Group CRO's approval, the ORSA Results report is vetted with a series of experts and other relevant stakeholders (e.g. business divisions, Accounting and Reporting, Actuarial, and Audit functions). Changes to the ORSA Results report or conclusions based on this vetting stage are considered for incorporation. The revised draft is discussed at the GFRC which challenges the results where necessary and decides whether further changes should be made before resubmitting to the GFRC or whether to recommend for approval by the entire Board of Management.

The Board of Management is ultimately responsible for reviewing and approving the ORSA Results report, challenging the completeness of the assessment and its conclusions as well as translating the outcome of the ORSA into specific planned management actions and implications for the business and risk strategy. The ORSA conclusion and corresponding Results report is shared with the Allianz Supervisory Board, our Group Supervisor and key function holders. Management actions and conclusions are communicated to all relevant functions (e.g. business divisions, Accounting and Reporting, Actuarial, Planning and Controlling, Legal, Compliance, Risk, and Audit functions).

In conjunction with the Strategic and Planning Dialogues, the development of a capital plan that ensures ongoing compliance with the target capital ratios is established in the context of our risk and business strategy. This also considers the projections of regulatory solvency.

All material findings from the ORSA are taken into account in the planning process. Especially the forward looking assessment of the ORSA is a fundamental input for the business planning. Analysis of whether there are aspects identified during the planning exercise that could materially change ORSA conclusions are performed. In case the analysis suggests material changes to the recent ORSA results which are not in line with the foreseen risk appetite, the risk strategy is adjusted accordingly.

Beyond the ORSA, Allianz SE also annually prepares a preemptive recovery plan based on adverse scenarios which are far more severe than reasonably expected. This serves to analyze whether Allianz Group would have sufficient options and measures to recover from an extremely severe and unexpected hypothetical crisis and what present actions might need to be undertaken in order to prepare for such a scenario.

In addition to the regular ORSA performed annually, ad-hoc ORSAs may be required following a breach of the predefined triggers. For the Allianz Group, the ad-hoc ORSA triggers are specified in the table below:

Table 16: Allianz Group ad-hoc ORSA triggers

Trigger	Description
Solvency-based trigger	Allianz Group Solvency II ratio under the most severe stress case (unexpected) is below the post stress level defined in the risk appetite and has dropped by more than a predefined percentage compared to the previous quarter
Qualitative triggers	Any merger, acquisition or divestment exceeding a predefined total value of the Allianz Group balance sheet market value, as well as any other changes to the organizational structure significantly impacting the business model or business mix
	Any changes in regulation or legislation with potential to significantly impact the risk profile or business model
	Any extraordinary change to the risk appetite or reinsurance strategy (i.e., outside the annual risk appetite update)

B.4 INTERNAL CONTROL SYSTEM

For further information on our internal control system, including the Compliance function, please refer to the section "B.1.2 Internal control framework".

B.5 INTERNAL AUDIT FUNCTION

B.5.1 Implementation of the Internal Audit function

For a description of how the Internal Audit function is implemented, please refer to the section "B.1.2 Internal control framework".

B.5.2 Organizational independence

The Internal Audit function in the Allianz Group has a high organizational independence, which corresponds to their function as "last line of defense".

The Internal Audit function must have a standing strong enough to ensure the necessary independence. "Necessary independence" means that no undue influence can be exercised over the function, for instance in terms of reporting, the setting of objectives or targets, compensation, or by any other means. The Internal Audit function must avoid conflicts of interest in fact or appearance. Internal auditors and the Internal Audit function have the authority to express assessments and recommendations but cannot give orders (except in cases of suspicion of illegal activities/fraud).

Compliance with the above principles is ensured through adequate reporting lines and information rights. Strong functional reporting lines exist between the related undertakings' internal audit units and Group Audit. The local audit units can use them to address any local issues they may have identified. In addition, each Chief Audit Executive reports directly to the chairperson of the Board of Management and, where permissible, to the respective audit committee. The Chief Audit Executive is in regular direct contact with the chairperson of the entity's Board of Management as well as with the chairperson of the local audit committee, wherever such committee exists.

The Internal Audit function further has the right to directly communicate with any employee and obtain access to any information, records, or data it requires to fulfill its responsibilities – all to the extent legally permitted. It has both the responsibility and the right to review activities, procedures, and processes in all areas of the Group, without any limitation. Internal auditors are to perform their duties in an unbiased manner; audit findings are to be based upon facts and supported by sufficient documented evidence.

Finally, the local Chief Audit Executive must confirm to the chairperson of the Board of Management (and/or Audit Committee, where applicable), at least annually, the independence of the internal audit activity.

B.6 ACTUARIAL FUNCTION

For a description of how the Actuarial function is implemented, please refer to the section "B.1.2 Internal control framework".

B.7 OUTSOURCING

B.7.1 Overview

The outsourcing of functions or services essential to the operation of an Allianz entity directly affects our customers' interests. In order to appropriately safeguard these interests at the Group level, certain principles and processes have to be observed in order to adequately assess, mitigate, and control the risks associated with outsourcing and to ensure business continuity in case of adverse events or termination. To establish these principles and processes, thus setting a sound Group standard for outsourcing and ensuring compliance with Solvency II regulatory requirements, the Allianz Group has established a Group Outsourcing Policy, complemented by local outsourcing policies and procedures.

B.7.2 Group Outsourcing Policy

The Group Outsourcing Policy (GOP) governs the outsourcing of functions or services to internal as well as external providers. Its main purposes are to determine the relevant processes and strategies for outsourcing at the Group level and to ensure compliance with regulatory requirements, while providing the necessary space for adjustment for local legal requirements. In particular, this includes key criteria for defining critical and important functions and services (CIFS) to be outsourced, for selecting, hiring, and monitoring providers, and for determining clear roles and responsibilities, control rights, and rules for the termination of outsourcing agreements.

The GOP is mandatory across the entire Allianz Group. Entities which are subject to banking and asset management regulations are obligated to adopt their own outsourcing policies reflecting the specific requirements set out in the respective regulation.

Legal entities which are insurance or reinsurance undertakings within the European Economic Area (EEA) are formally required to adopt their own local outsourcing policies, which must comply with the GOP, and have them approved by their respective Board of Management.

B.7.3 Scope of transactions and participating companies (legal entities) included in this report

The scope of this report includes the internal and external outsourcing of key functions (i.e. Risk Management, Internal Audit, Compliance, Actuarial, Legal, and Accounting and Reporting) as well as of critical and important functions or services by EEA-based (re)insurance related undertakings belonging to the Allianz Group (i.e. consolidated in the Allianz Group financial statements).¹

In addition, for the above-mentioned entities, the report also covers the intra-group outsourcing of volumes equal to or above € 10,000 thou that occurred in the 2017 calendar year. This materiality threshold at the Group level has been set in consideration of the financial and capital strength of the Allianz Group as well as the robust System of Governance at related undertaking and Group level, resulting in a low likelihood of unexpected failure of internal outsourcing due to existing controls and effective business continuity management.

All other outsourcing agreements are out of scope.

B.7.4 Outsourcing transactions

Responsibility for the classifying and reporting of outsourcing agreements lies with the outsourcing related undertaking. This report is based on their input. By applying the above-mentioned criteria for inscope transactions of in-scope entities, the Allianz Group is reporting the following number of outsourcing agreements for the period from 1 January 2017 to 31 December 2017:

- a) 608 for CIFS (excluding key functions)
- b) 61 for key functions as defined above (primarily intra-group transactions)
- c) 2 for additional material intra-group transactions (not covered in a) nor b))

A good quarter of these outsourcing agreements were concluded by the global line Allianz Partners, the rest by various other related undertakings.

The largest share of the outsourcing contracts concerned IT activities, followed by services regarding policy management, underwriting, claims-handling and assistance.

The majority of these outsourcing agreements was concluded with providers located in Western Europe, with Netherlands, Germany, and France being the main jurisdictions. A majority of the outsourcing agreements done with providers in the Netherlands are related to outsourcings of Allianz Partners and Allianz Benelux in the areas of policy management, underwriting and claims. For a list of all jurisdictions with the respective numbers of outsourcing agreements per category (as listed above), please refer to table 17, "Provider jurisdictions".

Below please find the list of related undertakings and their reported outsourcings in the respective provider jurisdictions, clustered by outsourcing classification. For two agreements from Allianz Partners the provider may deliver the services out of several jurisdictions. For both cases all jurisdictions are being listed and the relevant agreements are marked (*) but in summing up, each agreement is counted only once.

¹_In comparison to the previous year's report, only legal entities that are regulated under Solvency II are considered. As a result of this more precise selection process, there are significant declines in the number of reported outsourcing agreements for the individual entities, in particular for entities operating globally.

Table 17: Provider jurisdictions

Related undertaking	Provider jurisdiction	Number of CIFS	Number of key functions	Number of additional material intra-group outsourcing agreements
Allianz Austria (Elementar)	Austria	4	3	
	Belgium	5	-	-
	Germany	4	-	-
	India	1	-	
Allianz Benelux	Italy	2	-	-
	Luxembourg	3	-	
	Netherlands	72		
Allianz Bulgaria	Bulgaria	10	-	
	Croatia	1		
Allianz Croatia	Slovakia	1		
	Austria	1		
	Czech Republic	1		
Allianz Czechia	France	1		
		1		
	Germany	5		
Allianz France	France	5	-	
	Germany		-	
Allianz Germany	Germany	30	35	2
	Italy	1	-	
Allianz Global Corporate & Specialty (AGCS)	Germany	2	1	
	Great Britain	1	-	
	France	1	-	
	Germany	4	-	-
Allianz Global Life	Ireland	2	2	
	Italy	2	-	
	USA	1	-	
Allianz Greece	Germany	7	-	-
	Germany	1	-	-
Allianz Hungary	Hungary	28	-	-
	Slovenia	1	-	-
	France	4	-	-
	Germany	4	-	-
	Ireland	3	2	-
Allianz Italy	Italy	36	11	-
	Great Britain	7	-	-
	USA	1	-	
	Austria	2	-	-
	Belgium	2	-	-
	Czech Republic	2		
	Denmark	1		
	Egypt	1		
	France	44	3	
	Germany	15		
		1		
	Greece	1		
	Iran		-	
	Ireland	1	-	
	Italy	2	-	-
Allianz Partners	Jordan	1		
	Malta	2	-	
	Mauritius Several jurisdictions*: Austria, Belgium, Bulgaria, Croatia, Czech Republic, Denmark, Finland,	1		
	France, Germany, Greece, Hungary, Luxembourg, Netherlands, Poland, Portugal, Romania, Slovakia, Slovenia, Spain, Sweden, Great Britain	1		
	Several jurisdictions*: Spain, Sweden	1	-	
	Mexico	2		
	Netherlands	58	-	· · · · · · · · · · · · · · · · · · ·
	Pakistan	1		
	Palestinian Territories	1	-	
		1		

Related undertaking	Provider jurisdiction	Number of CIFS	Number of key functions	Number of additional material intra-group outsourcing agreements
	Poland	2	-	
	Portugal	1		-
	Romania	7	-	-
	Spain	1	-	-
	Sweden	1	-	-
	Switzerland	3	-	-
	United Arab Emirates	1	-	-
	Great Britain	5	-	-
	USA	4	-	-
	Yemen	1	-	-
	Hungary	2	-	-
Allianz Poland	Luxembourg	1	-	-
	Poland	46	-	-
Allianz Portugal	Spain	1	-	-
	Germany	5	1	-
Allianz Reinsurance (Allianz Re)	Great Britain	1	-	-
	USA	1	-	-
	Austria	4	-	-
	Romania	23	-	-
Allianz Romania (Tiriac)	Slovakia	1	-	-
	Spain	1	-	-
	United Arab Emirates	1	-	-
Allianz SE	Germany	3	-	-
	Czech Republic	3	-	-
Allianz Slovakia	Slovakia	4	-	-
	Germany	3	-	-
Allianz Spain (Seguros)	Spain	16	2	-
	Germany	1	-	-
Allianz UK	Great Britain	11	-	-
	France	47	-	-
	Germany	1		-
	Hong Kong	4	-	-
Euler Hermon	Italy	1	-	-
Euler Hermes	Luxembourg	-	1	-
	Poland	2	-	-
	Singapore	2	-	-
	Switzerland	2	-	-
Total		608	61	2

B.8 ANY OTHER INFORMATION

B.8.1 Assessment of the adequacy of the System of Governance

The Allianz Group's overall System of Governance is designed and aligned appropriately and proportionately to support the Allianz business model and its underlying risk strategy and risk profile. In particular, this relates to the operational and organizational set-up that enables an adequate risk management and effective controls within the Group and that takes into account steering mechanisms to manage the Group.

The review and evaluation of the adequacy of single elements as well as the entire System of Governance is subject to ongoing activities and measures, on Group and operating entity level. This covers not only a continuous improvement of the review process but also of the underlying process documentation, taking into account the principle of proportionality.

To monitor and evaluate the adequacy of the System of Governance and its elements, Allianz, thus, has further strengthened governance responsibilities including related controls across the Group and has also established a structured review process including an enhanced interaction with the Group's operating entities.

Based on the review of the System of Governance for 2017, the Board of Management of Allianz SE has no reason to believe that the overall governance framework of the Allianz Group, being subject to its assessment, is not adequately designed in relation to fulfil its objectives under the business and risk strategies. Irrespective of this, the System of Governance or individual elements of it are adjusted, if necessary.

B.8.2 Information on ORSA

Currently, Allianz has opted not to have a single ORSA document for both the Group level and the level of a subsidiary at the same time. However, related undertakings perform their own ORSA activities, if required by local regulators.

B.8.3 Other material information

All material information regarding the System of Governance has been addressed in the previous sections.

RISK PROFILE



At the Allianz Group, we measure and steer risk based on an approved internal model, under which we derive our risk capital from potential adverse developments of Own Funds. The resulting risk profile provides an overview of how risks are distributed over different risk categories, and determines the regulatory capital requirements in accordance with Solvency II.

With the exception of the Asset Management business segment, all business segments are exposed to the full range of risk categories stated. As mentioned earlier, the Asset Management business segment is predominantly exposed to operational and market risks and to a lesser extent to credit risk.

Solvency Capital Requirement per risk category

This section provides an overview of the overall risk profile, followed by more detailed descriptions of each corresponding risk category in the different subsections. Due to materiality considerations, our presentation approach in the sections on risk categories follows the internal model methodology. Nevertheless, statements regarding the characteristics of our business underlying the risk profile are also valid for standard-model components. The chapter "E. Capital Management" then addresses the differences between the internal model and the standard model for each risk category.

The following table gives an overview of the different risk categories contributing to the overall Group diversified risk (Solvency Capital Requirement, SCR) of Allianz Group.

Type of the underlying model applied	Components description	Corresponding section	31 December 2017	31 December 2016
	Market risk	Market risk	5,071,672	5,097,395
	Counterparty default risk	Credit risk	1,094,791	1,272,434
	Life underwriting risk	Underwriting risk	2,011,382	1,783,832
	Health underwriting risk	Underwriting risk	790,555	753,504
Risks from entities using the standard formula	Non-life underwriting risk	Underwriting risk	3,272,169	3,374,808
londa	Intangible asset risk		-	-
	Operational risk	Operational risk	766,231	754,390
	Loss-absorbing capacity of technical provisions		(654,655)	(602,878)
	Loss-absorbing capacity of deferred taxes		(1,045,160)	(946,082)
	IM – Market risk	Market risk	16,281,021	16,283,028
	IM – Underwriting risk	Underwriting risk	9,542,033	9,343,181
	IM – Business risk	Business risk	3,299,952	3,377,745
Risks from entities using the internal model (IM)	IM – Credit risk	Credit risk	5,351,370	6,827,166
(0-)	IM – Operational risk	Operational risk	3,624,327	3,901,390
	IM – Loss-absorbing capacity of deferred taxes		(4,545,029)	(4,664,284)
	IM – Capital buffer		1,049,276	1,322,752
Total undiversified components			45,909,934	47,878,380
Diversification; thereof:			(17,720,829)	(18,371,258)
Internal model diversification			(12,545,810)	(13,008,045)
Diversification from/within standard model	aggregation		(5,175,019)	(5,363,212)
Solvency Capital Requirement exclu	ding capital add-on		28,189,105	29,507,123
Capital add-ons already set			<u> </u>	-
Capital requirement for other financial sector	s (Non-insurance capital requirements), thereof:		4,447,007	4,425,048
Non-insurance capital requirements			2,223,503	2,212,524
Credit institutions, investment firms and fin managers, UCITS management companies	ancial institutions, alternative investment funds		1,735,921	1,758,837
Institutions for occupational retirement pro	visions		487,582	453,687
Capital requirement for non-controlled partici	pation requirements		373,066	-
Capital requirement for residual undertakings	5		-	
Minimum consolidated Group Solvency Capital Requirement			19,377,913	19,246,364
Solvency Capital Requirement for u	ndertakings under consolidated method		30,785,675	31,719,647
Solvency Capital Requirement for undertaking	gs included via D&A		2,531,058	2,860,513
Solvency Capital Requirement			33,316,733	34,580,160

Table 18: Solvency II Capital Requirement per risk category € thou

At the Group level, our overall risk profile shows a concentration of financial risks, i.e., market risk and credit risk. This is predominantly due to our investment of the premiums received from policyholders to back the claims from our insurance contracts. For further information on market and credit risks as well as concentrations within these risk categories and respective sub-risk types, please see sections "C.2 Market Risk" and "C.3 Credit Risk".

The figures for each component in the table above are given on a stand-alone basis, meaning they reflect the diversification effect within each risk category modeled (i.e. market, credit, underwriting, business, and operational risk) but do not comprise diversification effects across risk categories.

The drop in Solvency II Capital Requirement of \in 1,263,427 thou was mainly due to favorable capital market developments, specifical-

ly an increase in interest rates and a tightening of credit spreads. Management actions predominantly driven by M&A transactions increased the SCR, which was mostly offset by business evolution. The Minimum consolidated Group Solvency Capital Requirement (MCR) of the Group increased by € 131,549 thou over the same period.

The Allianz Group covers off-balance sheet positions in the internal credit risk model.

Liquidity risk is not shown in the table above; as it is determined outside the internal model and we do not hold any dedicated risk capital for it. See section "C.4 Liquidity Risk", for details.

For managing our risk profile, we apply an extensive stresstesting framework. Among other things, it comprises the following:

- Parametric stresses: A predefined shock of market variables (e.g., equity markets down by 30% or interest rates down by 50 basis points) is applied to all positions sensitive to that shock. Based on the stressed MVBS, the SCR is recalculated and the combined impact reflects the capitalization impact or sensitivity to certain movements.
- Historic stresses: Market movements observed during certain periods of stress (for example, the 2008 financial crisis) are simulated, along with their respective impacts on our capitalization.
- Reverse stress tests: This method is used to identify the level of severity of a particular kind of stress that is needed to meet a certain capitalization ratio.
- Monthly ad-hoc scenarios or event-driven scenarios: We use these scenarios to assess the impact of current developments and potential upcoming events.

Also, we perform regular stress tests making use of the internal model. The impacts of these analyses on sensitivity are described in the respective sections.

Entities of the Allianz Group have to properly manage their risks according to the limit framework. These risks are accumulated at the Group level and are subject to diversification effects. Only aggregate risks exceeding the Group's level of risk appetite are mitigated externally.

Finally, the avoidance of concentration risk in the asset portfolio is a key principle of the prudent person principle, which is explained in more detail below.

Prudent person principle

The Allianz Group invests in accordance with the prudent person principle (Article 132 of the Solvency II Directive). The implementation of the prudent person principle at the Allianz Group comprises two dimensions:

- All assets are invested so as to ensure the quality, security, liquidity, profitability, and availability of the investment portfolio as a whole. This also includes the requirement to structure the investment portfolio in a way appropriate to the nature and duration of insurance liabilities covered with these assets.
- The Allianz Group only invests in assets if it can properly identify, measure, monitor, manage, control, report, and appropriately integrate the involved risks in its solvency assessment. Before investing, Allianz also reviews the investment's consistency with

beneficiaries' and policyholders' interests and its impact on the quality, security, liquidity, profitability, and availability of the whole portfolio.

Diversification and correlation assumptions

Our internal model considers concentration, accumulation, and correlation effects when aggregating results at Group level. The resulting diversification reflects the fact that not all potential worst-case losses are likely to materialize at the same time. As we are an integrated financial services provider offering a variety of products across different business segments and geographic regions, diversification is key to our business model.

Diversification typically occurs when looking at combined risks that are not, or only partly, interdependent. Important diversification factors include regions (e.g. windstorm in Australia vs. windstorm in Germany), risk categories (e.g. market risk vs. underwriting risk), and subcategories within the same risk category (e.g. commercial vs. personal lines of property and casualty risk). Ultimately, diversification is driven by the specific features of the investment or insurance products in question and their respective risk exposures. For example, an operational risk event at an Australian entity can be considered to be highly independent of a change in credit spreads for a French government bond held by a German entity.

Where possible, we derive correlation parameters for each pair of market risks through statistical analysis of historical data, considering quarterly observations over more than a decade. In case historical data or other portfolio-specific observations are insufficient or not available, correlations are set by the Correlation Settings Committee, which combines the expertise of risk and business experts in a welldefined and controlled process. In general, when using expert judgment we set the correlation parameters to represent the joint movement of risks under adverse conditions. Based on these correlations, we use an industry-standard approach, the Gaussian copula, to determine the dependency structure of quantifiable sources of risk within the applied Monte Carlo simulation.

The overall Group diversification effect, which captures the diversification between risk categories, amounts to \in 17,720,829 thou (as shown in the table above).

Model changes in 2017

In 2017, our internal model was adjusted based on regulatory developments, validation of our model and assessment of its appropriateness as well as the feedbacks received during the ongoing consultations with regulators. For the sake of clarity, all model changes and the resulting impacts on our risk profile are calculated based on data as of 31 December 2016.

The net impact of model changes on the Group Solvency II Capital Requirement in 2017 was \in (82,036) thou. Behind this small net result were larger offsetting impacts. In particular, our risk capital increased due to a change in real world credit spread scenarios and stochastic cash flow models for selected life entities, which was offset by favorable changes for own pensions, the inclusion of negative interest rate scenarios, and various minor and immaterial model changes.

C.1 UNDERWRITING RISK

C.1.1 Underwriting risk Property-Casualty

Our Property-Casualty insurance businesses are exposed to premium risk related adverse developments in the current year's new and renewed business as well as to reserve risks related to the business in force.

There is no material underwriting risk transferred to specialpurpose vehicles.

C.1.1.1 PREMIUM RISK

As part of our Property-Casualty business operations, we receive premiums from our customers and provide insurance protection in return. Premium risk is the risk that actual claims for the current year's business develop adversely relative to expected claims ratios. Premium risk can be mitigated by reinsurance as well as by technical excellence in underwriting. Assessing risks as part of the underwriting process is a key element of our risk management framework. There are clear underwriting limits and restrictions which are defined centrally and are applied across the Group.

Premium risk is subdivided into three categories: natural catastrophe risk, man-made risk, and non-catastrophe risk.

RISK MEASUREMENT

Premium risk is estimated based on actuarial models that are used to derive loss distributions. Non-catastrophe risks are modeled using attritional loss models for frequency losses as well as frequency and severity models for large losses. Natural disasters, such as earthquakes, storms, and floods, represent a significant challenge for risk management due to their accumulation potential and occurrence volatility. For natural catastrophe risks, we use special modeling techniques which combine portfolio data (geographic location, characteristics of insured objects, and their values) with simulated natural disaster scenarios to estimate the magnitude and frequency of potential losses. Where such stochastic models do not exist, we use deterministic, scenario-based approaches to estimate potential losses. Similar approaches are used to evaluate risk concentrations for man-made catastrophes including losses from terrorism and industrial concentrations etc.

These loss distributions are then used within the internal model to calculate potential losses with a predefined confidence level of 99.5%.

CONCENTRATION OF RISKS

Our aim is to maintain a balanced risk profile and to avoid any disproportionately large risk concentrations or accumulations. Concentrations of non-market risks are monitored on a stand-alone basis (i.e. excluding diversification effects with other risk categories) using a global limit framework to avoid substantial losses from single events such as natural catastrophes or terror events. Entities of the Allianz Group have to properly manage their risks according to the central limit frameworks. Apart from the centrally defined limits, operating entities have local limits in place that take into account their individual business environments, leading to a limitation on risk accumulation. In addition, assessing risks as part of the underwriting process is a key element of our management framework. There are clear underwriting limits and restrictions which are defined centrally and are in place across the Group.

The risks are accumulated at Group level and evaluated on a diversified basis. Only aggregate risks exceeding the Group's risk appetite are mitigated externally, for example using reinsurance.

The top three perils contributing to the natural catastrophe risk as of 31 December 2017 were: windstorms in Europe, floods in Germany, and earthquakes in Australia.

MITIGATION OF RISKS

Excessive risks are mitigated by underwriting guidelines, exposure controls, and reinsurance agreements. These measures contribute to a limitation on risk accumulation, which are actively managed by the Allianz Group and our local operating entities. Reinsurance mitigation techniques are a standard element of our risk capital framework. Regular monitoring of selected accumulation including the mitigation effect of reinsurance contracts is part of the risk limit system.

RISK SENSITIVITY

In order to manage our risk exposure adequately, we perform selected stress scenario analyses for premium and reserve risk. A one-inten-years non-cat event, for example, would decrease our Solvency II capitalization ratio from 229% to 223%.

C.1.1.2 RESERVE RISK

Reserve risk represents the risk of adverse developments in bestestimate reserves over a one-year time horizon resulting from fluctuations in the timing and/or amount of claims settlement. We estimate and hold reserves for claims resulting from past events that have not yet been settled. In case of unexpected developments, we will experience a reserve gain or loss dependent on the assumptions applied for the estimate.

RISK MEASUREMENT

Similar to premium risk, reserve risk is calculated based on actuarial models. The reserve distributions derived are then used within the internal model to calculate potential losses based on a predefined confidence level of 99.5 %.

CONCENTRATION OF RISKS

There is no accumulation of reserve deviations comparable to premium risk from natural or man-made catastrophes. The accumulation of adverse reserve developments across our lines of business is included in our internal model. The volatility of reserves is aggregated across lines of business.

MITIGATION OF RISKS

In order to reduce the risk of unexpected reserve volatility, our operating entities constantly monitor the development of reserves for insurance claims on a line-of-business level. In addition, operating entities generally conduct annual reserve uncertainty analyses based on similar methods used for reserve risk calculations. The Allianz Group performs regular independent reviews of these analyses and Group representatives participate in the local reserve committee meetings.

RISK SENSITIVITY

In order to adequately manage our risk exposures we perform scenario analyses for reserve risk. A one-in-ten-years event, for example, would decrease our Solvency II capitalization ratio from 229% to 222%.

C.1.2 Underwriting risk Life/Health

Underwriting risks in our Life/Health operations (biometric risks) include mortality, disability, morbidity, and longevity risks. Mortality, disability, and morbidity risks are associated with the unexpected increase in the occurrence of death, disability, or medical claims. Longevity risk is the risk that the reserves covering life annuities and group pension products might not be sufficient due to longer life expectancies of the insured.

Life/Health underwriting risk arises from profitability being lower than expected. As profitability calculations are based on several parameters – such as historical loss information, assumptions on inflation, on mortality, or on morbidity – realized parameters may differ from the ones used for underwriting. For example, higher-thanexpected inflation may lead to higher medical claims in the future. However, beneficial deviations can also occur; for example, a lower morbidity rate than expected will most likely result in lower claims.

C.1.2.1 RISK MEASUREMENT

We measure risks within our internal model, distinguishing, where appropriate, between risks affecting the absolute level and trend development of the actuarial parameters assumptions as well as pandemic risk scenarios. Depending on the nature and complexity of the risk involved, our health business is represented in the internal model according to Property-Casualty or Life/Health calculation methods and is therefore included in the relevant Property-Casualty and Life/Health figures accordingly. However, most of our health business is attributable to the Life/Health business segment.

C.1.2.2 CONCENTRATION OF RISKS

Due to effective product design and the diversity of our products, there were no significant concentrations of underwriting risks within our Life/Health business segment.

C.1.2.3 MITIGATION OF RISKS

Excessive risks are mitigated by external reinsurance agreements. These measures help to limit risk accumulation and they are actively managed by the Allianz Group and its local operating entities. Reinsurance-mitigation techniques are a standard element of our risk capital framework.

In addition, assessing risks as part of the underwriting process is a key element of our risk management framework. Due to low materiality, there are no additional or aggregate non-market risk limits set for the Life/Health segment at this stage.

C.1.2.4 RISK SENSITIVITY

In order to adequately manage our risk exposure for longevity risk, we perform scenario analyses. A one-in-ten-years event, for example, would decrease our Solvency II capitalization ratio from 229% to 225%.

C.1.3 Business risk

Business risks include cost risks and policyholder behavior risks, and are mostly driven by the Life/Health business and to a lesser extent by the Property-Casualty business. Cost risks are associated with the risk that expenses incurred in administering policies are higher than expected or that new business volume decreases to a level that does not allow Allianz to absorb its fixed costs. Business risk is measured relative to baseline plans.

For the Life/Health business, policyholder behavior risks are risks related to the unpredictable, adverse behavior of policyholders in exercising their contractual options, including for example the early termination of contracts, surrenders, partial withdrawals, renewals, and annuity take-up options.

C.1.3.1 RISK MEASUREMENT

Assumptions on policyholder behavior are set in line with accepted actuarial methods and are based on own historical data where available. If there is no historical data, assumptions are based on industry data or expert judgment. This is then used as a basis to determine the economic impact of policyholder behavior under different scenarios within our internal model.

C.1.3.2 CONCENTRATION OF RISKS

Based on our assessments, the Allianz Group does not have material business risk concentrations.

C.1.3.3 MITIGATION OF RISKS

At the Group level, no material risk-mitigation techniques are used with regard to business risks.

C.1.3.4 RISK SENSITIVITY

In order to adequately manage our risk exposure to cost risk, we perform scenario analyses. A one-in-ten-years event, for example, would decrease our Solvency II capitalization ratio from 229% to 226%.

C.1.4 Results

For entities using the internal model, the underwriting risk comprises the two risk categories "IM underwriting risk" and "IM business risk," which together add up to the risk capital of \in 12,841,985 thou (before diversification with other risk categories). The underwriting risk for internal model entities consists of premium and reserve risks for nonlife business and biometric risks for Life/Health business.

The main drivers of underwriting risk are premium risk and reserve risk, followed by business risk and biometric risk for internal model entities. The standard formula components contribute the least.

For entities using the standard formula, the underwriting risk comprises the three risk modules "life underwriting risk", "health underwriting risk," and "non-life underwriting risk", which add up a risk capital of \in 6,074,106 thou (before diversification with other risk categories).

Due to the risk management practices in place, there are no concentrations regarding underwriting risk that could significantly affect the Allianz Group's solvency position.

C.2 MARKET RISK

As an inherent part of our insurance operations, we collect premiums from our policyholders and invest them in a wide variety of assets; the resulting investment portfolios back the future claims and benefits to our customers. In addition, we also invest shareholders' capital, which is required to support the business. Finally, we use derivatives, mostly to hedge our portfolio against adverse market movements (for example, protective puts) or to reduce our reinvestment risk (for example, by using forwards, swaps or swaptions). Asset / liability management (ALM) decisions are taken based on the internal model, considering both the risks and the returns on the financial market.

As the fair values of our investment portfolios and liabilities depend on changes on the financial markets, we are exposed to the risk of adverse financial market developments. The long-dated liabilities in our Life/Health business segment contribute to interest rate risk, in particular if they cannot be matched by available investments due to long maturities; in addition, we are also exposed to adverse changes in equity and real estate prices, credit spread levels, inflation, implied volatilities and currencies which might impact the value of our portfolios.

C.2.1 Risk measurement

To measure these market risks, real-world stochastic models for the relevant risk factors are calibrated using historical time series to generate possible future market developments. After the scenarios for all the risk factors are generated, the asset and liability positions are revalued under each scenario. The worst-case outcome of the sorted portfolio profit and loss distribution at a certain confidence level (99.5%) defines the market Value at Risk (VaR). For entities modelled using the standard formula, the market risk is based on aggregating the losses under defined standard formula shocks.

Further description of the methodology for the internal model and an overview of the standard formula can be found in the section "E.4 Differences between the Standard Formula and Any Internal Model Used".

C.2.2 Mitigation of risks

Strategic asset allocation benchmarks and risk limits, including financial VaR, stand-alone interest rate and equity sensitivity limits and foreign exchange exposure limits, are defined for the Group and the related undertaking. Limits are closely monitored and, if a breach occurs, countermeasures are implemented which may include the escalation and / or closing of positions. Furthermore, we have put in place standards for hedging activities due to exposure to fair-value options embedded in life insurance products. Finally, guidelines are provided by the Group regarding certain investments, new investment products and the use of derivatives. Compliance with these guidelines is controlled by the respective risk and controlling functions.

C.2.3 Concentration of risks

Given the debt and equity investments in our investment portfolio, there is the potential for risk concentrations related to individual issuers and segments, including equity, default and spread risk. Due to the long-dated liabilities in our Life/Health business segment, there is also the potential for a concentration to interest rate risk caused by an asset/liability mismatch, in particular if they cannot be matched by available investments due to long maturities.

C.2.4 Equity risk

The Group's insurance-focused operating entities may hold equity investments to diversify their portfolios and take advantage of expected long-term returns. Strategic asset allocation benchmarks and investment limits are used to manage and monitor these exposures. In addition, equity investments fall within the scope of the credit risk platform to avoid single-name risk concentrations. Risks from changes in equity prices are normally associated with decreasing share prices and increasing equity price volatilities. As stock markets also might increase, opportunities may arise from equity investments.

C.2.4.1 RISK SENSITIVITY

As of 31 December 2017, sensitivity analyses show that a decrease in equity markets by 30% would cause a drop in the Solvency II capital ratio from 229% to 223%.

C.2.5 Interest rate risk

Allianz is a liability-driven investor. If the duration of our assets is shorter than our liabilities, we may suffer an economic loss in a falling-rate environment as we reinvest maturing assets at lower rates prior to the maturity of liability contracts. This risk is higher for longdated life investment and savings products, with a significant part of the Life/Health business segment's interest rate risk coming from Western Europe, mainly from traditional life insurance products with guarantees. By contrast, opportunities may arise when interest rates increase. This may result in returns from reinvestments being higher than the rates guaranteed. Interest rate risk is managed within our asset / liability management process and controlled via interest rate sensitivity and duration mismatch limits for the Group and entities.

C.2.5.1 RISK SENSITIVITY

As of 31 December 2017, sensitivity analyses show that a decrease in interest rates by 50 basis points would cause a drop in the Solvency II capital ratio from 229% to 218%.

C.2.6 Credit spread risk

Fixed-income assets such as bonds may lose value if credit spreads widen. However, our risk appetite for credit spread risk takes into account the underlying economics of our business model: As a liability-driven investor, we typically hold fixed-income assets until maturity. This implies that short-term changes in market prices do not affect us. In our capacity as a long-term investor, this gives us the opportunity to invest in bonds yielding spreads over the risk-free return and earning this additional yield component.

C.2.6.1 RISK SENSITIVITY

As of 31 December 2017, sensitivity analyses show that an increase in credit spread of 50 basis points for government bonds would cause a drop in the Solvency II capital ratio from 229% to 221%.

C.2.7 Inflation risk

As an insurance company, we are exposed to changing inflation rates, predominantly due to our Non-life insurance obligations but also due to inflation-indexed internal pension obligations. Inflation assumptions are taken into account in our product development and pricing. However, unexpected inflation increases both future claims and expenses, leading to greater liabilities; conversely, if future inflation rates were to be lower than assumed, liabilities would be lower than anticipated. The risk of changing inflation rates is incorporated in our internal model.

C.2.8 Currency risk

Our operating entities typically invest in assets which are dominated in the same currency as their liabilities; however, some foreign currency exposures are allowed to support portfolio diversification and tactical investment decisions. Our largest exposure to foreign currency risk comes from our ownership of non-Euro entities: If the Euro strengthens, the Euro equivalent net asset value of our foreign subsidiaries will decline from a Group perspective; however, at the same time the capital requirements in Euro will decrease, partially mitigating the total impact on the Group capitalization. Based on our foreign exchange management limit framework, currency risk is monitored and managed at both the local and Group level.

C.2.8.1 RISK SENSITIVITY

As of 31 December 2017, sensitivity analyses show that a weakening of 10% of foreign currencies would cause a drop in the Solvency II capital ratio from 229% to 227%.

C.2.9 Real estate risk

Despite the risk of decreasing real estate values, real estate is a suitable addition to our investment portfolio due to good diversification benefits as well as to the contribution of relatively predictable, longterm cash flows.

The Group Investment Committee of Allianz has defined a framework for standard transactions for real estate equity and com-

mercial real estate loan investments. These standards outline diversification targets, minimum return hurdles, and other qualitative and quantitative requirements. All transactions that do not meet these standards or have a total investment volume (including costs) exceeding a defined threshold must be reviewed individually by Group Risk and other Group Center functions. In addition, all applicable limits must be met, in particular, limits set for the portfolio of an investing entity by the strategic asset allocation and its respective leeway as well as risk limits.

C.2.10 Results

The respective risk capital (before diversification with other risk categories allocated to market risk) amounts to \in 16,281,021 thou for entities using the internal model and \in 5,071,672 thou for entities using the standard formula. Main drivers are equity risk, interest rate risk, and credit spread risk.

C.3 CREDIT RISK

Credit risk is measured as the potential economic loss in the value of our portfolio that would result from either changes in the credit quality of our counterparties ("migration risk") or the inability or unwillingness of a counterparty to fulfill contractual obligations ("default risk").

The Group's credit risk profile comes from three sources: our investment portfolio, credit insurance business, and external reinsurance.

- Investment portfolio: Credit risk results from our investments in fixed-income instruments, loans, derivatives, cash positions, and receivables whose value may decrease depending on the credit quality of the obligor. However, losses due to credit events can be shared with the policyholder for certain life insurance products.
- Credit insurance: Credit risk arises from potential claim payments on limits granted by Euler Hermes to its policyholders. Euler Hermes insures its policyholders from credit risk associated with short-term trade credits advanced to clients of the policyholder. If the client of the policyholder is unable to meet its payment obligations, Euler Hermes indemnifies the loss to the policyholder.
- Reinsurance: Credit risk arises from potential losses from nonrecoverability of reinsurance receivables or due to default on benefits under in-force reinsurance treaties. Our reinsurance partners are carefully selected by a dedicated team. Besides focusing on companies with strong credit profiles, we may further require letters of credit, cash deposits, or other financial measures to further mitigate our exposure to credit risk.

C.3.1 Risk measurement

The internal credit risk capital model takes into account the major determinants of credit risk for each instrument, including exposure at default, rating, seniority, collateral, and maturity. Additional parameters assigned to obligors are migration probabilities and obligor asset correlations reflecting dependencies within the portfolio. Ratings are assigned to single obligors via an internal rating approach. It is based on long-term ratings from rating agencies, which are dynamically adjusted using market-implied ratings and the most recent qualitative information available.

The loss profile of a given portfolio is obtained through Monte Carlo simulation, taking into account interdependencies and exposure concentrations per obligor segment. The loss profiles are calculated at different levels of the Allianz Group, and then fed into the internal model at each level for further aggregation across sources of risk to derive diversified credit risk.

Our credit insurance portfolio is modelled by Euler Hermes based on a proprietary model component, which is a local adaptation of the central internal credit risk model. Euler Hermes' loss profile is integrated in the Group's internal credit risk model to capture the concentration and diversification effects.

C.3.2 Concentration of risks

Clearly defined processes ensure that exposure concentrations and limit utilizations are monitored and managed. The setting of country and obligor exposure limits from the Group's perspective (i.e. the maximum concentration limit) takes into account the Allianz Group's portfolio size and structure as well as our overall risk strategy.

Major exposure concentrations include sovereign and subsovereign issuers, supranationals, and financial institutions. The three most relevant exposures towards obligor groups are France, Italy, and Germany.

C.3.3 Mitigation of risks

Our long-term investment strategy to hold a well-diversified portfolio of investments through the cycle to maturity enables us to keep our portfolio stable even under adverse market conditions. It also gives us the opportunity to earn planned excess returns throughout the entire holding period of the investments.

To ensure effective credit risk management, credit VaR limits are derived from our internal risk capital framework, and rating bucket benchmarks are used to define our risk appetite for exposures in the lower investment grade and non-investment grade area.

Allianz uses the following risk mitigation techniques to mitigate counterparty risk arising from the following instruments:

Table 19: Risk mitigation techniques to mitigate counterparty risk

Instrument	Risk mitigation
Derivatives	Standards in general require all Allianz entities to ensure that remaining exposures after netting are collateralized.
Securities lending and repo transactions	Standards in general require all Allianz entities to ensure that remaining exposures after netting are collateralized.
Reinsurance agreements	We may require letters of credit, cash deposits, or other financial measures to further mitigate our exposure to credit risk.
Fixed-income instruments	Standards in general require investing predominantly in high-quality investments and limit highly concentrated portfolio exposures. Where reasonable, collateralized investments are chosen.

These risk mitigation techniques are considered within the calculation of the credit risk capital.

C.3.4 Risk sensitivities

The following table shows the sensitivities of credit risk under certain scenarios. The calculations are based on the internal credit risk model and show the sensitivities of credit risk to a deterioration of credit quality (measured by rating downgrades) and the decline of recovery rates in the event of a default (loss given default, LGD). The sensitivities are calculated by applying each scenario to all exposures individually while keeping all other parameters constant.

Table 20: Impact of selected credit scenarios on internal credit risk \in thou

c tiloù				
Pre-diversified	Credit Risk	Impact		
Base case	5,351,370			
Rating down one notch ¹	6,141,117	789,748	14.8%	
Rating down two notches	6,978,793	1,627,423	30.4%	
LGD up by 10%	5,726,065	374,696	7.0 %	

1_A notch is referred to rating sub-classes, such as "AA+", "AA", "AA-" at Standard & Poor's or "Aa1", "Aa2", "Aa3" at Moody's scale.

C.3.5 Results

The risk capital allocated to credit risk (before diversification with other risk categories) amounts to \in 1,094,791 thou for entities using the standard formula, and \in 5,351,370 thou for entities using the internal model.

C.4 LIQUIDITY RISK

Liquidity risk is defined as the risk that current or future payment obligations cannot be met or can only be met on the basis of adversely altered conditions. Liquidity risk can arise primarily if there are mismatches in the timing of cash in- and out-flows.

C.4.1 Risk measurement

Our related undertakings manage liquidity risk locally, using asset/ liability management systems designed to ensure that assets and liabilities are adequately matched. Local investment strategies particularly focus on the quality of investments and ensure a significant portion of liquid assets (e.g. high-rated government bonds or covered bonds) in the portfolios. In the course of liquidity planning, we reconcile liquidity sources (e.g. cash from investments and premiums) and liquidity needs (e.g. payments due to insurance claims and expenses) under a best-estimate plan, as well as under idiosyncratic and systemic adverse liquidity scenarios, to allow for a group-wide consistent view on liquidity risks. These analyses are performed at the related undertaking level and are monitored by the Group.

An identical liquidity stress-testing framework is applied to Allianz SE. Major contingent liquidity requirements include market risk scenarios for Allianz SE and its subsidiaries, non-availability of external capital markets, and reinsurance risk scenarios for Allianz SE.

In addition, the accumulated liquidity position of the cash pool managed by Allianz SE on behalf of the contributing entities (including Allianz SE) is monitored and forecast on a daily basis. It is subject to an absolute minimum strategic cushion amount and an absolute minimum target liquidity amount, while the strategic liquidity planning for Allianz SE over time horizons of 12 months and three years is reported to the Board of Management regularly and is subject to an absolute minimum target level.

C.4.2 Concentration of risks

Liquidity risk is managed locally and there are no major concentrations on Group level. Furthermore, for Allianz SE a number of different external and internal liquidity sources are available to ensure sufficient liquidity when facing extreme idiosyncratic and systemic liquidity shocks.

C.4.3 Mitigation of risks

In the event that a limit breach occurred under at least one scenario defined in the liquidity risk management framework, mitigation measures have to be prepared and submitted to the Group. Depending on the size of the liquidity gap, different escalation levels are in place which may require risk committees to be involved.

C.4.4 Risk sensitivities

As part of the liquidity risk framework, every insurance legal entity in scope including Allianz SE is required to submit a liquidity risk report to the Group on a quarterly basis. Key features comprise a roll-out of cash inflows and outflows over different time horizons, an assessment of available countermeasures including the sale of liquid assets, the application of various stress scenarios (both idiosyncratic and market-wide ones, e.g., premium, claim, and market stresses), and an aggregation using KPIs such as the liquidity intensity ratio. Thresholds for warning levels and limit breaches ensure that Group management is able to quickly assess the liquidity situation of insurance legal entities under current and hypothetical aggravated market conditions (reflected by the stress scenarios). As of 31 December 2017, only one entity showed a limit breach, for which remediation measures are being analyzed.

C.4.5 Expected profit included in future premiums (EPIFP)

The expected profit included in future premiums amounted to \notin 13,072,844 thou.

C.5 OPERATIONAL RISK

Operational risks represent losses resulting from inadequate or failed internal processes and can stem from a wide variety of sources. Examples:

- "Clients, Products & Business Practices": Here, potential losses can result from a failure to meet a professional obligation or from the design of a product. Examples include misselling, noncompliance with internal or external requirements related to products, anti-trust behavior, data protection, sanctions and embargoes, etc. These losses tend to be of a lower frequency but with a potentially high financial impact.
- "Execution, Delivery and Process Management": Potential losses in this category can arise from transaction or process management failures. Examples include interest and penalties from nonpayment or underpayment of taxes or losses associated with broker and agent distribution processes. These losses tend to be of a relatively higher frequency but with a low financial impact (although single large loss events can occur).
- Other operational risks include, for example, internal or external fraud, financial misstatement risk, a breach of cyber security causing business disruption or fines, a potential failure at our outsourcing partners causing a disruption to our working environment, etc.

The operational risk capital of the Group is mainly affected by the risk of potential losses within the areas of "Clients, Products & Business Practices" and "Execution, Delivery and Process Management".

C.5.1 Risk measurement

Operational risk capital is calculated using a scenario-based approach based on expert judgment as well as internal and external operational loss data. Estimates of frequency and severity of potential loss events for each material operational risk category are calculated and used as a basis for our internal model calibration.

Allianz has developed a consistent operational risk management framework, which is applied across the Group and focuses on the early recognition and proactive management of material operational risks. The framework defines roles and responsibilities as well as management processes and methods: Local risk managers, in their capacity as the "second line of defense", identify and evaluate relevant operational risks and control weaknesses via a dialogue with the "first line of defense", report operational risk events in a central database, and ensure that the framework is implemented in their respective related undertaking.

C.5.2 Concentration of risks

The operational risk concentrations are managed according to our operational risk management and compliance frameworks.

The largest risk capital contributors (more than 80%) are the "Basel Event" type categories: "Clients, Products, and Business Practices" and "Execution, Delivery, and Process Management". With regard to the largest category "Clients, Products, and Business Practices" (which contributes approximately two-thirds), the key external drivers are still increasing regulations and the enforcement of new laws. Internal drivers reflect changes in internal processes, including a higher reliance on digital processes. These drivers are considered in the local scenario analysis parameters.

C.5.3 Mitigation of risks

This framework triggers specific mitigating control programs. For example, compliance risks are addressed via written policies and dedicated compliance programs monitored by the Group Compliance function at Allianz SE. The risk of financial misstatement is mitigated by a system of internal controls covering financial reporting. Outsourcing risks are covered by an Outsourcing Policy, Service Level Agreements and Business Continuity and Crisis Management programs to protect critical business functions from these events. Cyber risks are mitigated through investments in cyber security and a variety of ongoing control activities.

C.5.4 Risk sensitivity

Sensitivities including estimates of frequency and severity to material operational risk events are calculated based on scenarios. These scenarios are used as the basis for our internal model calibration.

C.5.5 Results

The risk capital allocated to operational risk (before diversification with other risk categories) amounted to \in 3,624,327 thou for entities using the internal model, and \in 766,231 thou for entities using the standard formula.

C.6 OTHER MATERIAL RISKS

There are certain risks that are not adequately addressed or mitigated by additional capital and are therefore not considered in the internal model. For the identification, analysis, assessment, monitoring, and management of these risks, we also use a systematic approach, in which risk assessment is generally based on qualitative criteria or scenario analyses. The most important of these other risks are strategic, liquidity, and reputational risk.

C.6.1 Strategic risk

Strategic risk is the risk of a decrease in the company's value arising from the adverse management decisions on business strategies and their implementation.

C.6.1.1 RISK MEASUREMENT AND MITIGATION

Strategic risks are identified and evaluated as part of the Group's Top Risk Assessment process, and discussed in various Board of Management-level committees (e.g. Group Finance and Risk Committee). We also monitor market and competitive conditions, capital market requirements, regulatory conditions, etc., to decide if strategic adjustments are necessary.

The most important strategic risks are directly addressed through Allianz's Renewal Agenda, which focuses on True Customer Centricity, Digital by Default, Technical Excellence, Growth Engines, and Inclusive Meritocracy. Progress on mitigating strategic risks and towards meeting the Renewal Agenda objectives is monitored and evaluated as part of the Strategic and Planning Dialogues between Allianz Group and the related undertakings.

C.6.2 Reputational risk

Allianz's reputation as a well-respected and socially aware provider of financial services is influenced by our behavior in a range of areas such as product quality, corporate governance, financial performance, customer service, employee relations, intellectual capital, and corporate responsibility.

Reputational risk is the risk of an unexpected drop in the value of the Allianz SE share price, the value of the in-force business, or the value of future business caused by a decline in our reputation assessed by external stakeholders.

C.6.2.1 RISK MEASUREMENT AND MITIGATION

With the support of Group Communications and Corporate Responsibility (GCORE), Group Compliance, and the ESG Office¹, Group Risk defines sensitive business areas and applicable risk guidelines that are mandatory for all related undertakings in the Allianz Group. All Group and local functions affected cooperate in the identification of

1_The Allianz Environmental, Social, Governance (ESG) Board and the ESG office are constituted as advisor to the Board of Management of Allianz SE and will further elevate environmental, social, and governance aspects in corporate governance and decision-making processes at the Allianz Group. reputational risk. GCORE is responsible for the risk assessment, which is based on a group-wide methodology. Since 2015 Allianz has embedded conduct risk triggers for fair products and services into the reputational risk management process.

The identification and assessment of reputational risks are part of a yearly Top Risk Assessment, during which senior management also decides on a risk management strategy and related actions. This is supplemented by quarterly updates. In addition, reputational risk is managed on a case-by-case basis. Single cases with a potential impact on other related undertakings or the Group have to be reported to the Allianz Group for pre-approval.

C.6.3 Intra-group transactions

For further information on significant intra-group transactions, please refer to the section "A.1.4.3 Relevant transactions within the Group".

In summary, management holds the view that the various types of intra-group financial transactions are essential for the Group's business model, as they allow the Group to take advantage of economies of scale, including the fungibility of resources and risk diversification. Based on our assessment, management has concluded that with respect to intra-group financial transactions, an appropriate governance structure and risk management system is in place.

However, management acknowledges that intra-group transactions add to the Group's complexity and to internal interconnectedness and seeks to avoid unnecessary intra-group transactions. All such transactions are subject to strict limits and approval requirements.

Against this background, management currently sees no need for additional actions beyond those that have already been initiated.

C.7 ANY OTHER INFORMATION

C.7.1 Significant risk concentration at the Group level

As mentioned above, financial risk is the strongest factor in our risk profile, and it is driven by our investments and their interaction with the insurance liabilities they are backing. Most of our investment portfolio therefore consists of fixed-income instruments. A breakdown of our fixed-income investments is provided in the table below.

Table 21: Rating distribution of Allianz Group's fixed-income portfolio¹ – fair value

€ thou								
Type of issuer (As of 31 December 2017)	Government/ agency	Covered bond	Corporate	Banks	ABS/MBS	Short-term loan	Other	Total
AAA	42,795,349	54,962,378	2,004,663	1,702,789	16,922,467	45,983	4,359	118,437,988
AA	93,353,744	15,809,741	21,726,646	4,355,858	2,930,981	871,452	32,784	139,081,206
A	19,389,421	9,827,014	56,142,814	15,735,841	1,114,839	383,914	358,409	102,952,252
BBB	47,690,050	2,335,389	100,202,147	7,312,688	432,454	447,298	273,510	158,693,536
BB	5,412,988	15,156	5,018,545	729,317	54,057	220,918	40,899	11,491,880
В	2,789,016	-	1,032,657	129,815	76,302	7,442	-	4,035,232
ССС	1,473	-	250,593	7,184	63,342	994	-	323,586
СС	-	-	-	159	75,599	-	-	75,758
С	-	-	3,134	-	19,725	-	-	22,859
D	-	-	7,387	-	21,746	-	-	29,133
Not rated	2,121,619	60,577	9,233,627	586,059	8,241	1,076,009	4,887,732	17,973,864
Total	213,553,660	83,010,255	195,622,213	30,559,710	21,719,753	3,054,010	5,597,693	553,117,294

1_In accordance with the Allianz Group's Annual Report 2017, figures stated include investments of Banking and Asset Management. Table excludes private loans. Stated market values include investments not in scope of the Solvency II framework.

C.7.2 Other material information

All material information regarding the risk profile has been addressed in the previous sections.

VALUATION FOR SOLVENCY PURPOSES



SCOPE OF CONSOLIDATION

The Solvency II Directive is applicable to direct life and non-life insurance undertakings as well as reinsurance undertakings which are established in the European Economic Area (EEA)¹ or which wish to become established here. A (re)insurance undertaking, in this context, is defined as a direct life or non-life (re)insurance undertaking which has received authorization from the supervisory authorities of the home member state.

Market value balance sheet (MVBS) and Own Funds information has to be collected for both Solo and for Group regulatory reporting. All (re)insurance undertakings within the EEA which are subject to regulatory Solvency II reporting have to provide a Solo MVBS as well as Solo Own Funds in order to fulfil their Solo regulatory reporting requirements. In addition, the Allianz Group has to compile a consolidated Group MVBS and Group Own Funds in order to fulfil the regulatory reporting requirements for the Group. In order to achieve full coverage for the Group, it is required to also collect MVBS and Own Funds information from entities which are not subject to regulations under Solvency II, in addition to the MVBS and Own Funds data delivered by regulated EEA (re)insurers. This means that the Group consists of:

- a) (Re)insurance undertakings within the EEA, (re)insurance undertakings outside the EEA with material impact on the Group Solvency, and (re)insurance as well as intermediate holdings which are included in the Group MVBS and Group Own Funds with full granular MVBS and Own Funds.
- b) Selected non-EEA (re)insurers which are included in the Group Own Funds with their Own Funds via the deduction and aggregation method. In the MVBS, these entities are represented through the participation value according to the equity method (i.e., the proportionate shareholders' equity net of goodwill and other intangible assets) as reported by the respective parent entity.
- c) Selected non-EEA (re)insurers, which are included with "bookvalue deduction" (at Group level) as described in Article 229 of the Solvency II Directive.
- d) Financial and credit institutions as well as institutions for occupational retirement provision which are included in the Group Own Funds with their Own Funds according to the applicable sectoral regime (e.g. Basel III for banks). In the MVBS, these entities are represented through the participation value according to the equity method (i.e., the proportionate shareholders' equity net of goodwill and other intangible assets) as reported by the respective parent entity.
- e) Selected service entities which are represented through the participation value according to the equity method (i.e., the proportionate shareholders' equity net of goodwill and other intangible assets) as reported by their respective parent entity.
- f) Private equity investments, which are included with a participation value at fair value as reported by their respective parent entity.

g) Non-regulated subsidiaries of the above-mentioned entities are generally included into the Group MVBS and the Group Own Funds following the respective treatment of their parent entity.

Undertakings under a) that are included in the Group MVBS and the Group Own Funds with granular data as described above are included according to the accounting consolidation method as defined by the Solvency II framework. The accounting consolidation method comprises an elimination of intra-group transactions between those entities.

Undertakings included in b) and d) are not subject to intra-group elimination, as the unconsolidated Own Funds from other financial sector and the Own Funds from undertakings included via the deduction and aggregation method have been submitted to the respective national supervisor and thus have legal authority.

Likewise, intra-group elimination is also not applied to entities included in c), e) and f). Entities included in g) follow the treatment of the respective parent entity with regard to intra-group elimination.

The bases, methods, and main assumptions used at the Group level for the valuation for Solvency purposes of the Group's assets, technical provisions and other liabilities do not differ materially from those used by any of its subsidiaries for the valuation for solvency purposes.

For some undertakings, the method of inclusion in the Group MVBS changed in 2017, compared to 2016, which only had an immaterial impact on the Group MVBS excess of assets over liabilities.

RECONCILIATION OF DIFFERENCES BETWEEN IFRS AND MVBS

In order to compare IFRS and MVBS figures, the published IFRS data of the Allianz Group first needs to be remapped to the MVBS line item structure (see column "IFRS re-mapped to MVBS line items") and, in a second step, is adjusted for the different scope of fully consolidated entities in the consolidated MVBS (see column "IFRS adjusted for MVBS scope").

The second step also includes an adjustment with regard to the intra-group transactions in IFRS. In the MVBS, only intra-group transactions between fully consolidated entities are eliminated. In order to compare IFRS and MVBS figures, the intra-group relationships are only eliminated in the IFRS comparison figures for entities that are fully consolidated in the MVBS.

The following table provides an overview of the reconciliation from "IFRS re-mapped to MVBS line items" via "IFRS adjusted for MVBS scope" to "MVBS". The column "IFRS adjusted for MVBS scope" provides the basis for the comparison of IFRS and MVBS figures in the subsequent sections.

¹_The EEA comprises the European Union plus Iceland, Norway and Liechtenstein. Switzerland is not part of the EEA.

Table 22: Reconciliation between IFRS and Solvency II

€ thou

As of 31 December 2017	IFRS re-mapped to MVBS line items	Adjustment for scope ¹	IFRS adjusted for MVBS scope ¹	Valuation difference	MVBS
1. Goodwill	11,847,518	(8,232,126)	3,615,391	(3,615,391)	-
2. Deferred acquisition costs	23,184,135	(6,377,706)	16,806,429	(16,806,429)	-
3. Intangible assets	4,200,561	(898,829)	3,301,732	(3,301,732)	-
4. Deferred tax assets	930,744	(152,978)	777,765	384,075	1,161,841
5. Pension benefit surplus	197,875	(2,300)	195,575	-	195,575
6. Property, plant and equipment held for own use	3,190,903	(617,795)	2,573,109	2,612,962	5,186,070
7. Investments (other than assets held for index-linked and unit-linked contracts)	618,799,404	(93,699,029)	525,100,376	7,622,734	532,723,110
7.1 Property (other than for own use)	15,309,518	(2,760,503)	12,549,015	6,469,349	19,018,364
7.2 Holdings in related undertakings, including participations	8,640,611	23,660,969	32,301,580	(11,060,876)	21,240,704
7.3 Equities	47,312,504	(1,113,696)	46,198,809	3	46,198,812
7.3.1 Equities – listed	37,737,191	(881,487)	36,855,704	3	36,855,707
7.3.2 Equities – unlisted	9,575,313	(232,208)	9,343,105	1	9,343,105
7.4 Bonds	519,437,142	(107,655,702)	411,781,440	11,966,658	423,748,097
7.4.1 Government bonds	213,489,391	(27,248,334)	186,241,058	2,795,146	189,036,204
7.4.2 Corporate bonds	284,024,289	(67,478,751)	216,545,537	9,170,182	225,715,719
7.4.3 Structured notes	176,186		176,186		176,186
7.4.4 Collateralized securities	21,747,276	(12,928,617)	8,818,659	1,330	8,819,989
7.5 Collective investments undertakings	20,952,266	(2,615,518)	18,336,748	247,589	18,584,337
7.6 Derivatives	3,109,836	(1,257,362)	1,852,474	(1)	1,852,473
	3,428,362	(1,728,668)	1,699,694	12	1,699,706
7.7 Deposits other than cash equivalents 7.8 Other investments	609,166	(1,728,508)	380,617	12	380,617
8. Assets held for index-linked and unit-linked contracts	119,140,995		89,075,988		89,075,988
9. Loans and mortgages	48,051,818	(30,065,007) (12,539,908)	35,511,910	2,807,471	38,319,381
9.1 Loans on policies	2,614,180	(478,190)	2,135,990	251,184	2,387,174
9.2 Loans and mortgages to individuals 9.3 Other loans and mortgages	20,462,809	(2,111,092) (9,950,627)	18,351,717	1,836,092	20,187,809
10. Reinsurance recoverables from:	16,324,242		11,485,279		9,455,973
10. Non-life and health similar to non-life	11,097,721	(4,838,963) (729,887)	10,367,834	(2,029,306) (2,026,336)	8,341,498
10.1 Non-life excluding health	10,520,435	(728,654)	9,791,780	(1,923,250)	7,868,531
10.1.2 Health similar to non-life	577,286				
		(1,233)	576,053	(103,087)	472,967
10.2 Life and health similar to life, excluding health and index-linked and unit-linked 10.2.1 Health similar to life	5,225,794	(4,109,075)	1,116,719	41,135	1,157,854
	214,643 5,011,152	(603)	214,039	28,989	243,029 914,825
10.2.2 Life excluding health and index-linked and unit-linked 10.3 Life index-linked and unit-linked	727		726		-
11. Deposits to cedants		(1)		(44,104)	(43,378)
12. Insurance and intermediaries receivables	835,981 11,586,385	3,548,705 (631,885)	4,384,686	(2,807,403)	4,826,887 8,147,098
13. Reinsurance receivables				(11,021)	
	817,543	(203,612)	613,931		602,910
14. Receivables (trade, not insurance)	8,789,624	(1,090,954)	/,698,670	(195,216)	7,503,455
15. Own shares (held directly)				262,272	262,272
16. Amounts due in respect of own fund items or initial fund called up but not yet paid in	17 100 457	(7.441.255)	- 0.661.202	- 127	0 4 41 4 20
17. Cash and cash equivalents	17,122,657	(7,461,355)	9,661,302	(100 5(4)	9,661,439
18. Any other assets, not elsewhere shown	16,228,788	(15,296,253)	932,535	(108,566)	823,969
Total assets	901,249,174	(178,559,995)	722,689,180	(14,743,212)	707,945,967
19. Technical provisions – non-life	79,637,194	(2,536,613)	77,100,581	(9,502,901)	67,597,680
19.1 Technical provisions – non-life (excluding health)	73,594,850	(2,407,968)	71,186,882	(7,722,474)	63,464,408
19.2 Technical provisions – health (similar to non-life)	6,042,344	(128,644)	5,913,699	(1,780,427)	4,133,272
20. Technical provisions – life (excl. index-linked and unit-linked)	536,905,626	(115,822,062)	421,083,564	(18,016,507)	403,067,057
20.1 Technical provisions – health (similar to life)	38,781,498	(122,167)	38,659,331	(96,820)	38,562,511
20.2 Technical provisions – life (excl. health, index-linked and unit-linked)	498,124,127	(115,699,895)	382,424,232	(17,919,687)	364,504,546
21. Technical provisions – index-linked and unit-linked	120,653,507	(30,855,163)	89,798,344	(986,891)	88,811,454
22. Other technical provisions	477,859	-	477,859	(477,859)	-
Total technical provisions	737,674,185	(149,213,837)	588,460,348	(28,984,158)	559,476,190

	IFRS				
	re-mapped to	Adjustment for	IFRS adjusted for	Valuation	
As of 31 December 2017	MVBS line items	scope1	MVBS scope ¹	difference	MVBS
23. Contingent liabilities	-	-	-	201,612	201,612
24. Provisions other than technical provisions	5,405,543	(1,264,844)	4,140,699	(4,276)	4,136,423
25. Pension benefit obligations	9,409,929	(118,739)	9,291,190	(2)	9,291,189
26. Deposits from reinsurers	2,024,818	(28,284)	1,996,534	56,231	2,052,765
27. Deferred tax liabilities	4,906,487	(763,137)	4,143,351	5,008,672	9,152,023
28. Derivatives	1,274,993	(704,571)	570,421	1	570,422
29. Debts owed to credit institutions	4,955,610	(2,923,130)	2,032,479	3,363	2,035,842
30. Financial liabilities other than debts owed to credit institutions	17,454,356	(5,659,108)	11,795,248	493,064	12,288,312
31. Insurance and intermediaries payables	6,459,911	(681,665)	5,778,246	(1,821,890)	3,956,356
32. Reinsurance payables	1,317,343	(326,453)	990,890	(84,811)	906,079
33. Payables (trade, not insurance)	3,887,196	(496,886)	3,390,310	(6,813)	3,383,497
34. Subordinated liabilities	13,295,471	-	13,295,471	416,069	13,711,540
34.1 Subordinated liabilities not in BOF		-	-	-	-
34.2 Subordinated liabilities in BOF	13,295,471	-	13,295,471	416,069	13,711,540
35. Any other liabilities, not elsewhere shown	24,581,403	(16,379,339)	8,202,064	(97,498)	8,104,565
Total other liabilities	94,973,060	(29,346,157)	65,626,903	4,163,723	69,790,625
Total liabilities	832,647,245	(178,559,995)	654,087,251	(24,820,435)	629,266,816
Excess of assets over liabilities	68,601,929	-	68,601,929	10,077,223	78,679,152
1 JERS data adjusted for scope of MVRS delivering entities					

1_IFRS data adjusted for scope of MVBS delivering entities.

On the following pages, the differences between IFRS values adjusted for the MVBS scope and MVBS values are explained further for each line item.

There were no changes made to the recognition and valuation bases or main estimations used for the valuation of assets, technical provisions, and other liabilities during the reporting period.

D.1 ASSETS

The asset classes described are the same as used in the MVBS. The aggregation is based on the nature and function of assets and their materiality for solvency purposes. Unless stated otherwise, only valuation differences between "IFRS adjusted for MVBS scope" and "MVBS" values are discussed in this section.

D.1.1 Goodwill

Goodwill is an intangible asset that arises as the result of a business combination and which represents the economic value of assets that cannot be individually identified or separately recognized in a business combination.

Goodwill is not recognizable in the MVBS. Under IFRS, goodwill acquired in a business combination is recognized in the consolidated financial statements. Therefore, the difference relates to goodwill recognized in IFRS while no goodwill is recognized in the MVBS.

D.1.2 Deferred acquisition costs

Under IFRS, deferred acquisition costs are costs that vary with and are directly related to the acquisition and renewal of insurance contracts and investment contracts with discretionary participation features, relating to the unexpired periods of risks. Acquisition costs are deferred when it is probable that they will be recovered.

Cash flows relating to deferred acquisition costs are included in the best estimate of the technical provisions in the MVBS and are not recognized separately on the asset side. Therefore, in contrast to IFRS, the MVBS does not contain an asset for deferred acquisition costs. For further details, please refer to the section "D.2 Technical Provisions".

D.1.3 Intangible assets

This line item includes intangible assets other than goodwill. Intangible assets are non-monetary assets without physical substance. They are only recognized in the MVBS when they are separable and there is evidence of exchange transactions for the same or similar assets, indicating it is saleable in the market place. They are measured at fair value with their market price.

Under IFRS, intangible assets are recognized when the criteria according to IAS 38 are met and measured at amortized cost. The difference between IFRS and MVBS relates to intangible assets being recognized in IFRS, while they are not recognized in the MVBS.

D.1.4 Deferred tax assets

Deferred tax assets are the amounts of income tax recoverable in future periods which result from deductible temporary differences, carry-forward of unused tax losses, and tax credits.

Deferred taxes – except deferred tax assets arising from the carry-forward of unused tax losses or unused tax credits – are valued on the basis of the difference between the values ascribed to assets and liabilities recognized and valued in accordance with the Solvency II Directive, on the one hand, and the values ascribed to assets and liabilities as recognized and valued for tax purposes on the other hand.

The Allianz Group calculates deferred taxes on temporary differences reported in the MVBS by summing up deferred taxes under IFRS, according to IAS 12, and deferred taxes on revaluations with regard to the respective balance sheet items in the MVBS. This delivers deferred taxes on Solvency II values compared to the respective tax base.

Temporary differences between the Solvency II value of assets and liabilities and their corresponding tax base as defined in IAS 12 are assessed consistently on a single-asset or liability basis. The deferred tax calculation takes into account the tax regulations specific to particular assets and liabilities in the applicable tax regime.

The tax rates used in the calculation of the Allianz Group's deferred taxes are the applicable national tax rates. Changes to tax rates in Argentina, Belgium, France, Portugal, Turkey, and the United States that have been adopted by 31 December 2017 are taken into account by extraordinary tax expenses of \in 344,170 thou. Material effects resulted from the United States amounting to \in (215,932) thou and Belgium amounting to \in (145,155) thou.

Deferred tax assets and liabilities are offset, if they relate to income taxes levied by the same taxation authority on the same taxable entity with same maturity, and if a legally enforceable right exists to set off income tax assets against income tax liabilities.

Deferred tax assets and liabilities are not discounted.

Deferred tax assets are recognized only to the extent it is probable that sufficient future taxable income will be available for their realization. Assessment requires the use of judgment regarding assumptions related to estimated future taxable profits. This includes the nature and amounts of taxable future profits, the periods in which those profits are expected to occur, the periods in which the reversal of the deductible temporary differences for which deferred taxes have been recognized are expected to occur, and the availability of tax planning opportunities.

Recognition and realizability of deferred tax assets in the MVBS are determined and evaluated by qualified local tax and financial professionals. To ensure consistency and reliability of the recoverability assessment process, group-wide policies and procedures have been designed in accordance with IAS 12. Forecasts for operating results are based upon approved business plans, which are themselves subject to a well-defined and controlled process. As a matter of policy, particularly strong evidence to support the recognition of deferred tax assets is required if an entity has suffered a loss in either the current or preceding period.

The difference in deferred tax assets of \in 384,075 thou in MVBS compared to IFRS largely results from revaluation adjustments of tax deductible goodwill of \in 345,609 thou and deferred acquisition costs of \in 162,531 thou. At the same time deferred taxes on investments are reduced by \in 188,287 thou and on insurance assets and liabilities by \in 250,342 thou. In addition, deferred tax assets of \in 275,560 thou recognized under IFRS at the level of a tax-transparent entity which is

classified as entity in other financial sectors under Solvency II, are shown at the level of the holder in the MVBS.

The total amount of deferred tax assets of \in 1,161,841 thou in MVBS relates to temporary differences between the tax basis and the respective value in the MVBS concerning mid- to long-term balance sheet items (especially pensions, insurance assets and liabilities, available-for-sale investments, and tax-deductible goodwill) as well as to tax loss carry-forwards, which are expected to be reversed over a mid- to long-term period.

For tax losses carried forward of $\leq 2,684,250$ thou, deferred tax assets of $\leq 736,500$ thou were not recognized under IFRS because it is not probable that future taxable profit will be available. According to tax legislation, an amount of $\leq 2,353,445$ thou of these tax losses may be carried forward indefinitely and in unlimited amounts, whereas another $\leq 330,805$ thou will expire over the next 20 years if not utilized.

In addition to IFRS, deferred tax assets not recognized in the MVBS amounted to \in 7,982 thou for domestic temporary differences.

D.1.5 Pension benefit surplus

Pension benefit obligations include net obligations related to the employee pension schemes. The pension benefit surplus is the net surplus related to the employee pension schemes, if applicable according to the pension schemes. Post-employment benefits refer to employee benefits other than termination benefits payable after completion of employment. Post-employment benefits are classified as either defined contribution or defined benefit plans. The pension benefit surplus is valued in line with IAS 19.

There is no difference between IFRS and MVBS values.

For more information on pension benefit obligations, please refer to the section "D.3.3 Pension benefit obligation".

D.1.6 Property, plant and equipment held for own use

Property, plant and equipment held for own use includes tangible assets which are intended for permanent use and property held by the Group for own use. It also includes property for own use under construction. Property, plant and equipment held for own use is measured at fair value in the MVBS.

The fair value is determined primarily using the income approach or, in some cases, the market approach using market prices of comparable assets in markets that are not active. Fair values are either calculated internally and validated by external experts or derived from expert appraisals with internal controls in place to monitor these valuations.

The difference between IFRS and MVBS values is due to the different measurement basis. Property, plant and equipment held for own use is measured at amortized cost under IFRS while it is shown at fair value in the MVBS.

D.1.7 Investments (other than assets held for index-linked and unit-linked funds)

Investments are measured at fair value for Solvency II purposes. When quoted prices in active markets are available for the valuation of investments, those prices are used for the measurement under Solvency II. An active market thereby follows the definition of IFRS 13, where an active market is a market in which transactions for the asset or liability take place with sufficient frequency and volume to provide pricing information on an ongoing basis. An active market is a market where all of the following conditions exist:

- The items traded within the market are homogeneous,
- willing buyers and sellers can normally be found at any time, and
- prices are available to the public.

If quoted prices in active markets for the investments are not available, other valuation methods are used. These valuation techniques are consistent with the valuation techniques listed in IFRS 13 and in the Solvency II guidance and include the following:

- Market approach: Prices and other relevant information generated by market transactions involving identical or comparable assets or liabilities.
- Cost approach: Amount that would currently be required to replace the service capacity of an asset (replacement cost).
- Income approach: Conversion of future amounts such as cash flows or income to a single current amount (present value technique).

In each MVBS line relating to investments, the valuation techniques used are described.

In general, our subsidiaries assume responsibility for assessing the fair values of assets and liabilities in keeping with Group guidelines. Estimates and assumptions are particularly significant when determining the fair value of financial instruments for which at least one significant input is not based on observable market data. The availability of market information is determined by the relative trading levels of identical or similar instruments in the market, with emphasis placed on information that represents actual market activity or binding quotations from brokers or dealers.

The degree of judgment used in measuring the fair value of financial instruments closely correlates with the level of non-market observable inputs. The Allianz Group uses a maximum of observable inputs and a minimum of non-market observable inputs to measure fair value. Observability of input parameters is influenced by various factors such as the type of financial instrument, whether a market is established for the particular instrument, specific transaction characteristics, liquidity, and general market conditions. If the fair value cannot be measured reliably, amortized cost is used as a proxy for determining fair values.

The fair value hierarchy in IFRS 13 categorizes the inputs to valuation techniques used to measure fair value into three levels:

- Level 1: a quoted price in an active market without adjustment.
- Level 2: inputs other than quoted prices included within level 1 that are observable either directly or indirectly.
- Level 3: not all input parameters are observable in the market.

D.1.7.1 PROPERTY (OTHER THAN FOR OWN USE)

Property (other than for own use) includes property used as investment property. Investment property is measured at fair value.

The fair value is mainly determined based on the income approach or, in some cases, on the market approach using market prices of comparable assets in markets which are not active. Fair values are either calculated internally and validated by external experts or derived from expert appraisals with internal controls in place to monitor these valuations.

The difference between IFRS and MVBS values is due to the different measurement basis. Investment property is measured at amortized cost under IFRS while it is shown at fair value in the MVBS.

D.1.7.2 HOLDINGS IN RELATED UNDERTAKINGS, INCLUDING PARTICIPATIONS

According to Article 13 (20) of the Solvency II Directive, "Holdings in related undertakings, including participations" are defined as the ownership, direct or by way of control, of 20% or more of the voting rights or capital of an undertaking. The consolidated financial data for the computation of the Group Solvency according to Article 335 of the Delegated Regulation includes:

- full consolidation of data of all the insurance or reinsurance undertakings, third-country insurance or reinsurance undertakings, insurance holding companies, mixed financial holding companies and ancillary services undertakings which are subsidiaries of the parent undertaking, and special-purpose vehicles as described in Article 335 (1) (a) and (b) of the Delegated Regulation,
- holdings in related insurance or reinsurance undertakings which are not subsidiaries of the parent undertaking, as described in Article 335 (1) (d) of the Delegated Regulation,
- 3. holdings in related undertakings of other financial sectors, as described in Article 335 (1) (e) of the Delegated Regulation,
- 4. other related undertakings as described in Article 335 (1) (f) of the Delegated Regulation, and
- insurance or reinsurance undertakings or insurance holding companies that are included via the deduction and aggregation method.

Fully consolidated entities under item 1. are included in the consolidated Group MVBS with their full granular MVBS based on Solvency II on a line-by-line basis.

The line item "Holdings in related undertakings, including participations" therefore consists of entities included in items 2. to 5. These holdings, as defined in Article 212 of the Solvency II Directive, are valued using quoted market prices in active markets. Where a valuation according to quoted market prices is not possible, the participation value is based on the undertaking's share of the excess of assets over liabilities of the related undertaking's MVBS (adjusted equity method).

When calculating the participation value for undertakings other than insurance or reinsurance, and where the use of quoted market prices or the adjusted equity method is not feasible, the equity method can be used instead. Under this method the participation value is based on the undertaking's share of the excess of assets over liabilities of the related undertaking's IFRS balance sheet (where goodwill and other intangible assets are valued at zero). The Allianz Group applies the equity method for its non-insurance subsidiaries, as these do not report a MVBS to the Group.

Participations in the following undertakings are valued at zero:

- undertakings that are excluded from the scope of the Group supervision under Article 214 (2) (a) of the Solvency II Directive.
- undertakings that are deducted from the Own Funds eligible for the Group Solvency in accordance with Article 229 of the Solvency II Directive.

Private equity investments are measured at fair value in the MVBS using industry-specific valuation methods.

Participations also include investments in associated entities and joint ventures held by a fully consolidated entity included in 1. Those investments are included in the Group MVBS taking into account the materiality and proportionality principle as follows:

- The parent of an associate or joint venture which is a regulated insurance company within the EEA, an insurance holding company within the EEA, or a material insurance or insurance holding company outside the EEA uses the adjusted equity method to report the investment in the MVBS.
- The parent of an associate or joint venture which is an immaterial insurance or insurance holding company outside the EEA reports the investment in the MVBS with a zero value.
- The parent of an associate or joint venture which is an undertaking in other financial sectors reports the investment in the MVBS using the equity method.
- The parent of an associate or joint venture which is an insurance company outside the EEA regulated in an equivalent regime reports the investment in the MVBS using the equity method.

The difference of \in 12,600,093 thou in the value of participations under IFRS of \in 8,640,611 thou and MVBS of \in 21,240,704 thou is driven by scope differences of \in 23,660,969 thou and valuation differences of \in (11,060,876) thou. Details on the drivers for scope and valuation differences are disclosed in the following sections.

SCOPE DIFFERENCES

As described in the section "Scope of consolidation", (re)insurance undertakings within the EEA, (re)insurance undertakings outside the EEA with material impact on the Group Solvency, and (re)insurance and intermediate holdings (item a)) as well as non-regulated subsidiaries that deliver a MVBS as their treatment follows that of the respective parent (item g)) are fully consolidated in the Group MVBS. This, however, does not include all entities that are fully consolidated under IFRS. Rather, the following undertakings are recognized as holdings in related undertakings in the MVBS leading to an increase in the value of the participations in the MVBS and to an increase in the "IFRS adjusted for MVBS scope" column of € 23,660,969 thou:

- b) selected non-EEA (re)insurers that are included via the deduction and aggregation method,
- c) selected non-EEA (re)insurers that are excluded from the scope of Group supervision according to Article 214 (2) (a) of the Solvency II Directive or for which book-value deduction (on Group level) applies according to Article 229 of the Solvency II Directive,
- d) entities in other financial sectors,

- e) selected service entities, and
- f) selected private equity investments (like wind parks).

Please refer to the section "Scope of consolidation" for further details.

VALUATION DIFFERENCES

In addition to the above-mentioned scope differences, there are valuation differences of \in (11,060,876) thou between IFRS and MVBS values.

One major driver of this difference results from the fact that the value of participations in the MVBS in b), d) and e) is based on the proportionate IFRS shareholders' equity of the holding undertaking, where goodwill and other intangibles are valued at zero, resulting in a valuation difference of \in (8,606,095) thou.

A second major driver is that participations in c) are valued at zero, resulting in a further valuation difference of \in (2,746,534) thou.

Participations in f) are valued at fair value using industry-specific valuation methods, resulting in a difference of \in 514,250 thou.

Finally, participations in associated entities and joint ventures are measured at equity under IFRS while in the MVBS they are valued as described above, resulting in a difference of \in (17,490) thou.

D.1.7.3 EQUITIES

Equities include listed and unlisted equities, i.e. shares representing corporations' capital, e.g. representing ownership in a corporation listed on a public stock exchange. This does not include investees which are fully consolidated in accordance with IFRS, joint ventures accounted for under IFRS 11, and associates accounted for under IAS 28. All financial assets as defined in IAS 39 are measured at fair value in the MVBS.

The fair value of equities is primarily determined based on market prices. If no quoted prices in active markets are available the fair value is determined using the net asset value or the income approach. The latter usually applies a present value technique where either the cash flows or the discount curve are adjusted to reflect credit risk and liquidity risk.

There is virtually no difference between IFRS and MVBS values.

D.1.7.4 BONDS

This category includes government and corporate bonds including collateralized securities. Government bonds are bonds issued by public authorities, e.g. central governments, supra-national government institutions, regional governments, or municipal governments. Corporate bonds include bonds issued by corporations and covered bonds which are backed by cash flows from mortgages or public-sector loans. Collateralized securities comprise securities whose value and payments are derived from a portfolio of underlying assets. They mainly include asset-backed securities (ABS) and mortgage-backed securities (MBS). All financial assets as defined in IAS 39 are measured at fair value in the MVBS.

The fair value is mainly determined using the market and the income approach. Primary inputs to the market approach are quoted prices for identical or comparable assets in active markets. The income approach in most cases uses a present value technique where either the cash flows or the discount curve are adjusted to reflect credit risk and liquidity risk. With regards to the valuation in the MVBS, there is no difference between bonds classified as "available for sale" or "fair value through profit or loss" under IAS 39.

The difference in valuation between IFRS and MVBS results from bonds classified as "held to maturity" or as "loans" that are measured at amortized cost under IFRS while they are shown at their fair values in the MVBS.

D.1.7.5 COLLECTIVE INVESTMENT UNDERTAKINGS (INVESTMENT FUNDS)

Investment funds are defined as undertakings for collective investment in transferable securities as defined in Article 1 (2) of Directive 2009/65/EC or an alternative investment fund as defined in Article 4 (1) of Directive 2011/61/EU. Investment funds mainly include stock funds, debt funds, real estate funds, private equity funds, and associated investments funds. All financial assets as defined in IAS 39 are measured at fair value in the MVBS.

The fair value of investment funds is determined by market prices, by using the net asset value or by mark-to-model approaches, depending on whether quoted prices in active markets are available.

With regards to the valuation in the MVBS, there is no difference between investment funds classified as "available for sale" or "fair value through profit or loss" under IAS 39.

The difference in valuation between IFRS and MVBS results from associated investment funds that are measured at amortized cost under IFRS while they are shown at their fair values in the MVBS.

D.1.7.6 DERIVATIVES

Derivatives are financial instruments whose values are based on the price movements of the underlying assets to which they are linked. Derivatives with positive values are reported on the asset side. All financial assets as defined in IAS 39 are measured at fair value in the MVBS.

The fair value is mainly determined based on the income approach using present value techniques and the Black-Scholes-Merton model. Primary inputs to the valuation include volatilities, interest rates, yield curves, and foreign exchange rates observable at commonly quoted intervals.

There is no difference between IFRS and MVBS values.

D.1.7.7 DEPOSITS OTHER THAN CASH EQUIVALENTS

Deposits other than cash equivalents include deposits other than transferable deposits, i.e. they cannot be used to make payments at any time and they are not exchangeable for cash or transferable deposits without any kind of significant restriction or penalty. Those short-term investments are measured at nominal amount as the nominal value is considered a good proxy for the fair value within the materiality and proportionality principles.

All financial assets as defined in IAS 39 are measured at fair value in the MVBS. The fair value for short-term deposits other than cash equivalents is determined at their nominal amount. Otherwise, the fair value is determined based upon the income approach.

There is virtually no difference between IFRS and MVBS values.

D.1.7.8 OTHER INVESTMENTS

Other investments include investments not covered by the investment positions described above. All financial assets as defined in IAS 39 are measured at fair value in the MVBS.

The fair value of other investments is determined based on market prices or using the mark-to-model method, depending on whether quoted prices in active markets are available.

There is no difference between IFRS and MVBS values.

D.1.8 Assets held for index-linked and unit-linked contracts

Assets held for index-linked and unit-linked contracts are defined as assets held for insurance or investment products where the policyholder bears the investment risk. Index-linked and unit-linked assets are measured at fair value. The fair value for assets held for indexlinked and unit-linked contracts is mainly determined by market prices.

There is no difference between IFRS and MVBS values as both IFRS and MVBS measure assets held for index-linked and unit-linked contracts at fair value.

D.1.9 Loans and mortgages

Loans and mortgages are grouped in three categories: "loans and mortgages to individuals", "other loans and mortgages" and "loans on policies". Loans and mortgages are financial assets created when creditors lend funds to debtors, with or without collateral, including cash pools. Loans on policies are loans made to policyholders that are collateralized by policies.

The fair value of loans and mortgages is usually derived based on the income approach using deterministic discounted cash flow models. The relevant discount rates are derived from observable market parameters and reflect the remaining life and the credit risk of the instruments.

The difference between IFRS and MVBS values results from the different measurement basis. "Loans and mortgages to individuals", "other loans and mortgages" and "loans on policies" are mainly measured at amortized cost using the effective interest method under IFRS (categorized as "loans and receivables" under IAS 39) while they are measured at their fair value in the MVBS.

D.1.10 Reinsurance recoverables

The valuation basis for reinsurance recoverables is different under IFRS and MVBS. For further details please refer to the section "D.2 Technical Provisions".

D.1.11 Deposits to cedants

Deposits to cedants include deposits relating to reinsurance accepted. Deposits to cedants are measured at fair value. The fair value is mostly determined using the income approach.

The difference between IFRS and MVBS values results from the different measurement basis. Deposits to cedants are recorded at face value in IFRS, less any impairment for balances that are deemed not to be recoverable while they are measured at fair value in the MVBS.

D.1.12 Insurance and intermediaries receivables

Insurance and intermediaries receivables include amounts past due for payment by policyholders, insurers and others participating in the insurance business that are not included in cash inflows of technical provisions. Receivables from insurance and intermediaries are generally measured at their nominal amount with an adjustment for the probability of default of the counterparty. The nominal value is considered as a good proxy for the fair value within the materiality and proportionality principles.

Therefore, insurance and intermediaries receivables are measured at nominal value with an adjustment for the probability of default of the counterparty in both IFRS and MVBS, unless the market value materially deviates from the adjusted nominal value. In that case, the market value is used in the MVBS.

The difference between IFRS and MVBS mainly relates to the recognition of certain premiums: While under IFRS they are already included in the receivables, in the MVBS they are recognized within technical provisions.

D.1.13 Reinsurance receivables

Reinsurance receivables include amounts past due for payment by reinsurers, which are linked to the reinsurance business but are not reinsurance recoverables. They might include receivables from reinsurers that relate to settled claims of policyholders or beneficiaries, payments in relation to other than insurance events, or settled insurance claims. Reinsurance receivables are generally measured at their nominal amount, with an adjustment for the probability of default of the counterparty. The nominal value is considered as a good proxy for the fair value within the materiality and proportionality principles.

Therefore, reinsurance receivables are measured at nominal value with an adjustment for the probability of default of the counterparty under both IFRS and MVBS, unless the market value deviates materially from the adjusted nominal value. Then, the market value is used in the MVBS.

The difference between IFRS and MVBS mainly relates to the recognition of certain premiums that are already included in the receivables under IFRS while they are recognized within technical provisions in the MVBS.

D.1.14 Receivables (trade, not insurance)

Receivables (trade, not insurance) include amounts receivable from employees or various business partners and are not insurancerelated. They also include amounts receivable from public entities. Receivables (trade, not insurance) are generally measured at their nominal amount with an adjustment for the probability of default of the counterparty. The nominal value is considered as a good proxy for the fair value within the materiality and proportionality principles.

Therefore, receivables (trade, not insurance) are measured at nominal value with an adjustment for the probability of default of the counterparty under both IFRS and MVBS, unless the market value deviates materially from the adjusted nominal value. Then, the market value is used in the MVBS.

D.1.15 Own shares (held directly)

Own shares (held directly) are shares of Allianz SE held by Allianz SE or a consolidated subsidiary. These own shares are measured at market price.

Under IFRS, own shares are directly deducted from shareholders' equity, while in the MVBS own shares are disclosed as an asset. The valuation of own shares in IFRS is based on amortized cost, while own shares in the MVBS are measured at the market price of the listed Allianz SE shares.

D.1.16 Amounts due in respect of Own Funds items or initial funds called up but not yet paid in

This line item generally includes amounts due in respect of the Own Funds items or initial funds called up but not yet paid in. It is measured at nominal value as this is considered to be a good proxy for the fair value within the materiality and proportionality principles.

There is no difference between IFRS and MVBS values as no values are reported in this line.

D.1.17 Cash and cash equivalents

Cash and cash equivalents include notes and coins in circulation that are commonly used to make payments, and deposits exchangeable for currency on demand at par and which are directly usable for making payments by check, draft, giro order, direct debit/credit or other direct payment facility without penalty or restriction. Cash and cash equivalents are measured at nominal amount, if necessary with an adjustment for probability of default of the counterparty. The nominal value is considered a good proxy for the fair value within the materiality and proportionality principles.

There is virtually no difference between IFRS and MVBS values.

D.1.18 Any other assets, not elsewhere shown

Any other assets, not elsewhere shown include any assets not included in the other balance sheet items. They include mainly deferred charges, but also other assets. They are generally measured at fair value or at nominal value, with an adjustment for the probability of default of the counterparty. The nominal value is considered as a good proxy for the fair value within the materiality and proportionality principles.

Deferred charges are measured at their carrying amount under IFRS while they are included at fair value in the MVBS. Other assets are, depending on the nature of the item, measured at amortized cost or at fair value under IFRS while they are included at fair value in the MVBS.

D.2 TECHNICAL PROVISIONS

The Allianz Group requires technical provisions for its companies to be calculated according to Articles 76 and 77 of the Solvency II Directive in order for technical provisions to be disclosed as part of the MVBS.

The technical provisions correspond to the current amount that Allianz would have to pay if it immediately transferred its (re)insurance obligations to another (re)insurance undertaking. Technical provisions are calculated as the sum of best estimate liabilities (BEL) plus a risk margin (RM), which are determined separately.

The matching adjustment and the transitional measures referred to in Articles 308c and 308d of the Solvency II Directive are not applied.

D.2.1 Technical provisions as of 31 December 2017

D.2.1.1 OVERVIEW

At Group level, Allianz defines aggregated Solvency II lines of business (LoB), in line with the structure of the QRT S.02.01.

The following table shows, for the Non-life and Life segments, the consolidated technical provisions on an aggregated Solvency II LoB basis for all entities in scope. The table provides technical provisions in scope of Solvency II. Differences in technical provisions between MVBS and IFRS are provided in section "D.2.1.3 Valuation differences between IFRS and MVBS".

Table 23: Consolidated MVBS technical provisions by aggregated Solvency II LoB

As of 31 December 2017	MVBS
Technical provisions calculated as a whole	
Best estimate	60,112,290
Risk margin	3,352,119
Technical provisions – non-life (excluding health)	63,464,408
Technical provisions calculated as a whole	-
Best estimate	3,880,755
Risk margin	252,517
Technical provisions – health (similar to non-life)	4,133,272
Technical provisions – non-life	67,597,680
Technical provisions calculated as a whole	-
Best estimate	37,676,404
Risk margin	886,107
Technical provisions – health (similar to life)	38,562,511
Technical provisions calculated as a whole	-
Best estimate	359,900,566
Risk margin	4,603,979
Technical provisions – life (excluding health, index-linked and unit-linked)	364,504,546
Technical provisions calculated as a whole	-
Best estimate	87,883,904
Risk margin	927,550
Technical provisions - index-linked and unit-linked	88,811,454
Technical provisions – life	491,878,510
Total	559,476,190

Corresponding reinsurance recoverables for the Allianz Group are shown in the table below:

Table 24: Consolidated reinsurance recoverables by aggregated Solvency II LoB € thou

As of 31 December 2017	MVBS
Non-life (excluding health)	7,868,531
Health (similar to non-life)	472,967
Reinsurance recoverables – non-life	8,341,498
Health (similar to life)	243,029
Life (excluding health, index-linked and unit-linked)	914,825
Life index-linked and unit-linked	(43,378)
Reinsurance recoverables – life	1,114,476
Total	9,455,973

The information provided in this section is consistent with Annex 1 of the Delegated Regulation considering the general aspects of materiality and proportionality. The tables below show technical provisions, gross and net of reinsurance, as well as reinsurance recoverables by aggregated Solvency II LoB, furthermore the split of technical provisions net of reinsurance between BEL and RM for Solvency II LoBs.

Table 25: Technical provisions and reinsurance recoverables by aggregated Solvency II LoB

€ thou

As of 31 December 2017	Technical provisions	Reinsurance recoverables	Technical provisions net of reinsurance recoverables
Technical provisions calculated as a whole	-	-	-
Best estimate	60,112,290	7,868,531	52,243,759
Risk margin	3,352,119	-	3,352,119
Technical provisions – non-life (excluding health)	63,464,408	7,868,531	55,595,877
Technical provisions calculated as a whole	-	-	-
Best estimate	3,880,755	472,967	3,407,788
Risk margin	252,517	-	252,517
Technical provisions – health (similar to non-life)	4,133,272	472,967	3,660,305
Technical provisions – non-life	67,597,680	8,341,498	59,256,182
Technical provisions calculated as a whole	-	-	-
Best estimate	37,676,404	243,029	37,433,376
Risk margin	886,107	-	886,107
Technical provisions – health (similar to life)	38,562,511	243,029	38,319,482
Technical provisions calculated as a whole	-	-	-
Best estimate	359,900,566	914,825	358,985,741
Risk margin	4,603,979	-	4,603,979
Technical provisions - life (excluding health, index-linked and unit-linked)	364,504,546	914,825	363,589,720
Technical provisions calculated as a whole	-	-	-
Best estimate	87,883,904	(43,378)	87,927,282
Risk margin	927,550	-	927,550
Technical provisions – index-linked and unit-linked	88,811,454	(43,378)	88,854,832
Technical provisions – life	491,878,510	1,114,476	490,764,035
Total	559,476,190	9,455,973	550,020,217

Table 26: Details of technical provisions net of reinsurance recoverables by Solvency II LoB

€ thou

As of 31 December 2017	Best estimate liabilities, net of reinsurance recoverables	Risk margin	Technical provisions, net of reinsurance recoverables
4. Motor vehicle liability insurance	17,886,317	862,146	18,748,464
5. Other motor insurance	2,308,604	181,228	2,489,832
6. Marine, aviation, and transport insurance	1,664,766	78,536	1,743,302
7. Fire and other damage to property insurance	7,700,530	625,823	8,326,352
8. General liability insurance	15,919,375	1,013,434	16,932,809
9. Credit and suretyship insurance	1,795,087	111,908	1,906,995
10. Legal expenses insurance	879,028	48,587	927,615
11. Assistance	563,408	19,249	582,657
12. Miscellaneous financial loss	1,121,430	60,943	1,182,373
26. Non-proportional casualty reinsurance	1,277,590	148,676	1,426,266
27. Non-proportional marine, aviation, and transport reinsurance	162,576	13,264	175,841
28. Non-proportional property reinsurance	965,047	188,325	1,153,372
Technical provisions - non-life (excluding health)	52,243,759	3,352,119	55,595,877
1. Medical expense insurance	655,116	67,527	722,643
2. Income protection insurance	705,278	81,892	787,170
3. Workers' compensation insurance	2,005,452	97,877	2,103,329
25. Non-proportional health reinsurance	41,942	5,221	47,163
Technical provisions – health (similar to non-life)	3,407,788	252,517	3,660,305
Technical provisions non-life	55,651,547	3,604,636	59,256,182
29. Health insurance	34,564,788	757,465	35,322,253
33. Annuities stemming from non-life insurance contracts and relating to health insurance obligations	2,433,630	119,338	2,552,968
35. Health reinsurance	434,958	9,303	444,261
Technical provisions – health (similar to life)	37,433,376	886,107	38,319,482
30. Insurance with profit participation	337,270,209	3,903,116	341,173,326
32. Other life insurance	9,996,710	471,819	10,468,530
34. Annuities stemming from non-life insurance contracts and relating to insurance obligations other than health insurance obligations	1,383,267	111,926	1,495,193
36. Life reinsurance	10,335,554	117,118	10,452,672
Technical provisions - life (excluding health, index-linked and unit-linked)	358,985,741	4,603,979	363,589,720
31. Index-linked and unit-linked insurance	87,927,282	927,550	88,854,832
Technical provisions – index-linked and unit-linked	87,927,282	927,550	88,854,832
Technical provisions – life	484,346,399	6,417,636	490,764,035
Total	548,339,443	10,022,271	558,361,714

In the Non-life segment, the main contributions to total technical provisions come from Allianz France, Allianz Germany, Allianz Italy, AGCS, and Allianz Re. In the Life segment, the LoB with the largest share of technical provisions is insurance with profit participation. Main contributors are Allianz Germany, Allianz France and Allianz Italy.

Compared to the previous reporting period, there were no material changes in the assumptions that the calculation of technical provisions is based on.

Technical provisions were audited as part of the general MVBS audit process by the external auditor KPMG and no deficiency or material weakness was identified.

D.2.1.2 CHANGES IN TECHNICAL PROVISIONS COMPARED TO PREVIOUS YEAR

Changes in technical provisions, net of reinsurance recoverables, compared to the previous year result from currency movements, the writing of new business, unwinding of in-force business, changes in economic assumptions, non-economic and other changes. The line item "Acquired / divested business and change in scope" contains acquisitions or divestments, provided the business in question is in scope for MVBS reporting, as well as changes in the scope of MVBS reporting for existing business.

The following tables show the movement of technical provisions, separated by Non-life and Life aggregated Solvency II LoB.

Table 27: Non-life consolidated MVBS (net of reinsurance) technical provision movements compared to previous year

€ thou

	Technical provisions, net of reinsurance
Opening balance reported as of 31 December 2016	61,754,343
Foreign-exchange variance	(1,416,135)
Acquired / divested business and change in scope	-
Adjusted opening balance as of 31 December 2016	60,338,207
New business ¹	14,546,181
Unwinding of in-force (discounting & cash flow) ¹	(13,011,478)
Economic assumption changes	(194,852)
Non-economic changes	(1,691,407)
Other changes (including changes in premium provisions and risk margin)	(730,468)
Closing balance as of 31 December 2017	59,256,182
1_Excluding Risk Margin	

Table 28: Life consolidated MVBS (net of reinsurance) technical provision movements compared to previous year

€ thou

	Technical provisions, net of reinsurance
Opening balance reported as of 31 December 2016	477,956,514
Foreign-exchange variance	(2,290,395)
Acquired/divested business	-
Adjusted opening balance as of 31 December 2016	475,666,118
New business	27,889,263
Unwinding of in-force (discounting & cash flow)	(17,543,029)
Economic assumption changes	5,083,518
Non-economic changes	1,493,455
Other changes	(1,825,291)
Closing balance as of 31 December 2017	490,764,035

D.2.1.3 VALUATION DIFFERENCES BETWEEN IFRS AND MVBS

The Allianz Group applies US GAAP within the scope of IFRS 4 (Phase I) for insurance contracts.

Although the definitions of "best estimate" provided under US GAAP/IFRS and Solvency II are not identical in terms of wording, the theoretical concepts and calculation methods applied in the estimation process are the same; so is the judgment used in model selection and calibration. Consequently, under both regimes there is only one "company's best estimate" for all LoBs, which takes into account quantitative as well as qualitative information.

Acquisition costs under IFRS are deferred (deferred acquisition costs, DAC), while under Solvency II they are recognized when paid. In order to obtain comparable figures for "true" liabilities, DAC are deducted from IFRS reserves. As a break-down of DAC by Solvency II LoBs is not available, the adjustment is made on an aggregated level.

The following table sets out the differences between IFRS and MVBS values:

Table 29: Valuation differences of technical provisions (scope and valuation)

€ thou

As of 31 December 2017	IFRS re-mapped to MVBS line items	Adjustment for scope ¹	IFRS adjusted for MVBS scope ¹	Valuation difference	MVBS
Technical provisions calculated as a whole	-	-	-	-	-
Best estimate	73,594,850	(2,407,968)	71,186,882	(11,074,593)	60,112,290
Risk margin	-	-	-	3,352,119	3,352,119
Technical provisions – non-life (excluding health)	73,594,850	(2,407,968)	71,186,882	(7,722,474)	63,464,408
Technical provisions calculated as a whole	-	-	-	-	-
Best estimate	6,042,344	(128,644)	5,913,699	(2,032,944)	3,880,755
Risk margin	-	-	-	252,517	252,517
Technical provisions – health (similar to non-life)	6,042,344	(128,644)	5,913,699	(1,780,427)	4,133,272
Technical provisions – non-life	79,637,194	(2,536,613)	77,100,581	(9,502,901)	67,597,680
Technical provisions calculated as a whole	-	-	-	-	-
Best estimate	38,781,498	(122,167)	38,659,331	(982,927)	37,676,404
Risk margin	-	-	-	886,107	886,107
Technical provisions – health (similar to life)	38,781,498	(122,167)	38,659,331	(96,820)	38,562,511
Technical provisions calculated as a whole	-	-	-	-	-
Best estimate	498,124,127	(115,699,895)	382,424,232	(22,523,666)	359,900,566
Risk margin	-	-	-	4,603,979	4,603,979
Technical provisions – life (excl. health, index-linked and unit-linked)	498,124,127	(115,699,895)	382,424,232	(17,919,687)	364,504,546
Technical provisions calculated as a whole	-	-	-	-	-
Best estimate	120,653,507	(30,855,163)	89,798,344	(1,914,440)	87,883,904
Risk margin	-	-	-	927,550	927,550
Technical provisions – index-linked and unit-linked	120,653,507	(30,855,163)	89,798,344	(986,891)	88,811,454
Technical provisions – life	657,559,133	(146,677,225)	510,881,908	(19,003,398)	491,878,510
Other technical provisions	477,859	-	477,859	(477,859)	-
Total	737,674,185	(149,213,837)	588,460,348	(28,984,158)	559,476,190
Deferred acquisition costs (DAC) (all life aggregated Solvency II LoBs)	23,184,135	(6,377,706)	16,806,429	(16,806,429)	-
Total less DAC	714,490,050	(142,836,132)	571,653,919	(12,177,728)	559,476,190
1 JERS data adjusted for scope of MVBS-delivering entities					

1_IFRS data adjusted for scope of MVBS-delivering entities.

The main differences between IFRS and MVBS values result from the following:

- Different consideration of risk: Under Solvency II there is an explicit RM, while US GAAP can contain implicit margins (e.g. provisions for adverse deviations in FAS 60). In addition, for the Life segment, in FAS 60 assumptions are locked in at inception, thus, they will not be "best estimate" in subsequent measurements.
- Different valuation basis: Solvency II and US GAAP have different definitions for contract boundaries. For the Life segment, US GAAP is less strict and allows longer contract boundaries than

Solvency II does. For the Non-life segment, further differences relate to e.g. the allowance for future earned profits in Own Funds.

- Interest rates: Solvency II technical provisions are calculated by discounting the cash flows with a risk-free interest rate curve, while US GAAP uses "best estimate" (real world) interest rates, partly as at contract inception (FAS 60), for contracts where discounting is allowed.
- Mapping differences: In some cases the mapping to aggregated Solvency II LoBs is different under IFRS and MVBS.

The table below shows the reconciliation between IFRS and MVBS of reinsurance recoverables at Group level:

Table 30: Reinsurance	recoverables	according	to IFRS	and MVBS
€ thou				

As of 31 December 2017	IFRS re-mapped to MVBS line items	Adjustment for scope ¹	IFRS adjusted for MVBS scope ¹	Valuation difference	MVBS
Non-life (excluding health)	10,520,435	(728,654)	9,791,780	(1,923,250)	7,868,531
Health (similar to non-life)	577,286	(1,233)	576,053	(103,087)	472,967
Technical provisions – non-life	11,097,721	(729,887)	10,367,834	(2,026,336)	8,341,498
Health (similar to life)	214,643	(603)	214,039	28,989	243,029
Life (excl. health, index-linked and unit-linked)	5,011,152	(4,108,472)	902,680	12,146	914,825
Life index-linked and unit-linked	727	(1)	726	(44,104)	(43,378)
Technical provisions – life	5,226,521	(4,109,076)	1,117,445	(2,969)	1,114,476
Total	16,324,242	(4,838,963)	11,485,279	(2,029,306)	9,455,973

1_IFRS data adjusted for scope of MVBS delivering entities.

Solvency II SFCR 2017 – Allianz Group

D.2.2 Calculation of technical provisions

D.2.2.1 GENERAL PRINCIPLES

PROPORTIONALITY

The Actuarial function ensures that technical provisions are determined appropriately, using data, assumptions, and methods proportionate to the risk profile of the legal entity, taking into account the nature, scale, and complexity of the risks in question.

MATERIALITY

The concept of materiality is an essential dimension of the calculation of technical provisions. It is reflected in the Allianz Group's materiality concept for technical provisions, which applies to the scope, valuation method, assumptions, and data quality. The materiality concept is used in model governance to ensure that actuarial models are appropriate for the calculation of technical provisions.

EXPERT JUDGMENT

In line with the above, the valuation of technical provisions for all LoBs is a process that requires expert judgment in a number of areas – for example, regarding the credibility assigned to historical data, the extent to which prospective models can be relied on, and the appropriate extent to which uncertainty must be considered in an estimation. Regardless of the technique, judgment is required in making additions or adjustments to estimates in order to allow for circumstances hitherto not included and which need to be incorporated in the BEL (for example, binary events). Hence, expert judgment cannot be regarded separately from all other tasks performed by the Actuarial function. Rather, its role is to complement the statistical analysis performed, interpret the results obtained, and identify a solution in the event of any shortcomings.

As part of the analysis, the Actuarial function substantiates the appropriateness of the expert judgment, in order to avoid biased estimates that either over- or underestimate the true underlying risk. That said, expert judgment is not applied in isolation, unless there is no reliable alternative, for example because of a lack of relevant data. Where an assumption depends on expert judgment, it is expressed by person(s) with relevant knowledge and a comprehensive understanding of the subject.

The internal governance framework, which is set up by the Group, requires documentation on the expert judgement applied. The selection of the level and scope of documentation considers proportionality and materiality based on quantitative and qualitative indicators.

D.2.2.2 BEST ESTIMATE LIABILITIES

BEL represent the probability-weighted average of the future cash flows expected for the term of the policy, taking into account the time value of money (expected value of future cash flows) and using the relevant risk-free interest rate term structure. This is required by EIOPA.

The BEL are calculated for all existing business at the valuation date. Their calculation is based on up-to-date and credible information as well as best-estimate assumptions and is performed using adequate, applicable, and relevant actuarial and statistical methods.

The cash-flow projection used in the calculation takes account of all cash inflows and outflows required to settle the insurance and reinsurance obligations over their lifetimes, including

- future benefits (claims, maturity values, annuity payments, surrender values),
- future expenses (maintenance, servicing, overhead, commission, investment management), and
- future premiums.

The BEL for Non-life and Health (similar to Non-life) insurance obligations comprise claims and premium provisions and are calculated separately. Claims provisions comprise best estimates of claims reserves, including salvage and subrogation, as well as loss adjustment expenses. Best estimates of premium provisions are defined as the expected present value of future in- and outgoing cash flows including, e.g., future premium payments, future claims, and future expenses.

D.2.2.3 REINSURANCE RECOVERABLES AND SPECIAL PURPOSE VEHICLES

EIOPA guidelines stipulate that the recoverables from reinsurance contracts or special purpose vehicles (SPVs) take account of expected losses due to counterparty default. This amount is called Counterparty Default Adjustment (CDA). There are no recoverables from special purpose vehicles.

The Allianz Group considers the risk mitigation effect of reinsurance in its calculations, even though the risk of counterparty default remains. The latter is considered separately and reinsurance recoverables are adjusted accordingly. Based on former calculations, the CDA at the Group level is immaterial compared to the amount of reserves ceded.

Claims provision analysis is performed separately for technical provisions gross and net of reinsurance. This direct approach depends on the availability of appropriate ceded data.

However, simplification is possible to allow a net analysis, which can be performed in the following ways:

- An indirect approach analyzes the difference between gross and net estimates. This approach is possible where appropriate net data is available.
- An even simpler approach looks at gross-to-net ratios. In this case benchmark ratios are used.
- The third approach is to consider only case reserves for the ceded best estimates.

In case simplifications are used, the Actuarial function demonstrates and validates the appropriateness of the approach.

D.2.2.4 RISK MARGIN

Solvency II requires an allowance for the cost of holding nonhedgeable risk capital. No RM is required for hedgeable financial risks, as these can be transferred to the capital markets. The cost of capital is the expected cost of transferring non-hedgeable financial, insurance and operational risks to another insurer, reinsurer, or other market participants.

The RM is defined as the cost of capital required to run off the business until final settlement, thus representing the cost of holding the necessary capital in excess of BEL. In other words, at the time the balance sheet is drawn up, all contractual obligations are reported as their expected value (discounted for time value) plus the RM. Simplifications are always applied carefully when calculating the RM. The appropriateness of simplifications including underlying assumptions are analyzed, justified, and documented.

D.2.2.5 METHODS AND ASSUMPTIONS USED FOR VALUATION

Specific to the LoB and the business context, the calculation of technical provisions is performed using an appropriate valuation method. This is crucial, as only an appropriate valuation method ensures that the nature and complexity of insurance risks are adequately addressed and the limitations of the method are known. The choice between Life and Non-life actuarial methodologies depends on the nature of the liabilities being valued and on the identification of risks that materially affect the underlying cash flows. The selection of the appropriate method considers, among other factors, the quality, quantity, and reliability of the available data and analyzes all important characteristics of the business. The method is designed to ensure that the assumptions and parameters, in particular assumptions on interest rates, expenses and claims development, used in the method are clear and explicit; key influencing factors are identified.

There is some inherent uncertainty in the calculation of technical provisions. Key drivers and uncertainties associated with the BEL are analyzed and documented. This is done, above all, by performing stress and scenario testing, back-testing, and movement analyses to assess whether the inherent uncertainties of the underlying assumptions can be managed. For example, sensitivity analysis on interest rate curves, on asset values and actuarial assumptions are performed. This is required as the estimates for technical provisions are either based on current market data and historical observations or on expert judgment, whereas the ultimate liability is subject to the outcome of events (e.g. dependent on jurisdiction) yet to occur. The level of sensitivity of a model is analyzed and tested to gain an understanding of the volatility of the underlying business. Sensitivity testing of a model is not limited to stochastic simulations but also considers model uncertainty, which includes scenario testing, considering a range of results from different models, as well as back-testing to monitor the change in estimates due to additional information. In addition, the uncertainty of technical provisions with respect to the non-market risks is evaluated in the respective risk capital and shown under the section "C.1 Underwriting Risk".

Simplifications are only used if they will not have a material impact. Materiality is assessed using the defined materiality concept.

ECONOMIC ASSUMPTIONS

According to EIOPA guidelines, risk-free discount rates are used to discount future best-estimate cash flows. The reference rate is, wherever possible, the swap yield curve appropriate to the currency of the cash flows plus a volatility adjustment when applicable. In exceptional circumstances – i.e., if the swap market is not sufficiently deep or liquid and only government bond prices can be considered to fulfil liquid-market dynamics – the risk-free rates are based on government rates.

For the Life segment, Allianz uses a market-consistent valuation methodology based on risk-neutral economic models to derive the economic value of liabilities. In order to project future cash flows for the technical provisions, assumptions have to be made on the asset performance of the company. This requires consideration of the development of the capital market, together with assumptions on the company's investment strategy as well as the current asset portfolio and allocation.

VOLATILITY ADJUSTMENT

EIOPA permits applying a volatility adjustment, which reduces for the unintended consequences of short-term volatility of capital requirements. The volatility adjustment is a function of the market yield spread from a weighted average portfolio of sovereign and corporate bonds over risk-free rate. It is based on a reference portfolio per currency and per country. The risk-adjusted currency spread is applied as an adjustment to the discount rate. An additional adjustment is added to the discount rate, if the risk-adjusted country spread is significantly higher than the risk-adjusted currency spread.

For Non-life business, the volatility adjustment was used for legal entities where the local regulator approved the application. The scope of the application covers 85% of the total BEL. The impact on the amount of Non-life technical provisions as at year-end 2017 is a reduction of \in 230,104 thou.

For Life business, the volatility adjustment is applied to all business, except variable annuities. The impact on the amount of Life technical provisions as at year-end 2017 is a reduction of \notin 394,776 thou.

A change of the volatility adjuster to zero would increase the Solvency Capital Requirement (SCR) for the Non-life and the Life business by \in 3,342,725 thou to \in 36,659,458 thou and the eligible Own Funds by \in 1,174,176 thou to \in 77,567,307 thou. A change of the volatility adjuster to zero would increase technical provisions (net of reinsurance), resulting in a negative impact on the MVBS excess of assets over liabilities of \in (328,553) thou (net of tax). However, higher SCR and consequently higher SCR contributions would reduce the unavailability deductions by \in 1,502,730 thou. This is predominantly driven by the German life entity.

Therefore, the Solvency II capitalization ratio of the Allianz Group without considering the volatility adjuster would amount to 212%.

The minimum consolidated SCR (MCR) would, in turn, increase by $\leq 1,371,848$ thou to $\leq 20,749,761$ thou and the corresponding eligible Own Funds to cover the MCR would also increase to $\leq 61,367,183$ thou.

NON-ECONOMIC ASSUMPTIONS

Non-economic assumptions such as mortality, morbidity, lapse rates, and expenses are determined by the respective business units based on their best estimates as at the valuation date. Best estimate assumptions are set by considering past, current and expected future experience.

For life business, future expected changes are taken into account in best-estimate assumptions only when sufficient evidence exists and the changes are reasonably certain. The crediting assumption considers future bonus rates reflecting either the management's bonus philosophy where bonuses are discretionary, or the policy conditions if the bonus policy is specified there. This is consistent with the future assumptions set for investment returns and any distribution of unallocated accrued surplus.

D.2.2.6 GROUP AND LEGAL ENTITY RESPONSIBILITIES

Although the Group defines the framework and sets the guidelines for the calculation of technical provisions, the valuation and analysis are performed locally within the legal entities. The Group Actuarial function provides guidance and criteria to judge if the chosen methodology is adequate and proportionate to the nature, scale and complexity of the risks. In addition, the Group Actuarial function reviews and challenges the technical provisions calculated by the related undertakings in the quarterly closing process.

The analysis is structured such that the respective Actuarial function is able to provide an opinion on 100% of the technical reserves.

For the Group, the aggregated technical provisions from local entities are not further modified.

D.3 OTHER LIABILITIES

The classes of other liabilities described are the same as used in the MVBS. The aggregation is based on the nature and function of the liabilities and their materiality for solvency purposes. Unless stated otherwise, only valuation differences between "IFRS adjusted for MVBS scope" and "MVBS" values are discussed in this section.

D.3.1 Contingent liabilities

Liabilities that are both contingent and material have to be recognized in the MVBS. Contingent liabilities are measured at the expected present value of future cash flows required to settle the contingent liability over the lifetime of that contingent liability, using the basic risk-free interest rate term structure. Under IFRS, contingent liabilities are not recognized in the balance sheet but disclosed in the notes to the consolidated financial statements, using a best estimate, according to IAS 37.

The contingent liabilities recognized mainly result from the following issues:

- a negative participation value of a non-MVBS delivering entity and a future payment obligation of the investor to balance this negative value is assumed, or a guarantee to non-controlling interest owners is given;
- a possible obligation to acquire the remaining stakes in joint ventures from third parties;
- a possible obligation resulting from a sale of a subsidiary to third parties (possible payback related to subsequent tax payments of the subsidiary);
- potential requirements from litigation due to possible subsequent compensation of former minority shareholders related to a squeeze-out.

If the maturity of guarantees is uncertain or the amount of expected capital payments is not material, the recognized contingent liabilities are not discounted with the basic risk-free interest rate term structure.

D.3.2 Provisions other than technical provisions

Provisions other than technical provisions refer to liabilities of uncertain timing and amount, excluding those reported under "Pension benefit obligations". Provisions other than technical provisions are recognized as liabilities (assuming a reliable estimate can be made) when they are present obligations resulting from past events and it is probable that an outflow of resources embodying economic benefits will be required to settle the obligations. They include e.g. staffrelated provisions, provisions for stock-based compensation, restructuring provisions, and provisions for legal expenses.

The provisions are valued according to IAS 37 and IFRS 2 which is in line with the valuation required under Solvency II. IAS 37 requires using a best estimate for those kinds of provisions. Therefore, there are no material differences between IFRS and MVBS values.

D.3.3 Pension benefit obligations

Pension benefit obligations include the total net obligations related to the employee pension schemes (where applicable in accordance with the national pension schemes). Post-employment benefits refer to employee benefits other than termination benefits payable after completion of employment. Post-employment benefits are classified as either defined contribution or defined benefit plans. Pension benefit obligations are measured in accordance with IAS 19 as the Allianz Group considers the valuation method according to IAS 19 to be the most appropriate valuation under Solvency II.

The plans may vary from country to country due to the different legal, fiscal and economic environment.

Risks typically associated with defined benefit plans are biometric risks like longevity, disability, and death as well as economic risks such as interest rates, inflation, and compensation increases. New plans are primarily based on contributions and may include, in some cases, guarantees such as the preservation of contributions or minimum interest rates.

D.3.3.1 OVERVIEW

Pension plans in Germany, the U.K. and Switzerland are described in more detail regarding key risks and regulatory environment, as each of them contributes more than 5% to the Allianz Group's defined benefit obligation or its plan assets.

GERMANY

Most active German employees participate in contribution-based plans using different vehicles to cover the base salary both below and above the German social security ceiling (GSSC). Since 1 January 2015, the Allianz Group contributes for new entrants and for the majority of the contribution-based pension plan beneficiaries above the GSSC to the low-risk pension plan "My Allianz Pension", where only contributions are preserved. For salaries above the GSSC, the Allianz Group decides each year whether and to which extent a budget for the contribution-based pension plans is provided. Independently of this decision, an additional risk premium is paid to cover death and disability. Generally the accruals of the contribution-based pension plans are wholly funded, whereas the grandfathered plans are funded to a minor extent. On retirement, the accumulated capital is paid as a lump sum or converted to a lifetime annuity.

Employees who joined Allianz before 1 January 2015 participate in the Allianz Versorgungskasse VVaG (AVK), financed through employee contributions, and the Allianz Pensionsverein e.V. (APV), which is financed by the employer. Both pension funds provide pension benefits for the base salary up to the GSSC and are wholly funded along local regulatory requirements and were closed to new entrants, effective 31 December 2014. AVK and APV are legally separate administered pension funds with trustee boards being responsible for the investment of the assets and the risk management. AVK is subject to German insurance regulation. The assets of the contribution-based pension plans are allocated to a trust (Methusalem Trust e.V.) and managed by a board of trustees. For the AVK the annual minimum interest rate guaranteed is 1.75% – 3.50%, depending on the date of joining the Allianz Group, and for the closed part of the contributionbased pension plan it is 2.75%.

There is also a partly funded defined benefit pension plan for agents (VertreterVersorgungsWerk, VVW), which has been closed for new entrants as of 31 December 2011. A part of the pension plan serves as a replacement for the compensatory claim of agents according to German Commercial Code (§ 89b). VVW is close to a final salary benefit plan and pension increases are broadly linked to inflation.

Pension increases apart from AVK and APV are guaranteed at least with 1% p.a. Depending on legal requirements, some pension increases are linked to inflation. In AVK the complete surplus share of the retirees is used to increase their pension.

The period in which a retirement benefit can be drawn is usually between the ages of 60 and 67. Disability benefits are granted until retirement pension is paid. In the case of death under the previous plans, surviving dependents normally receive 60% (widow/widower) and 20% (per child) of the original employee's pension, in total not to exceed 100%. Under the "My Allianz Pension" plan the surviving dependents gain the accrued capital.

Additionally, the Allianz Group offers a deferred compensation program, "Pensionszusage durch Entgeltumwandlung (PZE)", for active employees. Within some boundaries they convert at their discretion parts of their gross income and receive in exchange a pension commitment of equal value. PZE is qualified as a defined benefit plan with small risk exposure.

UNITED KINGDOM

The U.K. operates a funded pension scheme, the Allianz Retirement and Death Benefits Fund ("the Fund"). The trustee board is required by law to act in the best interests of members and is responsible for setting certain policies (e.g. investment and contribution policies) of the Fund. The Fund is a defined benefit pension scheme. From 1 July 2015, the Fund closed to future accrual and no more defined benefit benefits are accrued beyond that date. A new Group Personal Pension Plan (GPPP) outside of the Fund was established in 2015 and all future accrual of benefits has been via the GPPP from 1 July 2015.

The Fund provides pension increases broadly linked to U.K. inflation. Since 1 July 2015, contributions to the Fund are made only by the employer in respect of the deficit of the Fund.

SWITZERLAND

In Switzerland there are obligatory corporate pension plans, eligible for all employees. The plans are wholly funded through legally separate trustee-administered pension funds, with the trustee board being responsible for the investment of the assets and risk management. The plans are contribution-based and cover the risks of longevity, disability, and death. Employees contribute only a small amount whereas the employer contributes for the complete risk coverage and a large part of the savings components. The interest rate is decided annually by the board of the pension funds. For the mandatory part, the minimum interest rate is regulated by law and reviewed annually (1.0% in 2017 and in 2018). At retirement, beneficiaries can choose between a lump sum payment, an annuity, or a combination of both, where the part which is not granted as a lump sum is converted to a fixed annuity according to the rules of the pension fund, taking into account legal requirements.

If employees contract out of the Allianz Suisse pension plan, they have to take their vested pension capital ("Freizügigkeitsleistung") to the next employer, which implies a minor liquidity risk.

D.3.3.2 DEFINED BENEFIT PLANS

The following table sets out the changes in the defined benefit obligation, in the fair value of plan assets, in the effect of the asset ceiling as well as in the net defined benefit balance for the various Allianz Group defined benefit plans:

Table 31: Changes in defined benefit plans

€ thou

	Defined benefit obligation	Fair value of plan assets	Effect of asset ceiling ¹	Net defined benefit balance
	- <u> </u>			(- +)
Balance as of 1 January 2017	23,315,697	14,047,900	31,826	9,299,623
Current service costs	447,667	-	-	447,667
Interest expenses	426,103	-	235	426,338
Interest income	-	261,559	-	(261,559)
Other	3,180	-	-	3,180
Expenses recognized in the consolidated income statements	876,950	261,559	235	615,626
Actuarial (gains)/losses due to				
Changes in demographic assumptions	(129,883)	-	-	(129,883)
Changes in financial assumptions	187,383	-	-	187,383
Experience adjustments	144,815	-	-	144,815
Return on plan assets greater/(less) than interest income on plan assets	-	358,384	-	(358,384)
Change in effect of asset ceiling in excess of interest	-	-	14,038	14,038
Remeasurements recognized in the consolidated statements of comprehensive income (before deferred taxes)	202,315	358,384	14,038	(142,031)
Employer contributions	-	276,091	-	(276,091)
Plan participants' contributions	122,119	122,119	-	-
Benefits paid	(747,185)	(455,935)	-	(291,250)
Divestitures	37,332	18,749	-	18,583
Settlement payments/assets distributed on settlement	(2,452)	(2,062)	-	(390)
Foreign currency translation adjustments	(241,337)	(240,436)	(3,378)	(4,279)
Changes in the consolidated subsidiaries of the Allianz Group	33,946	41,683	-	(7,737)
Balance as of 31 December 2017 ²	23,597,385	14,428,052	42,721	9,212,054
thereof assets				(197,875)
thereof liabilities				9,409,929
Thereof allotted to:				
Germany	18,126,067	9,365,517	-	8,760,550
U.K.	1,730,421	1,613,984	-	116,437
Switzerland	1,271,049	1,406,683	42,607	(93,027)

1_The asset ceiling is determined by taking the reduction of future contributions into account.

2_As of 31 December 2017, € 5,527 mn of the defined benefit obligation are wholly unfunded, while € 18,071 mn are wholly or partly funded.

As of 31 December 2017, post-retirement health benefits included in the defined benefit obligation and in the net amount recognized amounted to \in 10,439 thou and \in 10,439 thou, respectively. During the year ended 31 December 2017, the defined benefit costs related to post-retirement health benefits amounted to \in 1,415 thou.

Based on the estimated future cash flows of € 740,496 thou for 2018, € 772,191 thou for 2019, € 779,615 thou for 2020, € 841,588 thou for 2021, € 876,083 thou for 2022 and € 4,525,942 thou for 2023 – 2027, the weighted duration of the defined benefit obligation is 15.7 years. Based on the liability profiles of the defined benefit obligation and on the regulatory funding requirements, the Allianz Group uses stochastic asset liability models to optimize the asset allocation from a risk-return perspective.

Due to a well-diversified portfolio of approximately 138,000 plan participants, there is no reasonable uncertainty of future cash flows to be expected that could have an impact on the liquidity of the Allianz Group. The chart below shows the asset allocation:

Table 32: Asset allocation of plan assets

€ thou

As of 31 December 2017		in %
Equity securities		
Quoted	1,769,384	12.3
Non-quoted	4,903	-
Debt securities		
Quoted	5,551,304	38.5
Non-quoted	1,875,279	13.0
Real estate	739,503	5.1
Annuity contracts	3,369,000	23.4
Life insurance investment products	913,664	6.3
Other	205,012	1.4
Total	14,428,052	100.0

The bulk of the plan assets are held by the Allianz Versorgungskasse VVaG, Munich, which is not part of the Allianz Group. Plan assets do not include any real estate used by the Allianz Group and include only \in 40,361 thou of own transferable financial instruments.

In addition to the plan assets of \in 14,428,052 thou, the Allianz Group has dedicated assets at Group level amounting to \in 8.4 bn, as of 31 December 2017, which are likewise managed according to Allianz ALM standards.

The assumptions for the actuarial computation of the defined benefit obligation and the recognized expenses depend on the circumstances in the particular country where the plan has been established.

The calculations are based on current actuarially calculated mortality tables, projected turnover depending on age and length of service and internal Allianz Group retirement projections. Although this represents the best estimate as of today, considering a further increase in life expectancy could be reasonable.

The weighted average life expectancy of a currently 65-year-old plan participant is about 89.2 years for women and 86.8 years for men. An increase in life expectancy by one year would lead to an increase of the defined benefit obligation by \in 705,457 thou.

The weighted average values of the assumptions for the Allianz Group's defined benefit plans used to determine the defined benefit obligation and the recognized expenses are as follows:

Table 33: Assumptions for defined benefit plans

%

As of 31 December	2017
Discount rate	1.8
This includes the following country rates:	
Germany	
long duration	1.8
short duration	1.4
U.K.	2.4
Switzerland	0.8
Rate of compensation increase	1.4
Rate of pension increase	1.3
Rate of medical cost trend	1.0

The recognized expenses are recorded based on the assumptions of the corresponding previous year.

The discount rate assumption is the most significant risk for the defined benefit obligation. It reflects market yields at the balance sheet date of high-quality fixed income investments corresponding to the currency and duration of the liabilities. In the Eurozone, the decision for the discount rate is based on AA-rated financial and corporate bonds, provided by Allianz Investment Data Services (IDS), and a standardized cash flow profile for a mixed population. The Internal Controls over Financial Reporting (ICOFR) certified Allianz Global Risk Parameters (GRIPS) methodology is an internal development of the Nelson-Siegel model and consistently used by Group Risk, Group Audit, AIM and PIMCO.

The range for the sensitivity calculations was derived by analyzing the average volatility over a five-year period.

An increase (or decrease) in the discount rate by 50 basis points would lead to a decrease of \in 1,597,521 thou (or increase of \in 1,832,304 thou) in the defined benefit obligation.

An increase of pre-retirement benefit assumptions (e.g. salary increase) of 25 basis points would have an effect of \in 68,152 thou on the defined benefit obligation. However, the increase of post-retirement assumptions (e.g. inflation-linked increases of pension payments) of 25 basis points would increase the defined benefit obligation by \in 525,389 thou.

An increase (or decrease) in the medical cost trend rate by 100 basis points would lead to an increase of \in 639 thou (or decrease

of \in 531 thou) on the defined benefit obligation and no material effect on the defined benefit costs.

There are no differences between IFRS and MVBS values.

D.3.3.3 DEFINED CONTRIBUTION PLANS

During the year ended 31 December 2017, the Allianz Group recognized expenses for defined contribution plans of \notin 267,312 thou. Additionally, the Allianz Group paid contributions for state pension schemes of \notin 330,521 thou.

D.3.4 Deposits from reinsurers

Deposits from reinsurers include amounts received from a reinsurer (e.g. cash) or deducted by the reinsurer according to the reinsurance contract. Deposits from reinsurers are measured at fair value without taking account of subsequent changes to own credit standing. The fair value is determined mainly by using the income approach.

In general, the difference between IFRS and MVBS relates to a valuation difference. Deposits from reinsurers are measured at their repayment amount under IFRS while they are measured at fair value in the MVBS.

D.3.5 Deferred tax liabilities

Deferred tax liabilities are the amounts of income tax payable in future periods with respect to taxable temporary differences.

For information on the criteria for recognition and valuation of deferred tax liabilities, please refer to the section "D.1.4 Deferred tax assets".

The difference of deferred tax liabilities between IFRS and MVBS of \in 5,008,672 thou relates to revaluation adjustments mainly of loans of \in 4,582,010 thou, investments in affiliated entities of \in 1,889,337 thou, and investment property of \in 2,072,466 thou. Conversely, deferred tax liabilities relating to revaluation of insurance assets and liabilities were reduced by an amount of \in 3,190,069 thou.

The total amount of deferred tax liabilities recognized in the MVBS of \in 9,152,023 thou relates to temporary differences between the tax base and the respective value in the MVBS which concern mid- to long-term balance sheet items, especially loans, insurance assets and liabilities, and available-for-sale investments.

D.3.6 Derivatives

Derivatives are financial instruments whose values are based on the price movements of the underlying assets to which they are linked. Derivatives with negative values are reported on the liability side. Derivatives are measured at fair value according to IAS 39 without taking into account adjustments for own credit standing.

Derivatives are measured at fair value under IFRS and in the MVBS. The fair value of the derivatives is usually determined using the income approach. Valuation techniques applied for the income approach mainly include discounted cash flow models as well as the Black-Scholes-Merton model. Main observable input parameters include volatilities, yield curves observable at commonly quoted intervals, and credit spreads observable in the market. There is no difference between IFRS and MVBS values.

D.3.7 Debts owed to credit institutions

Debts owed to credit institutions refers to debt, such as mortgages and loans, toward credit institutions (banks etc.). Bonds held by credit institutions are excluded, as it is not possible for the entity to identify all the holders of the bonds it has issued. Subordinated liabilities are excluded as well. All financial liabilities as defined in IAS 39 are measured at fair value in the MVBS without taking into account adjustments for own credit standing. For the calculation of the credit spreads used for the valuation of financial liabilities, please refer to the section "D.5.1 Calculation of the credit spreads used for the valuation of financial liabilities".

Fair value is based on market prices, if available. For other liabilities to banks, fair value is derived mainly based on an income approach using future cash flows discounted with risk-specific interest rates. Main non-market-observable inputs include credit spreads. In some cases, the carrying amount is considered to be a reasonable estimate of the fair value.

The difference between IFRS and MVBS results from the different approaches used: measurement at amortized cost, using the effective interest method under IFRS, and measurement at fair value in the MVBS.

D.3.8 Financial liabilities other than debts owed to credit institutions

Financial liabilities other than debts owed to credit institutions include certificated liabilities and liabilities from cash pooling as well as other liabilities to customers. In the MVBS, all financial liabilities as defined in IAS 39 are valued at fair value without taking into account adjustments for own credit standing. The fair value is usually determined through the market approach using quoted market prices, and through the income approach using future cash flows discounted with risk-specific interest rates. In some cases, the carrying amount is considered to be a reasonable estimate of the fair value.

According to IFRS, financial liabilities other than debts owed to credit institutions are mostly measured at amortized cost using the effective interest method.

The difference between IFRS and MVBS results from the different approaches used: measurement at amortized cost under IFRS and measurement at fair value without taking into account adjustments for own credit standing in the MVBS. For the calculation of the credit spreads used for the valuation of financial liabilities, please refer to the section "D.5.1 Calculation of the credit spreads used for the valuation of financial liabilities".

D.3.9 Insurance and intermediaries payables

Insurance and intermediaries payables refer to amounts past due for payment to policyholders, insurers, and others participating in the insurance business, but are not technical provisions. They include amounts past due to (re)insurance intermediaries (e.g. commissions due to intermediaries but not yet paid by the Group) and exclude loans and mortgages due to insurance companies, if they are not linked to insurance business but only related to financing (and are, therefore, included in financial liabilities).

Payables are generally recognized at the amounts actually due on repayment (i.e., their settlement amount). Due to their short-term nature, the IFRS value is considered to be a good proxy of the market value and no adjustment is generally necessary for Solvency II. However, there might be instances where the IFRS value differs from the market value. The nominal value is considered as a good proxy for the fair value within the materiality and proportionality principles.

Insurance and intermediaries payables are measured at nominal value under IFRS and MVBS, unless the market value deviates materially from the nominal value. In that case, the market value is used in the MVBS.

The difference mainly relates to the recognition of certain premiums that are already included in payables under IFRS while they are recognized within technical provisions in the MVBS.

D.3.10 Reinsurance payables

Reinsurance payables are amounts payable, past due to reinsurers (especially current accounts) other than deposits which are linked to the reinsurance business, but not included in reinsurance recoverables. They include payables to reinsurers that relate to ceded premiums.

Payables are generally recognized at the amounts actually due on repayment (i.e. their settlement amount). Due to their short-term nature, the IFRS value is considered to be market value and no adjustment is generally necessary for Solvency II. However, there might be instances where the IFRS value differs from the market value. The nominal value is considered a good proxy for the fair value within the materiality and proportionality principles.

Reinsurance payables are measured at nominal value under IFRS and MVBS, unless the market value deviates materially from the nominal value. Then, the market value is used in the MVBS.

The difference mainly relates to the recognition of certain premiums that are already included in payables under IFRS while they are recognized within technical provisions in the MVBS.

D.3.11 Payables (trade, not insurance)

Payables (trade, not insurance) include the total amount of trade payables, including amounts due to employees, suppliers, etc., and are not insurance-related. They also include amounts owed to public entities. Under IFRS, payables are generally recognized with their settlement amount, which is also considered to be the market value.

There is no material difference between IFRS and MVBS values.

D.3.12 Subordinated liabilities

Subordinated liabilities are debts which rank after other debts when the entity is liquidated. Subordinated liabilities are measured at fair value in the MVBS without taking into account subsequent changes to own credit standing.

The fair value is determined primarily based on the market approach using quoted market prices, and on the income approach using deterministic discounted cash flow models.

The difference between IFRS and MVBS relates to the measurement at amortized cost under IFRS and the measurement at fair value without taking into account adjustments for own credit standing in the MVBS.

D.3.13 Any other liabilities, not elsewhere shown

Any other liabilities, not elsewhere shown include liabilities not included in other balance sheet items – such as liabilities from puttable equity instruments, but also other liabilities and deferred income. These are generally measured at fair value or at nominal value. The nominal value is considered a good proxy for the fair value within the materiality and proportionality principles.

Any other liabilities, not elsewhere shown that are not measured at fair value are measured at amortized cost under IFRS while they are included at fair value in the MVBS.

D.3.14 Leasing

D.3.14.1 GENERAL DESCRIPTION, RECOGNITION AND VALUATION

There is generally no valuation difference for other leasing assets and the finance lease obligation between MVBS and IFRS. The usual leasing assets – property, plant and equipment, intangible assets, and also loans to customers – are included in the respective balance sheet line items. Please refer to the respective valuation sections for those assets.

ALLIANZ GROUP AS LESSEE – FINANCE LEASE

Finance leases are recognized as assets and liabilities in the IFRS and Solvency II balance sheets at amounts equal

- to the fair value of the leased property at the inception of the lease; or
- if lower, to the present value of the minimum lease payments.

Leasing assets under finance leases where the Allianz Group is the lessee are also presented in the lines "Intangible assets" and "Property, plant and equipment held for own use". Please also refer to the respective sections for additional information on the valuation of these assets for Solvency purposes.

ALLIANZ GROUP AS LESSEE – OPERATING LEASE

No assets and liabilities to be recognized in the IFRS or Solvency II balance sheets.

ALLIANZ GROUP AS LESSOR – FINANCE LEASE

Assets held under a finance lease are recognized in the IFRS and Solvency II balance sheets as a loan to customers in the amount of the net investment in the lease:

Minimum lease payments (sum of all lease payments and guaranteed residual value)

- + unguaranteed residual value
- = gross investment in the lease
- discounted at interest rate implicit in lease
- = net investment in the lease
- + initial direct costs
- = amount recognized as an asset

Please refer to the section "D.1.9 Loans and mortgages" for additional information on the valuation of these assets for Solvency purposes.

ALLIANZ GROUP AS LESSOR – OPERATING LEASE

Assets held under an operating lease are recognized in the IFRS and Solvency II balance sheets depending on their nature. Leasing assets are therefore presented in the lines "Intangible assets" and "Property, plant and equipment held for own use". Please also refer to the respective sections for additional information on the valuation of these assets for Solvency purposes.

D.3.14.2 LEASING ARRANGEMENTS

ALLIANZ GROUP AS A LESSEE

The Allianz Group occupies property in many locations under various long-term operating leases and has entered into various operating leases covering the long-term use of data processing equipment and other office equipment.

As of 31 December 2017, the future minimum lease payments under non-cancelable operating and finance leases were as follows:

Table 34: Future minimum	lease payments – operating leases
€thou	

As of 31 December 2017	
Due in 1 year or less	432,807
Due after 1 year and up to 5 years	1,301,575
Due after 5 years	1,242,387
Subtotal	2,976,769
Less subleases	276,017
Total	2,700,751

For the year ended 31 December 2017, rental expenses totaled \in 332,997 thou, net of sublease rental income received of \in 599 thou.

For the year ended 31 December 2017, the Allianz Group did not record any material finance leases. The finance lease in 2016 belonged to subsidiaries that were deconsolidated during 2017. From 2017 onwards, they are shown as joint ventures.

ALLIANZ GROUP AS A LESSOR

Apart from one sublease arrangement, there are no material leasing arrangements including the Allianz Group as a lessor.

D.4 ALTERNATIVE METHODS FOR VALUATION

Information on alternative valuation methods used can be found in the respective sections on valuation for solvency purposes for each class of assets and liabilities.

D.5 ANY OTHER INFORMATION

D.5.1 Calculation of the credit spreads used for the valuation of financial liabilities

In the internal model the credit spread curves used for valuation and risk purposes are derived from fitted yield curves based on benchmark bond portfolios by using an industry standard Nelson-Siegel model. In particular, the credit spread curves are calculated as the difference of the credit yield curve (for example, government) and the base curve, namely the EIOPA risk-free rate curve.

D.5.2 Other material information

All material information regarding the valuation of assets, technical provisions, and other liabilities for solvency purposes has been addressed in the previous sections.

CAPITAL MANAGEMENT



Solvency II SFCR 2017 – Allianz Group

E.1 OWN FUNDS

E.1.1 Objectives, policies and processes

One of the core objectives under Allianz's strategy is to maintain the Group's financial strength. Capital is a central resource that supports multiple activities across the entire Allianz Group, with the Group's risk-bearing capacity providing a foundation for its long-term viability and, by extension, the trust of our customers.

Allianz applies an integrated capital framework, taking into account the risk appetite and the risk capital allocation across the Group. Capital management is designed to protect the Group's Own Funds base and support effective capital management on Group level in line with the Group Risk Policy. Both risk considerations and Own Funds needs are integrated into management and decisionmaking processes through the attribution of risk and allocation of Own Funds to the various segments, lines of business, and investments.

In 2014 the company moved to formalize and clarify its capital management strategy and to introduce a capital management policy. The core tenet of the capital management approach is the consideration of Own Funds as a Group resource to be held centrally by Allianz SE, and to be virtually allocated top-down to those operating entities, businesses, or products earning the highest returns over cost of capital. This approach has the following implications for physical capital (Own Funds) allocation:

- Fungibility of capital is maximized through the central pooling of capital and risks.
- Locally held capital is limited to the minimum regulatory requirement (and rating agency requirements, where applicable) plus an adequate volatility buffer and any excess capital is upstreamed to Allianz SE.

The current liquidity plan and solvency projections reflect all planned changes in Own Funds for the next three years. A strategic liquidity reserve is held centrally by Allianz SE and is available as a contingent source of capital for related undertakings, should the need for local capital increase arise.

There were no material changes over the reporting period with regard to objectives, policies, and processes employed by Allianz for managing its Own Funds.

E.1.2 Scope of consolidation

For a detailed description of the scope of consolidation, please refer to the chapter "D. Valuation for Solvency Purposes".

E.1.3 Compilation process for eligible Own Funds

The Allianz Group's eligible Own Funds are composed of eligible Own Funds relating to the group of internal model and standard model entities, the sectoral Own Funds of credit institutions, investment firms and financial institutions, as well as of institutions for occupational retirement provisions, and the equivalent Own Funds of entities included via the deduction and aggregation (D&A) method. Group solvency is calculated using a combination of method 1 and method 2¹, where method 2 refers to entities included in the Group via the D&A method. Entities included in the Group via the D&A method are Allianz Life Insurance Company of North America, AGCS Resseguros Brasil S.A. and Allianz Risk Transfer (Bermuda) Ltd.

The following list and graph illustrate the various Own Funds definitions under Solvency II, which are also used in the following subchapters:

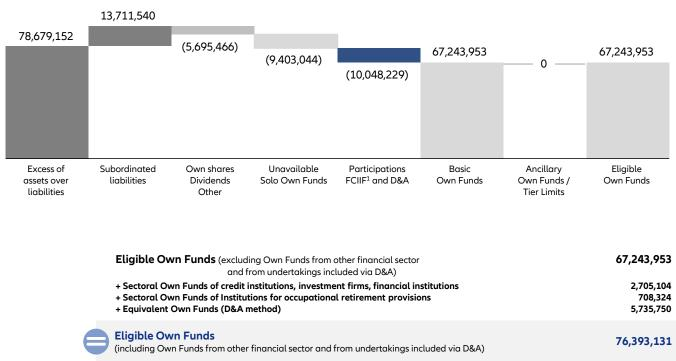
- (1) Basic Own Funds (after deductions)
- (2) Ancillary Own Funds
- (3) Available Own Funds (excluding Own Funds from other financial sector and from undertakings included via D&A) to meet the consolidated Solvency Capital Requirement (SCR)
- (4) Available Own Funds (excluding Own Funds from other financial sector and from undertakings included via D&A) to meet the consolidated MCR
- (5) Eligible Own Funds (excluding Own Funds from other financial sector and from undertakings included via D&A) to meet the consolidated SCR
- (6) Eligible Own Funds (excluding Own Funds from other financial sector and from undertakings included via D&A) to meet the consolidated MCR
- (7) Sectoral Own Funds of credit institutions, investment firms, and financial institutions
- (8) Sectoral Own Funds of institutions for occupational retirement
- (9) Equivalent Own Funds of entities included via the D&A method
- (10) Eligible Own Funds (including Own Funds from other financial sector and from undertakings included via D&A) to meet the Group SCR

Figure 3: Own Funds as defined by Solvency II

		Own Funds relating to the group of internal model and standard model entities			Sectoral Own Funds Equivalent Own Funds	
		Available to meet consolidated		Eligible to meet consolidated		
		SCR	MCR	SCR	MCR	
Basic Own Funds	(1)	(3)	(4)	(5)	(6)	
Ancillary Own Funds	(2)	(3)	(-7	(5)		
Sectoral Own Funds / Equivalent Own Funds						(7) (8) (9)
		•••••	•••••			
Eligible Group Own Funds to meet group SCR	(10)			(5)	+	(7) (8) (9)

The following graph illustrates the Own Funds compilation process showing subtotals as defined above. The focus in Allianz Group's capital markets communication is generally on the eligible Own Funds (including Own Funds from other financial sector and from undertakings included via D&A) to meet the Group SCR (10).

Figure 4: Illustration of the compilation process for eligible Own Funds (in € thou)



1_FCIIF = Financial and Credit Institutions and Investment Firms

Further details on the above-illustrated eligible Own Funds compilation are disclosed in the following sub-chapters.

E.1.4 Reconciliation between IFRS and MVBS excess of assets over liabilities

The MVBS excess of assets over liabilities amounts to €78,679,152 thou, whereas the IFRS excess of assets over liabilities amounts to € 68,601,929 thou. The difference of € 10,077,223 thou is largely attributable to five key drivers:

- (1) IFRS balance sheet items that are not recognized in the MVBS (e.g. goodwill) and MVBS balance sheet items that are not recognized in IFRS (e.g. risk margin).
- (2) Revaluation to fair value of assets and liabilities that are valued at amortized cost under IFRS (such as real estate and loans).
- (3) Differences in recognition and valuation of technical provisions and reinsurance recoverables.
- (4) Participations.
- (5) Deferred taxes on the above-mentioned balance sheet differences.

The following table discloses quantitative details on the abovementioned drivers. They have been compiled using the "IFRS adjusted for MVBS scope" balance sheet.

Table 35: Reconciliation between IFRS and MVBS excess of assets over liabilities

€ thou

As of 31 December 2017	
IFRS excess of assets over liabilities	68,601,929
(1) Goodwill and intangible assets	(6,917,124)
Deferred acquisition costs	(16,806,429)
Risk margin	(10,022,271)
(2) Property (before PHP and tax)	9,082,310
Bonds	11,966,658
Loans and mortgages (before PHP and tax)	2,807,471
Subordinated liabilities	(416,069)
(3) Technical provisions net of reinsurance recoverables	36,977,123
(4) Participations ¹	(11,060,876)
(5) Deferred taxes	(4,624,597)
Other	(908,973)
MVBS excess of assets over liabilities	78,679,152
1_See detailed explanations in the chapter "D. Valuation for Solvency Purposes".	

A line-by-line description of the differences between IFRS and MVBS can be found in the chapter "D. Valuation for Solvency Purposes".

E.1.5 Basic Own Funds (after deductions) and available Own Funds

Basic Own Funds are based on the excess of assets over liabilities, amounting to € 78,679,152 thou, which is derived from the consolidated MVBS of all entities belonging to the Group. The consolidation has been done according to IFRS accounting consolidation rules for entities in scope of MVBS and Own Funds reporting. Adjustments to the accounting consolidation data according to Solvency II rules have been made with regard to the recognition and valuation of balance sheet items as well as with regard to the scope of consolidation.

More precisely, any intra-group transactions between the entities belonging to the Group of internal model and standard model entities are eliminated. To the extent that there are intra-group transactions of internal and standard model entities with entities from other financial sector, or with entities included via D&A, that would lead to a double recognition of Own Funds in the Group, these intra-group transactions would be eliminated as well.

In a second step, subordinated liabilities which qualify as basic Own Funds, amounting to € 13,711,540 thou, are added to the consolidated excess of assets over liabilities. These subordinated liabilities almost exclusively consist of subordinated bonds issued or guaranteed by Allianz SE, which are classified as Tier 1 restricted (under transitional rules) or Tier 2 basic Own Funds (Solvency-II-compliant instruments and instruments included as eligible Own Funds under transitional rules). Deductions from the excess of assets over liabilities are made with regard to the foreseeable dividend of Allianz SE amounting to €3,430,000 thou, the share buy-back program announced 9 November 2017 amounting to € 2,000,000 thou, restricted own fund items in respect of ring-fenced funds amounting to \in 3,194 thou as well as for the own shares of Allianz SE amounting to € 262.272 thou

Solo Own Funds which are unavailable to the Group reduce basic Own Funds by a further €9,403,044 thou. This reduction is mainly driven by the unavailable surplus funds of Allianz Lebensversicherung-Aktiengesellschaft, Allianz Private Krankenversicherungs-Aktiengesellschaft, and Deutsche Lebensversicherungs-Aktiengesellschaft, the unavailable amount equal to the value of net deferred tax assets of Allianz of America Inc. as well as the unavailable noncontrolling interests of Euler Hermes S.A., Euler Hermes Reinsurance AG, CreditRAS Vita S.p.A., Appia Investments S.r.l and Allianz Popular Vida Compañía de Seguros y Reaseguros S.A.

Further deductions amounting to € 10,048,229 thou are made for participations in credit institutions, investment firms, and financial institutions as well as institutions for occupational retirement provisions, which mainly relates to Allianz Asset Management of America LLC, Allianz Asset Management GmbH, Pacific Investment Management Company LLC, and Oldenburgische Landesbank Aktiengesellschaft as well as for participation in entities included via D&A method, mainly related to Allianz Life Insurance Company of North America.

In total, the Allianz Group's basic Own Funds amount to ${\small { { \in } { 67,243,953} } }$ thou. There are no ancillary Own Funds. The Group's available Own Funds (excluding Own Funds from other financial sector and from undertakings included via D&A) to meet the consolidated SCR amount to € 67,243,953 thou.

€ thou

The Group's available Own Funds (excluding Own Funds from other financial sector and from undertakings included via D&A) to meet the minimum consolidated SCR (MCR) consist of Tier 1 and Tier 2 basic Own Funds and amount to \in 66,522,608 thou.

E.1.6 Eligible Own Funds (excluding Own Funds from other financial sector and from undertakings included via D&A)

The Allianz Group's eligible Own Funds (excluding Own Funds from other financial sector and from undertakings included via D&A) result

from available Own Funds (excluding Own Funds from other financial sector and from undertakings included via D&A) after applying tier limits.

As of 31 December 2017, the application of tier limits did not lead to a change in the structure or total amount of our eligible Own Funds to meet the consolidated SCR. The application of tier limits on our available Own Funds to meet the minimum consolidated SCR reduced Tier 2 Own Funds by \in 6,600,540 thou, as, by definition, the items in this category are only eligible to cover up to 20% of the minimum consolidated SCR.

The Allianz Group's eligible Own Funds (excluding Own Funds from other financial sector and from undertakings included via D&A) are attributed to the following tiers:

Table 36: Eligible Own Funds (excluding Own Funds from other financial sector and from undertakings included via D&A)

e tiou					
As of 31 December 2017	Total	Tier 1 unrestricted	Tier 1 restricted	Tier 2	Tier 3
Eligible Own Funds (excluding Own Funds from other financial sector and from undertakings included via D&A) to meet the consolidated SCR	67,243,953	52,845,001	3,201,484	10,476,123	721,345
Eligible Own Funds (excluding Own Funds from other financial sector and from undertakings included via D&A) to meet the minimum consolidated SCR	59,922,068	52,845,001	3,201,484	3,875,583	

Our eligible Own Funds to meet the minimum consolidated SCR amount to € 59,922,068 thou and exceed the minimum consolidated SCR of € 19,377,913 thou.

E.1.7 Eligible Own Funds (including Own Funds from other financial sector and from undertakings included via D&A) to meet the Group SCR

Eligible Own Funds (including Own Funds from other financial sector and from undertakings included via D&A) to meet the Group SCR amount to \in 76,393,131 thou and comprise sectoral Own Funds of credit institutions, investment firms and financial institutions amounting to ${\in}\,2,705,104$ thou, sectoral Own Funds of institutions for occupational retirement, amounting to ${\in}\,708,324$ thou, and equivalent Own Funds of entities included via the D&A method amounting to ${\in}\,5,735,750$ thou.

Our sectoral Own Funds consist of $\leq 3,266,096$ thou in Tier 1 unrestricted Own Funds, $\leq 142,209$ thou in Tier 2 Own Funds, and $\leq 5,123$ thou in Tier 3 Own Funds. The Tier 2 Own Funds mainly consist of subordinated bonds issued by Oldenburgische Landesbank Aktiengesellschaft, which are classified as Tier 2 capital according to Article 62 of the Capital Requirements Regulation (CRR).

Equivalent Own Funds of entities included via the D&A method consist of \in 5,727,269 thou in Tier 1 unrestricted Own Funds and \in 8,481 thou in Tier 3 Own Funds.

Table 37: Eligible Own Funds (including Own Funds from other financial sector and from undertakings included via D&A)

As of 31 December 2017	Total	Tier 1 unrestricted	Tier 1 restricted	Tier 2	Tier 3
Eligible Own Funds (including Own Funds from other financial sector and from undertakings included via D&A) to meet the Group SCR	76,393,131	61,838,366	3,201,484	10,618,332	734,949

E.1.8 Structure, amount, and quality of basic Own Funds (after deductions)

The Allianz Group's basic Own Funds (after deductions) amount to \notin 67,243,953 thou and consist of \notin 52,845,001 thou in Tier 1 unrestricted Own Funds, \notin 3,201,484 thou in Tier 1 restricted Own Funds, \notin 10,476,123 thou in Tier 2 Own Funds, and \notin 721,345 thou in Tier 3 Own Funds.

Tier 1 unrestricted Own Funds mainly represent ordinary share capital and share premium of Allianz SE, amounting to \notin 29,075,177 thou, the available part of the surplus funds amounting

to \in 6,690,958 thou mainly relating to Allianz Lebensversicherungs-Aktiengesellschaft, Allianz Private Krankenversicherungs-Aktiengesellschaft and Allianz Vie S.A., the reconciliation reserve amounting to \in 29,049,871 thou, a deduction for the unavailable part of the noncontrolling interests amounting to \in 1,933,194 thou, and capital contribution by Allianz p.l.c., reported as "other Own Funds approved by supervisory authority", which amounts to \in 10,418 thou.

The reconciliation reserve represents the residual of excess of assets over liabilities (\in 78,679,152 thou) after deducting ordinary share capital, share premium related to ordinary share capital, surplus funds, the amount equal to the value of net deferred tax assets, other items approved by supervisory authorities, own shares of Allianz SE

(€ 262,272 thou), foreseeable dividends of Allianz SE (€ 3,430,000 thou), the share buy-back program announced 9 November 2017 (€ 2,000,000 thou) and the restricted own fund items relating to ring-fenced funds (€ 3,194 thou).

Deductions for participations in credit institutions, investment firms and financial institutions and in entities included via D&A method reduced the Tier 1 unrestricted Own Funds by \in 10,048,229 thou.

Tier 1 restricted Own Funds and Tier 2 Own Funds correspond to the available part of subordinated liabilities. Tier 1 restricted Own Funds are included based on transitional rules and amount to € 3,201,484 thou. The Allianz Group does not have any Solvency-IIcompliant restricted Tier 1 instruments, and none of Allianz's existing subordinated debt instruments includes a principal loss absorbency mechanism as would be required to qualify as Tier 1 restricted Own Funds. Tier 2 Own Funds amount to € 10,476,123 thou and consist of instruments that qualify directly or have been included under transitional rules. Tier 3 basic Own Funds relate to the available part of net deferred tax assets.

The following table provides details with regard to the individual basic Own Funds items and the respective classification into tiers:

Table 38: Breakdown of basic Own Funds (after deductions)

As of 31 December 2017	Total	Tier 1 unrestricted	Tier 1 restricted	Tier 2	Tier 3
Ordinary share capital (gross of own shares)	1,169,920	1,169,920	-	-	-
Share premium account related to ordinary share capital	27,905,257	27,905,257	-	-	-
Surplus funds; thereof:	13,686,380	13,686,380	-	-	-
Non-available surplus funds at Group level	6,995,422	6,995,422	-	-	-
Reconciliation reserve ¹	29,049,871	29,049,871	-	-	-
Subordinated liabilities	13,711,540	-	3,235,417	10,476,123	-
An amount equal to the value of net deferred tax assets; thereof:	1,161,841	-	-	-	1,161,841
The amount equal to the value of net deferred tax assets not available at Group level	437,918	-	-	-	437,918
Other items approved by supervisory authority as basic Own Funds not specified above	10,418	10,418	-	-	-
Non-available minority interests at Group level	1,969,704	1,933,194	33,933	-	2,577
Own Funds from the financial statements that should not be represented by the reconciliation reserve and do not meet the criteria to be classified as Solvency II Own Funds		_	-	_	_
Subtotal	86,695,226	71,821,845	3,235,417	10,476,123	1,161,841
Deductions for participations in credit institutions	(2,856,029)	(2,856,029)	-	-	-
Deduction for participations when using D&A or combination of methods	(7,192,200)	(7,192,200)	-	-	-
Total non-available Own Fund items	(9,403,044)	(8,928,616)	(33,933)	-	(440,496)
Total deductions	(19,451,273)	(18,976,844)	(33,933)	-	(440,496)
Basic Own Funds (after deductions)	67,243,953	52,845,001	3,201,484	10,476,123	721,345

1_The reconciliation reserve represents the residual of excess of assets over liabilities after deducting ordinary share capital, share premium related to ordinary share capital, surplus funds, the amount equal to the value of net deferred tax assets, other items approved by supervisory authorities, own shares, foreseeable dividends, and the adjustment for restricted Own Funds items relating to matching adjustment and ring-fenced funds.

Table 39: Breakdown of basic Own Funds (after deductions)

€	thou	

As of 31 December 2016	Total	Tier 1 unrestricted	Tier 1 restricted	Tier 2	Tier 3
Ordinary share capital (gross of own shares)	1,169,920	1,169,920	-	-	-
Share premium account related to ordinary share capital	27,844,664	27,844,664	-	-	-
Surplus funds, thereof:	13,417,580	13,417,580	-	-	-
Non-available surplus funds at Group level	6,824,636	6,824,636	-	-	-
Reconciliation reserve ¹	26,284,015	26,284,015	-	-	-
Subordinated liabilities	14,060,102	-	4,752,347	9,307,755	-
An amount equal to the value of net deferred tax assets, thereof:	2,007,452	-	-	-	2,007,452
The amount equal to the value of net deferred tax assets not available at Group level	830,253	-	-	-	830,253
Other items approved by supervisory authority as basic Own Funds not specified above	10,418	10,418	-	-	-
Non-available minority interests at Group level	1,516,109	1,507,916	5,119	-	3,075
Own Funds from the financial statements that should not be represented by the reconciliation reserve and do not meet the criteria to be classified as Solvency II Own Funds	-	_		-	
Subtotal	84,794,151	68,726,597	4,752,347	9,307,755	2,007,452
Deductions for participations in credit institutions	(2,885,318)	(2,885,318)	-	-	-
Deduction for participations when using D&A or combination of methods	(7,253,565)	(7,253,565)	-	-	-
Total non-available Own Fund items	(9,170,998)	(8,332,551)	(5,119)	-	(833,328)
Total deductions	(19,309,882)	(18,471,435)	(5,119)	-	(833,328)
Basic Own Funds (after deductions)	65,484,270	50,255,163	4,747,228	9,307,755	1,174,124

1_The reconciliation reserve represents the residual of excess of assets over liabilities after deducting ordinary share capital, share premium related to ordinary share capital, surplus funds, the amount equal to the value of net deferred tax assets, other items approved by supervisory authorities, own shares, and foreseeable dividends.

The classification into tiers follows the criteria set out in Articles 93 to 96 of the Solvency II Directive as well as in Articles 69 to 78 of the Solvency II Delegated Regulation. Ordinary share capital (paid-in), share premium related to ordinary share capital, surplus funds, and the reconciliation reserve are classified as Tier 1 unrestricted Own Funds, the amount corresponding to the value of net deferred tax assets is classified as Tier 3 Own Funds. Subordinated liabilities have been classified into Tier 1 restricted and Tier 2, based on the terms and conditions of the respective subordinated liability:

Year of issue	Currency	Notional amount in currency	MVBS value in EUR	Cou- pon in %	Tier	Maturity date	First ordinary call date	Next ordinary call date	Frequency (ordinary calls)
2012	EUR	1,500,000	1,582,975	5.625	2	17 October 2042	17 October 2022	17 October 2022	Quarterly
2012	USD	1,000,000	827,361	5.500	1 restricted	Perpetual bond	26 September 2018	26 September 2018	Daily
2014	EUR	1,500,000	1,558,157	3.375	1 restricted	Perpetual bond	18 September 2024	18 September 2024	Daily
2006	EUR	800,000	804,899	5.375	1 restricted	Perpetual bond	3 March 2011	3 March 2019	Annually
2011	EUR	2,000,000	2,220,078	5.750	2	8 July 2041	8 July 2021	8 July 2021	Quarterly
2011	EUR	500,000	542,720		2	8 July 2041	8 July 2021	8 July 2021	Quarterly
2003	EUR	45,000	45,000	1.400	1 restricted	Perpetual bond	-		
	issue 2012 2012 2014 2006 2011 2011	issue Currency 2012 EUR 2012 USD 2014 EUR 2006 EUR 2011 EUR 2011 EUR	Year of issue Currency amount in currency 2012 EUR 1,500,000 2012 USD 1,000,000 2014 EUR 1,500,000 2006 EUR 800,000 2011 EUR 2,000,000 2011 EUR 500,000	Year of issue Currency amount in currency MVBS value in EUR 2012 EUR 1,500,000 1,582,975 2012 USD 1,000,000 827,361 2014 EUR 1,500,000 1,558,157 2006 EUR 800,000 804,899 2011 EUR 2,000,000 2,220,078 2011 EUR 500,000 542,720	Year of issue Currency amount in currency MVBS value in EUR pon in % 2012 EUR 1,500,000 1,582,975 5.625 2012 USD 1,000,000 827,361 5.500 2014 EUR 1,500,000 1,558,157 3.375 2006 EUR 800,000 804,899 5.375 2011 EUR 2,000,000 2,220,078 5.750 2011 EUR 500,000 542,720 -	Year of issue Currency amount in currency MVBS value in EUR pon in % Tier 2012 EUR 1,500,000 1,582,975 5.625 2 2012 USD 1,000,000 827,361 5.500 1 restricted 2014 EUR 1,500,000 1,558,157 3.375 1 restricted 2006 EUR 800,000 804,899 5.375 1 restricted 2011 EUR 2,000,000 2,220,078 5.750 2 2011 EUR 500,000 542,720 - 2	Year of issue Currency amount in currency MVBS value in EUR pon in % Tier Maturity date 2012 EUR 1,500,000 1,582,975 5.625 2 17 October 2042 2012 USD 1,000,000 827,361 5.500 1 restricted Perpetual bond 2014 EUR 1,500,000 1,558,157 3.375 1 restricted Perpetual bond 2006 EUR 800,000 804,899 5.375 1 restricted Perpetual bond 2011 EUR 2,000,000 2,220,078 5.750 2 8 July 2041 2011 EUR 500,000 542,720 - 2 8 July 2041	Year of issue Currency amount in currency MVBS value in EUR pon in % Tier Maturity date First ordinary call date 2012 EUR 1,500,000 1,582,975 5.625 2 17 October 2042 17 October 2022 2012 USD 1,000,000 827,361 5.500 1 restricted Perpetual bond 26 September 2018 2014 EUR 1,500,000 1,558,157 3.375 1 restricted Perpetual bond 18 September 2024 2006 EUR 800,000 804,899 5.375 1 restricted Perpetual bond 3 March 2011 2011 EUR 2,000,000 2,220,078 5.750 2 8 July 2041 8 July 2021 2011 EUR 500,000 542,720 - 2 8 July 2041 8 July 2021	Year of issue Currency amount in currency MVBS value in EUR pon in % Tier Maturity date First ordinary call date Next ordinary call date 2012 EUR 1,500,000 1,582,975 5.625 2 17 October 2042 17 October 2022 17 October 2022 2012 USD 1,000,000 827,361 5.500 1 restricted Perpetual bond 26 September 2018 26 September 2018 2014 EUR 1,500,000 1,558,157 3.375 1 restricted Perpetual bond 18 September 2024 18 September 2024 2006 EUR 800,000 804,899 5.375 1 restricted Perpetual bond 3 March 2011 3 March 2019 2011 EUR 2,000,000 2,220,078 5.750 2 8 July 2041 8 July 2021 8 July 2021 2011 EUR 500,000 542,720 - 2 8 July 2041 8 July 2021 8 July 2021

Table 40: Subordinated bonds outstanding as of 31 December 2017 – counted under transitional rules

All instruments that are counted as eligible Own Funds under transitional rules are subordinated bonds or loans that did qualify as eligible Own Funds under Solvency I as per year-end 2015. Five of the seven instruments listed above have been issued by Allianz in 2011 or thereafter. These instruments meet almost all criteria required to directly qualify as Tier 2.

Table 41: Subordinated bonds outstanding as of 31 December 2017 – not counted under transitional rules

lssuer	Year of issue	Currency	Notional amount in currency	MVBS value in EUR	Cou- pon in %	Tier	Maturity date	First ordinary call date	Next ordinary call date	Frequency (ordinary calls)
Allianz SE, Munich	2015	EUR	1,500,000	1,496,444	2.241	2	7 July 2045	7 July 2025	7 July 2025	Quarterly
	2013	EUR	1,500,000	1,635,821	4.750	2	Perpetual bond	24 October 2023	24 October 2023	Quarterly
	2017	EUR	1,000,000	997,048	3.099	2	6 July 2047	6 July 2027	6 July 2027	Quarterly
	2014	CHF	500,000	434,991	3.250	2	Perpetual bond	4 July 2019	4 July 2019	Daily
	2016	USD	1,500,000	1,066,276	3.875	2	Perpetual bond	7 March 2022	7 March 2022	Daily
	2017	USD	600,000	499,771	5.100	2	30 January 2049	30 January 2029	30 January 2029	Quarterly

E.1.9 Nature of the restrictions to the transferability and fungibility of Solo Own Funds

Solvency II has introduced availability constraints linked to the fungibility and transferability concepts. Components of Solo Own Funds which cannot effectively be made available for the Group (in the following called "unavailable Solo Own Funds") are subject to a limitation with regard to their inclusion in eligible Own Funds. The limitation is generally defined by the Solo entity's contribution to the Group Solvency Capital Requirement. Any unavailable Solo Own Funds of an entity exceeding that entity's contribution to the Group Solvency Capital Requirement are defined as "unavailable Solo excess Own Funds" and need to be deducted – and therefore do not count as eligible Own Funds. Eligible Own Funds of a Solo entity are considered fungible and/or transferable if they meet the following conditions:

- Fungibility: Own Funds items are not subject to legal or regulatory requirements restricting the ability of these items to absorb all types of losses wherever they arise in the Group.
- Transferability: There are no legal or regulatory requirements restricting the transferability of assets to other Solo entities within the Group.
- Timing restriction: Transferability and fungibility restrictions which can be removed within the next nine months do not have to be taken into account when determining unavailable Own Funds. The sale of a subsidiary might be considered as a potential removal of any transferability and fungibility restrictions relating to this subsidiary's Own Funds.

thou

Solvency II legislation provides a concrete list of Own Funds items that have to be considered or are assumed to be unavailable at Group level:

- The two Own Funds items mentioned below are always and mandatorily unavailable without any option to demonstrate otherwise:
 - surplus funds and
 - ordinary share capital called up but not paid-in.
- The Own Funds items mentioned below are assumed to be unavailable, but the Solo entity has the option to credibly demonstrate that the unavailability assumption for the respective Own Funds item is inappropriate in light of the entity's specific circumstances:

- ancillary Own Funds,
- preference shares,
- subordinated mutual member accounts,
- subordinated liabilities, and
- an amount equal to the value of net deferred tax assets.
- Non-controlling interests in an insurance or insurance holding company's eligible Own Funds or in ancillary service undertakings cannot be considered to be effectively available for covering the SCR of the Group.

As of 31 December 2017, we made deductions amounting to \notin 9,403,044 thou for unavailable Solo Own Funds. These deductions are mainly related to:

Table 42: Overview of major deductions relating to unavailable Solo Own Funds by legal entity ε thou

As of 31 December 2017	Own Fund Item	Amount of unavailable Own Funds	Amount of contribution to Group SCR	Deduction from eligible Own Funds
Allianz Lebensversicherungs-Aktiengesellschaft	Surplus funds	10,589,455	4,376,892	6,212,563
Allianz Private Krankenversicherungs-Aktiengesellschaft	Surplus funds	1,083,000	410,133	672,867
Deutsche Lebensversicherungs-Aktiengesellschaft	Surplus funds	134,685	24,694	109,992
Euler Hermes S.A.	Non-controlling interests	542,705	407,959	134,745
Euler Hermes Reinsurance AG	Non-controlling interests	566,382	452,383	113,999
Allianz Popular Vida Compañia de Seguros y Reaseguros S.A	Non-controlling interests	300,890	170,234	130,656
CreditRAS Vita S.p.A.	Non-controlling interests	689,537	362,303	327,234
Appia Investments S.r.L.	Non-controlling interests	456,969	-	456,969
Allianz of America Inc.	Net deferred tax assets	505,473	76,466	429,007
Other				815,012
Total				9,403,044

E.1.10 Own Funds movements over the reporting period

Over the reporting period from 1 January 2017 to 31 December 2017, eligible Group Own Funds increased from \in 75,337,591 thou to \in 76,393,131 thou, a difference of \in 1,055,540 thou. The following table shows the main drivers for this increase in Own Funds:

Table 43: Own Funds movement

€ thou

Life/He	alth Property-Casualty	Asset Management	Corporate and Other	Group
Eligible Own Funds as of 1 January 2017				75,337,591
Regulatory changes/model changes				2,951,210
Solvency II operating earnings 5,635	787 5,167,591	2,334,965	(1,895,128)	11,243,215
Market impact including foreign currency translation effects 2,746	708 126,695	(120,033)	320,861	3,074,230
Capital management/management actions				(9,159,421)
Other changes				(7,053,695)
Eligible Own Funds as of 31 December 2017				76,393,131

Regulatory changes and model changes include Group model changes (including the negative interest rate model). The amount of \in 2,951,210 thou is after taxes and includes changes to transferability restrictions that resulted from model changes.

The increase in eligible Group Own Funds was largely driven by Solvency II pre-tax operating earnings, which amounted to \in 11,243,215 thou. In our Life/Health business segment, our Solvency II operating earnings are higher than our operating IFRS results

due to an excellent new business value contribution. In our business segments Non-life and Asset Management, Solvency II operating earnings are close to the operating IFRS results.

Market impacts including foreign currency translation effects led to a \in 3,074,230 thou increase in the eligible Own Funds of the Group.

The capital management total of \in 8,322,812 thou mainly relates to dividend accrual, which amounted to \in 3,430,000 thou, and the share buy-back programs, which totaled \in 5,000,000 thou. Management actions decreased our eligible Own Funds by \in 836,608 thou, which was primarily due to impacts from the 15%

acquisition of Euler Hermes S.A. shares and the acquisition of LV= General Insurance.

Other changes include particularly \notin 4,742,534 thou in taxes and \notin 1,972,584 thou for changes in transferability restrictions for surplus funds, non-controlling interests, and net deferred tax assets. Taxes comprise the changes in tax positions in the MVBS, including taxes in IFRS income statements, deferred taxes in the IFRS shareholders' equity, and deferred taxes on IFRS-MVBS revaluation differences.

The increase in eligible Group Own Funds is allocated to the following tiers:

Table 44: Change in Own Funds per tier

€ thou

	Total	Tier 1 - unrestricted	Tier 1 - restricted	Tier 2	Tier 3
As of 1 January 2017	75,337,591	59,768,819	4,747,228	9,456,085	1,365,459
As of 31 December 2017	76,393,131	61,838,366	3,201,484	10,618,332	734,949
Change over reporting period	1,055,540	2,069,547	(1,545,744)	1,162,247	(630,510)

The majority of the above-mentioned changes to eligible Group Own Funds relate to Tier 1 unrestricted Own Funds.

Tier 1 restricted Own Funds decreased due to the redemption of \in 1,400,000 thou subordinated debt in the first quarter of 2017. Tier 2 Own Funds were increased through issuance of \in 1,000,000 thou and USD 600,000 thou in subordinated debt in the first quarter of 2017. Further minor changes to Tier 1 restricted and Tier 2 Own Funds resulted from changes of interest rates and foreign exchange rates, which impacted the MVBS valuation of subordinated debt. Under Solvency II, changes in the issuers' own credit standing must not be reflected in the valuation of subordinated debt. For this reason, MVBS values can differ from observable market values.

Changes to Tier 3 relate to changes in the available amount of net deferred tax assets.

E.1.11 Subsequent events with impact on Own Funds in future

EULER HERMES

In November and December 2017, the Allianz Group increased its share of the Euler Hermes share capital (excluding treasury shares held by Euler Hermes) to approximately 78%. Through a simplified cash tender offer in January and February 2018, as well as the following acquisition of further Euler Hermes shares, the Allianz Group extended its ownership of Euler Hermes to 93.86% (excluding the treasury shares) until 22 February 2018.

In April 2018 Allianz initiated the necessary steps for a squeezeout procedure by launching a further simplified cash tender offer. With this tender offer, Allianz Group increased its share to 94.91% (excluding the treasury shares) as of 20 April 2018. The squeeze out of the remaining free float shares (3.64% of the share capital) was conducted on 27 April 2018 as announced by the French securities and markets authority Autorité des Marchés Financiers on 24 April 2018.

OLDENBURGISCHE LANDESBANK AKTIENGESELLSCHAFT

As of 31 December 2017, Oldenburgische Landesbank Aktiengesellschaft has been included in our eligible Own Funds with its sectoral Own Funds. On 7 February 2018, the sale of Oldenburgische Landesbank Aktiengesellschaft was completed. This will decrease our eligible Own Funds by approximately € 0.4 bn as of 31 March 2018.

ALLIANZ LIFE INSURANCE COMPANY OF NORTH AMERICA

Starting 1Q 2018, as agreed with the Group regulator in the context of the D&A approval for Allianz Life Insurance Company of North America (AZ Life US), the AZ Life US equivalent Own Funds contribution to Group Own Funds will be reduced by a group availability restriction of 50% of the RBC Company-Action-Level requirement. As the RBC Company-Action-Level requirement at year-end 2017 is approximately € 1.6 bn, 50% is approximately € 0.8 bn.

SHARE BUY-BACK

On 9 November 2017, Allianz SE announced the launch of a second share buy-back program with a volume of up to \in 2,000,000 thou. The program started at the beginning of 2018 and will be executed in the first six months of 2018. Allianz SE will cancel all repurchased shares.

With the exception of the share buy-back program, the abovementioned events are not reflected in the eligible Group Own Funds reported as of 31 December 2017, as they occurred subsequently.

E.2 SOLVENCY CAPITAL REQUIREMENT AND MINIMUM CAPITAL REQUIREMENT

As of 31 December 2017, the Allianz Group's Solvency II Capital Requirement (SCR) amounted to ${\rm \in}$ 33,316,733 thou.

The minimum consolidated Group Solvency II Capital Requirement (MCR) was \in 19,377,913 thou.

A breakdown of the SCR by different risk modules in the standard formula as well as different risk categories in the internal model is shown in chapter "C. Risk Profile", table 18, "Solvency II Capital Requirement per risk category". The table also contains information on the components used to calculate the consolidated Group SCR. As of 31 December 2017, the SCR and the MCR figures for Allianz Group were considered to be final and were not subjected to further supervisory assessment.

Compared to 2016, the overall Group SCR decreased from \notin 34,580,160 thou to \notin 33,316,733 thou. The drop in Solvency II Capital Requirement was mainly due to favorable market developments, specifically an increase in interest rates and a tightening of credit spreads. Management actions predominantly driven by M&A transactions increased the SCR, which was mostly offset by business evolution.

E.2.1 Use of standard formula and simplifications

For entities that use the standard formula to determine their Solo SCRs, standard formula results are used for the aggregation of the Group SCR. Simplifications are applied in the "counterparty default" risk module of the standard formula calculations.

E.2.2 Use of undertaking-specific parameters in the standard formula

The following entities within the Allianz Group have received supervisory approval to use undertaking-specific parameters (USP) in computing their SCR according to the standard formula:

Table 45: Undertaking-specific parameters used by entities within the Allianz Group

Entity	USP used				
Fragonard Assurance S.A	Standard deviation for non-life premium risk				
AGA International	Standard deviation for non-life premium risk				

The impacts of the application of local USPs on both the SCR and the MCR of the Allianz Group were below 1%.

E.2.3 Inputs used for the MCR calculation

The Group MCR is determined by adding up the Solo MCRs of the (re)insurance entities consolidated for the Group SCR calculation.

E.3 USE OF THE DURATION-BASED EQUITY RISK SUB-MODULE IN THE CALCULATION OF THE SOLVENCY CAPITAL REQUIREMENT

Germany did not use the possibility of a duration-based equity risk sub-module. Consequently, neither did the Allianz Group.

E.4 DIFFERENCES BETWEEN THE STANDARD FORMULA AND ANY INTERNAL MODEL USED

This section describes the scope and usage of the internal model, the underlying methodology, and aggregation procedure, concluding with an overview of the differences between the internal model and the standard formula.

E.4.1 Scope and usage of the internal model

For business units covered by the internal model and their description, please refer to the QRT S.32.01.22 in the Appendix. The risk categories covered by the internal model are presented and explained in chapter "C. Risk Profile". The scope of the internal model has also been described in section "B.3.4.2 Internal risk capital model for quantifiable risks".

The internal model is at the core of our risk management framework. It is used to measure the quantifiable risks of the Allianz Group, to steer our business in areas such as capital management, – specifically regarding the dividend policy of the Group and to measure the return on risk capital for all business activities. For a detailed description of the various purposes for which Allianz Group uses its internal model, please refer to section "B.3.4.1 Risk-based steering and risk management".

E.4.2 Methodology underlying the internal model

Our internal model is based on a Value at Risk (VaR) approach using Monte Carlo simulation. Risk calculation begins with the market value balance sheet, attributing each asset and liability position to relevant risk drivers and associated risk categories. A bond's value, for example, will be impacted by the respective risk-free interest rate curve and credit spread curve (amongst other things). As a result, it will be covered by the respective market risk categories such as interest rate, credit-spread or currency risk, as well as the credit risk category.

Risk capital is defined as the change in economic net fair value of assets and liabilities over the projected period, based on the underlying distribution assumptions for each risk factor. More specifically, we determine the maximum loss in the portfolio value of our businesses in the scope of the model within a specified timeframe ("holding period", one year) and probability of occurrence ("confidence level", 99.5%). Risk capital is computed from the simulated profit and loss distribution, where all assets and liabilities are revalued in each scenario based on simulated realization of all risk factors.

Wherever possible, distributions are calibrated to market data or our own internal historical data, for example, in setting actuarial assumptions. In addition, we consider recommendations from the insurance industry, supervisory authorities, and actuarial associations.

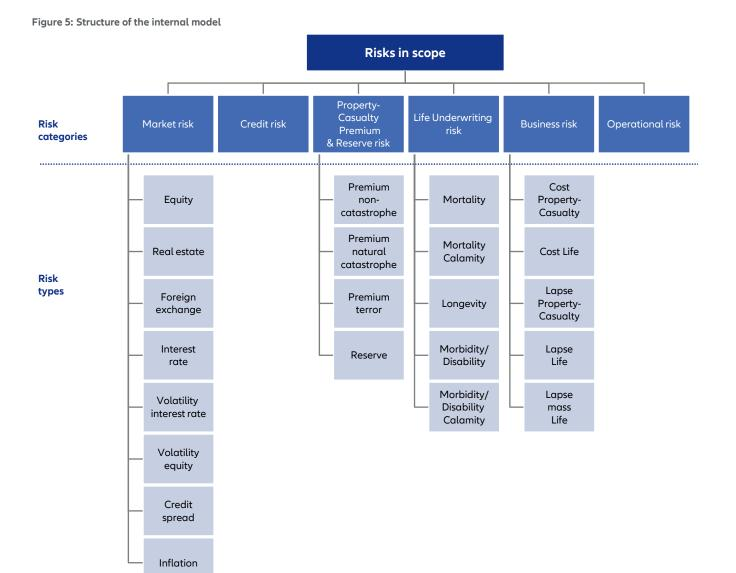
The internal model contains a range of risk categories, which can be subdivided into risk types. For each of these two levels, the internal model provides risk figures on a stand-alone basis – i.e. before diversification to other risk types or categories – but also at an aggregated level which takes account of diversification (see section "E.4.3 Aggregation and capital add-ons"). A more detailed description of each risk category can be found in the chapter "C. Risk Profile".

Allianz performs several stress tests for market risks (also known as parametric stresses) as well as for underwriting risks on a regular and ad-hoc basis. Parametric stresses are standardized shocks on single or multiple risk factors and categories. The parametric shocks have impacts on both our Own Funds and our risk capital. Examples of sensitivities are:

- Equity sensitivities: These kinds of stress tests deal with the sensitivity of Allianz's exposures with respect to shocks on the respective market indices. The price of all equities (traded as well as non-traded indices) without considering real estate indexes changes by + 30% or -30%, relatively.
- Interest rate sensitivities: These stress tests measure the impact on Allianz's positions when interest rates are impacted up or down by a parallel basis points (bps) shock. The shock sizes considered are IR +/- 100 bps and IR +/- 50 bps). The interest rate shocks described in this section also consider the effect of anchoring to certain ultimate forward rates.
- Combined sensitivities: These sensitivities combine the impact of applying shocks on multiple market factors. For example, a combined shock on interest rates and equity market factors where interest rates are shocked by -50 bps and equities by -30%.

The shocks on underwriting risks are simulated by identifying one-inten-years non-market risk events and calculating their corresponding impact on the Allianz Group.

The following two figures show the risk categories contained in the internal model and, for the sake of comparison, the structure of the standard formula.



Solvency II SFCR 2017 – Allianz Group

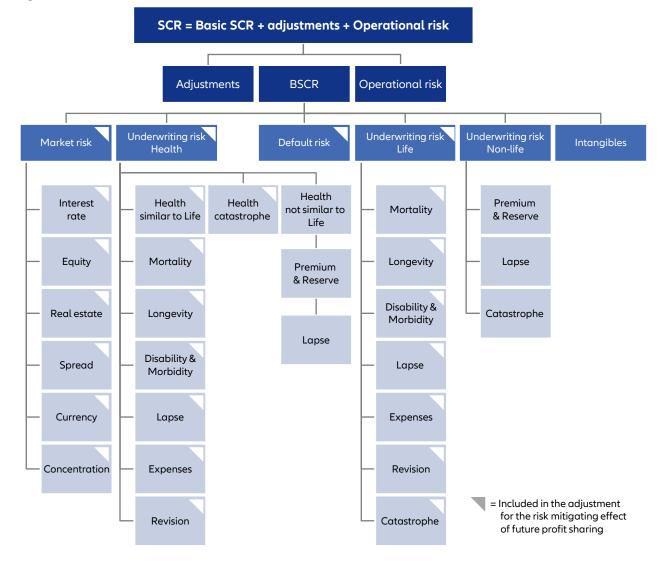


Figure 6: The structure of the standard formula

E.4.3 Aggregation and capital add-ons

For the aggregation of risks, we use an industry-standard approach based on Gaussian copulas. A correlation matrix defines the interdependencies between the risks modeled by the copula. Wherever possible, we derive correlation parameters for each pair of market risks using historical market data, considering quarterly observations over more than a decade. In case historical market data or other portfolio-specific observations are insufficient or not available, correlations are set according to a well-defined group-wide process. This is done by a dedicated internal committee, the Correlation Settings Committee, which combines the expertise of risk and business experts. We define correlation parameters in such a way that they will represent the joint movement of risks under adverse conditions.

As described in the diversification section of the chapter "C. Risk Profile", diversification is driven by the fact that different risks are not fully dependent on each other and not all risks materialize at the same time. This is reflected by the correlations underlying the internal model. The internal model considers a correlation between all risk driver pairs modeled while the standard model considers intra- and inter-risk categories. Therefore, the diversification benefit in the internal model is larger than in the standard model. Additional details will be provided in the next section. For further information on Group diversification effects, please refer to the chapter "C. Risk Profile".

To determine our diversified risk capital, the change in economic value is computed for the 200-year event based on the joint occurrence of risks, applying the methodology described in the previous section.

Another set of effects called "internal model capital buffers" are considered for different reasons, such as:

- to compensate for potentially insufficient quality of the liability replicating portfolio and ensure that the risk capital will not be underestimated, or
- in cases where the risk-mitigating effect of policyholder participation might be higher than the buffer provided by future discretionary benefits ("multi-usage of buffers").

Additional capital requirements are taken into account for entities that are not included in the scope of the internal model. For insurance

entities, these requirements are based on the standard formula. For entities considered according to third-country equivalence principles (mainly Allianz Life US), these requirements are based on the respective local capital requirements. Non-insurance entities are included according to their respective sectoral capital requirements, for example, banks or asset managers. These additional capital requirements of the entities that do not apply the internal model are aggregated to the Group Solvency II Capital Requirement based on a factor-based approach. The factor-based approach ensures that the diversification benefit to the Group is appropriately accounted for.

The Allianz Group applies only one internal model for both Group and local SCR calculations. Local model components can be used. However, the responsibility for the local model components and their calibration lies with the local entity and the components are subject to Group review and validation.

E.4.4 Main differences per risk module between the internal model and the standard formula

A fundamental difference between the standard formula and internal model is that the standard formula uses factor-based shock scenarios while the internal model derives the risk capital by simulating each risk driver (and its corresponding economic profit and loss impact) based on its assumed distribution and interdependence with other risk drivers.

The following table gives an overview of differences between the standard formula and the internal model by risk module:

Table 46: Overview of differences between the standard formula and the internal model by risk module

Risk module	Standard formula (factor-based approach)	Internal model (stochastic simulation)
Equity	Three standardized equity shocks, depending on classification of equity investments	Underlying distribution for each equity risk factor modeled is calibrated to market data
	- 39% for equities listed in countries that are members of EEA or OECD (type 1)	- 35 % - 74 % for modelled indices
	- 49% for remaining equity-type investments, commodities, and alternative	- 10% - 80% for private equity, depending on risk classification
	investments (type 2) - Symmetric adjustment is applied to 39% and 49%, base shocks depending on the relation between the current and the average historical market level. For qualifying infrastructure equity investments, only 77% of the symmetric adjustment is applied	 Aggregation is based on correlations between different risk factors calibrated to marke data and expert estimates
	- Aggregation of equity shocks based on simplified correlation assumption of 0.75	
nterest rate	 Pre-defined up/down shocks as percentage change to the EIOPA risk-free rates varying by term to maturity from 20% to 75%. Minimum up-shock of 100 bps 	 Underlying distributions of interest rate term nodes are calibrated to market data for each interest rate curve modeled
	- Worst case of up and down scenario determines capital requirements	- Various changes in the yield curve considered, such as twists
Property	– 25 % for all properties	- Country/sector-specific real-estate indices with shocks ranging from 19 % - 33 %
Spread	Spread risk is subdivided into three categories for bonds and loans, securitizations, and credit derivatives. Shock impacts are calculated using a pre-defined methodology for each category, and summed up to obtain the overall spread module figure	Modeling of various spreads differentiated by, e.g., sector, rating, country/region. The underlying distribution of each spread modeled is calibrated to market data. The main differences are:
	 For bonds, loans, and securitizations, shock factors depend on the respective modified duration and credit rating. No spread risk on certain bonds and loans (e.g. EEA sovereign bonds) denominated and funded in domestic currency 	 EEA sovereign bonds, AAA and AA rated non-EEA sovereign bonds, supranational bond and mortgage loans on residential property are not exempt from spread risk Shocks for securitization which are calibrated under the internal model are lower than
	- Credit derivatives: shock factors for an increase in spreads depend on the credit rating of the underlying. Down shock of 75% for all ratings. Shock is then determined by the larger resulting capital requirement.	 those in the standard formula, which can be as high as 100 % Aggregation based on correlations between modeled spreads, calibrated to market da and on expert estimates
Currency	- +/- 25% for each currency, except for currencies pegged to the EUR	– (19) % - 34% for different currencies vs. EUR
	- Worst-case scenario is selected for each currency	
	- No diversification/netting of cross currencies	
Concentration	Formula based on exposure, rating, and total assets held	Implicitly covered in the credit risk models and via diversification in market risk modules
Credit risk/counterparty	Scope: Limited to specific exposure types	Scope: Much broader scope including
default risk	 Type 1: Mainly reinsurance arrangements, derivatives, cash at bank, deposits with ceding undertakings, and commitments Type 2: Mainly receivables, policyholder debtors, retail mortgage loans 	 Investment portfolio: Fixed-income investments, cash positions, derivatives, securities lending and structured transactions, receivables, off-balance exposures (e.g. guarantee and commitments)
	 – Type 2: Mainty receivables, policyholaer debtors, retai montgage toans – Counterparty default risk module does not contain bond portfolio and credit 	- Reinsurance exposures
	insurance	- Credit insurance exposures
	 Methodology: Closed-formula approach to determine, for exposures in scope of the module, possible losses resulting from unexpected counterparty default Parameters: Assigned according to Delegated Regulation (e.g. PDs, LGDs). PDs 	 Methodology: Portfolio model based on Monte Carlo simulation and covering default and migration risk. Loss distribution is determined by taking into account interdependencies and exposure concentrations.
	predominantly based on ratings from external rating agencies	 Parameters: Mostly own internal estimates (e.g. PDs, LGDs). Ratings derived via an internal rating approach which is based on long-term ratings from rating agencies
Inderwriting risk for	- Mortality risk: 15% increase in mortality rates, 0.15% mortality calamity	- Mortality risk: Based on company experience, 0.15 % mortality calamity
ife and Health	- Longevity risk: 20% decrease in mortality rates	- Longevity risk: Modified Lee-Carter model
	- Morbidity risk: 35% increase in the first year, 25% thereafter 20% decrease for	- Morbidity risk: Based on company experience
	recovery rates – Lapse risk: the lowest of 50 % up and down shock and 70 %/40 % mass lapse shock,	 Lapse risk: Shocks are calibrated from historical data. Country specific calibration possible
	depending on business type (retail/non-retail). – Expense risk: 10 % increase in expenses + 1 % increase in expense inflation	 Expense risk: as standard model but entity-specific calibration possible. In addition, the internal model allows for new-business risk, which is not modeled under the standard formula

Risk module	Standard formula (factor-based approach)	Internal model (stochastic simulation)		
Underwriting risk for	In the standard formula, a factor-based approach is used to estimate the combined	In the internal model, premium non-catastrophe and reserve risk is modeled individually:		
Non-life & Health (not similar to life technics) – Premium and reserve risk	premium and reserve risk: – Standard volatility factors (market averages) by Solvency II line of business are	 Actuarial models are fitted to local company-specific data, leading to a reflection of a company's individual risk profile 		
	applied to different volume measures, such as net earned premiums and net claim reserves	 Standard actuarial techniques such as frequency / severity modeling and bootstrapping are used 		
	 In a linear correlation approach, values are aggregated over Solvency II lines of business and risk modules using pre-defined correlations 	 The granularity of the modelling is more detailed than S II line of business and in line with the risk profile observed in the companies 		
	 Different submodules for Non-life and Health (not similar to life technics) Solvency II lines of business Allowance for geographical diversification based on 18 regions 	 Reinsurance application for premium risk is more advanced in the internal model, as single large losses are modeled separately and non-proportional reinsurance contracts can be applied The aggregation method used is based on a Copula approach 		
Underwriting risk for Non-life & Health (not	 Catastrophe risk is split in 4 modules: Natural Catastrophe, Non-proportional Property Reinsurance, Man-made, Other 	 - Natural catastrophe risk is based on probabilistic models, which use special modeling techniques to combine portfolio data (such as the geographic distribution and 		
similar to life technics) – Catastrophe risk	- Standardized shock scenarios are applied as specified by the delegated Acts	characteristics of insured objects and their values) with simulated natural disaster scenarios to estimate the magnitude and frequency of potential losses		
	 The 1-in-200-year-loss Natural Catastrophe is largely based on shocked sums insured and gross premiums. Reinsurance is applied based on the consideration of 	– Man-made risk is modeled together with premium Non-catastrophe risk		
	single events. Separate approach for Health Catastrophe risk (Mass Accident, Accident Concentration and Pandemic modules)	 Reinsurance can be reflected, e.g. single event losses are simulated and mitigated with the respective reinsurance arrangement, if applicable 		
Underwriting risk for Non-life & Health (not similar to life technics)	– Only lapse risk is considered with focus on deterioration of future earnings	– Both the lapse and the cost risk are explicitly modeled with a focus on cost coverage		
– Business risk				
Loss-absorbing capacity of tax	 The adjustment is equal to the change in value of deferred taxes that results from an instantaneous loss of an amount equal to the Basic Solvency Capital Requirement (BSCR) plus capital requirement for operational risk plus adjustment for the loss-absorbing capacity of technical provisions. Under the standard formula, only the corporate tax rate is considered 	 The tax relief on risk capital is based on tax rates applied to the overall market value balance sheet shock in the 99.5 %-quantile scenario, capped by the level of net deferred tax liabilities plus loss carryback capacity. In the internal model framework, a separate tax rate for equities is considered in addition to the corporate tax rate 		
Loss-absorbing capacity of technical provisions	 Ensures that for participating business there is no multiple usage of the future discretionary benefit buffers (FDB) 	 As SCR figures are calculated directly on a net basis, based on replicating portfolios t technical provisions, they already include the loss-absorbing capacity of technical pro 		
·	 The BSCR is calculated with and without allowance for FDB and the total relief is limited to the current value of FDB 	sions		
Intangible asset risk	- 80% of intangible assets recognized	- Intangible asset risk is not covered by the internal model		
Operational risk	- Factor-based approach based on earned premium amount and technical	- Scenario-based risk modeling approach		
	provisions	- Risk identification within each entity		
		- Aggregation of operational risks based on loss frequency and loss severity distributions		
Aggregation	– Simple correlation approach with predefined correlations between risk modules	 Aggregation based on correlation matrix calibrated where possible to available market data or based on expert judgment in case no or limited data is available 		
		- Aggregation model (Copula approach)		

With regard to market risk, besides the differences listed in the table above, there is a structural difference between the internal model and the standard formula in the way they reflect volatility risk: While the internal model explicitly accounts for interest rate and equity volatility risk, the standard formula does not contain a dedicated risk module for volatility risks.

For Non-life underwriting risk, the difference in the risks covered by the internal model compared to the standard formula is very limited. As shown above, there are differences in the modelling approach. For Life/Health underwriting risk, the covered risks deviate; the internal model covers both longevity risks for pension obligations for employees and a new-business shock for the expense risk in Germany, whereas both these risks are not accounted for in the standard formula. All other risk categories under the internal model are also covered, if only implicitly, by the standard formula.

Another difference concerns the credit risk module: In contrast to the standard formula, the internal credit risk module covers the entire bond and loan portfolio as well as credit insurance exposures. This allows us to model diversification and concentration effects across all credit-risk-bearing exposures.

As inputs for the internal model and the calibration of parameters, we use a variety of data sources as mentioned in the sections "E.4.2 Methodology underlying the internal model" and "E.4.3 Aggregation and capital add-ons". The data used is deemed appropriate since we use available market data or own company data, wherever possible, to ensure the calibration of the model reflects economic reality as far as possible.

Whenever available, we use model and scenario parameters derived from historical data to characterize future possible risk events. If future market conditions differ substantially from the past, for example in an unprecedented crisis, our VaR approach may be too conservative or too liberal in ways that are difficult to predict. Therefore, to mitigate reliance on historical data, we complement our VaR analysis with stress testing.

Where reasonable, the input data is identical to the data used for other purposes, e.g. for local GAAP or IFRS accounting. The appropriateness of this data is verified regularly both internally and by external auditors.

E.5 NON-COMPLIANCE WITH THE MINIMUM CAPITAL REQUIREMENT AND NON-COMPLIANCE WITH THE SOLVENCY CAPITAL REQUIREMENT

Given our capitalization of 229%, as of 31 December 2017, and the stress-tests conducted (as described in previous chapters), non-compliance of the Allianz Group with its Solvency Capital Requirement or minimum consolidated Group Solvency Capital Requirement is not foreseeable.

E.6 ANY OTHER INFORMATION

All material information regarding capital management has been addressed in the previous sections.



SIMPLIFIED OVERVIEW OF THE ALLIANZ GROUP STRUCTURE

This overview is simplified. It focuses on major operating entities and does not include all entities of the Allianz Group. Also, it does not show whether a shareholding is direct or indirect. This overview shows the status as of 31 December 2017.

Allianz SE

•								•
H4 – Operations, Allianz Partners	H5 – Insurance Western & Southern Europe, Asia Pacific, Middle East, Africa, India		H6 – Insurance Iberia & Latin America, Legal , Compliance, M & A	H7 – Insurance German Speaking Countries and Central & Eastern Europe		H8 – Asset Management, US Life Insurance	H9 – Global Insurance Lines & Anglo Markets	
Allianz Partners S.A.S. France, Saint-Ouen	Allianz S.p.A. Italy, Trieste	Allianz Vie S.A. France, Paris la Défense	Allianz Compañía de Seguros y Reaseguros S.A. Spain, Barcelona	Allianz Lebens- versicherungs-AG Germany, Stuttgart	Allianz Private Kranken- versicherungs-AG Germany, Munich	Pacific Investment Management Company LLC United States,	Allianz Global Corporate & Specialty SE Germany, Munich	Allianz Australia Limited Australia, Sydney
	Allianz Benelux S.A. Belgium, Brussels	Allianz Allianz Allianz Allianz Allianz Benelux SA. IARD SA. Popular SL. Versicherungs-AG Beratungs- PIMO Belgium, France, Spain, Germany, und Vertriebs-AG Deutschlam Brussels Paris la Défense Madrid Munich Germany, Munich Germany	Dover (DE) PIMCO Deutschland GmbH Germany,	Allianz Global Risks US Insurance Company Corp. United States,	Allianz p.l.c. Ireland, Dublin			
	Allianz Allianz Hellas Companhia de Oldenburgische Allianz Nederland Groep N.V. Insurance Seguros Allianz Landesbank AG Elementar Allia Netherlands, Company S.A. Portugal S.A. Germany, Versicherungs-AG Global Invest	Munich Allianz Global Investors GmbH Germany,	Group SA Unite	Allianz Insurance plc United Kingdom, Guildford				
	Allianz Hayat ve Emeklilik A.S. Turkey, Istanbul	Allianz Yasam ve Emeklilik A.S. Turkey, Istanbul	Allianz Latin America (Brazil, Argentina, Colombia, Mexico)	Allianz Suisse Versicherungs- Gesellschaft AG Switzerland, Wallisellen	Allianz Elementar Lebens- versicherungs-AG Austria, Vienna	Frankfurt am Main Allianz Global Investors U.S. Holdings LLC United States,	Paris la Défense	JSC Insurance Company Allianz Russia, Moscow
	Allianz Sigorta A.S. Turkey, Istanbul	Allianz MENA (Egypt, Lebanon)		Allianz Suisse Lebensversicherungs- Gesellschaft AG Switzerland, Wallisellen	TU Allianz Polska S.A. Poland, Warsaw	Dover (DE) Allianz Global Investors Asia Pacific Group		
	Allianz Taiwan Life Insurance Co. Ltd. Taiwan, Taipei	Allianz Malaysia Berhad p.l.c. Malaysia, Kuala Lumpur		Allianz pojistovna a.s. Czech Republic, Prague	Allianz Hungária Biztosító Zrt. Hungary, Budapest	Allianz Life Insurance Company of North America		
	Allianz other Asia Pacific (Indonesia, Thailand)			Allianz- Slovenská poisťovna a.s. Slovakia, Bratislava	Allianz other CEE (Croatia, Bulgaria, Romania)	United States, Minneapolis (MN)		
							H1 – Chairman of th	
							H2 – Finance, Contr	olling, Risk
							H3 – Investment Ma	-
							do not have major o area of responsibilit not shown in the ove	pperating entities in the ies and are therefore erview.

QUANTITATIVE REPORTING TEMPLATES

QRT S.02.01.02

Balance sheet

As of 31 December 2017		Solvency II value
		C0010
Assets		
Intangible assets	R0030	
Deferred tax assets	R0040	1,161,841
Pension benefit surplus	R0050	195,575
Property, plant & equipment held for own use	R0060	5,186,070
Investments (other than assets held for index-linked and unit-linked contracts)	R0070	532,723,110
Property (other than for own use)	R0080	19,018,364
Holdings in related undertakings, including participations	R0090	21,240,704
Equities	R0100	46,198,812
Equities – listed	R0110	36,855,707
Equities – unlisted	R0120	9,343,105
Bonds	R0130	423,748,097
Government bonds	R0140	189,036,204
Corporate bonds	R0150	225,715,719
Structured notes	R0160	176,186
Collateralized securities	R0170	8,819,989
Collective investments undertakings	R0180	18,584,337
Derivatives	R0190	1,852,473
Deposits other than cash equivalents	R0200	1,699,706
Other investments	R0210	380,617
Assets held for index-linked and unit-linked contracts	R0220	89,075,988
Loans and mortgages	R0230	38,319,381
Loans on policies	R0240	2,387,174
Loans and mortgages to individuals	R0250	20,187,809
Other loans and mortgages	R0260	15,744,398
Reinsurance recoverables from:	R0270	9,455,973
Non-life and health similar to non-life	R0280	8,341,498
Non-life excluding health	R0290	7,868,531
Health similar to non-life	R0300	472,967
Life and health similar to life, excluding health and index-linked and unit-linked	R0310	1,157,854
Health similar to life	R0320	243,029
Life excluding health and index-linked and unit-linked	R0330	914,825
Life index-linked and unit-linked	R0340	(43,378)
Deposits to cedants	R0350	4,826,887
Insurance and intermediaries receivables	R0360	8,147,098
Reinsurance receivables	R0370	602,910
Receivables (trade, not insurance)		7,503,455
Own shares (held directly)		262,272
Amounts due in respect of own fund items or initial fund called up but not yet paid in		
Cash and cash equivalents		9,661,439
Any other assets, not elsewhere shown		823,969
Total assets	R0500	707,945,967

As of 31 December 2017		Solvency II value
		C0010
Liabilities		
Technical provisions – non-life	R0510	67,597,680
Technical provisions – non-life (excluding health)	R0520	63,464,408
TP calculated as a whole	R0530	-
Best Estimate	R0540	60,112,290
Risk margin	R0550	3,352,119
Technical provisions – health (similar to non-life)	R0560	4,133,272
TP calculated as a whole	R0570	-
Best Estimate	R0580	3,880,755
Risk margin	R0590	252,517
Technical provisions - life (excluding index-linked and unit-linked)	R0600	403,067,057
Technical provisions – health (similar to life)	R0610	38,562,511
TP calculated as a whole	R0620	-
Best Estimate	R0630	37,676,404
Risk margin	R0640	886,107
Technical provisions – life (excluding health and index-linked and unit-linked)	R0650	364,504,546
TP calculated as a whole	R0660	-
Best Estimate	R0670	359,900,566
Risk margin	R0680	4,603,979
Technical provisions – index-linked and unit-linked	R0690	88,811,454
TP calculated as a whole	R0700	-
Best Estimate	R0710	87,883,904
Risk margin	R0720	927,550
Contingent liabilities	R0740	201,612
Provisions other than technical provisions	R0750	4,136,423
Pension benefit obligations	R0760	9,291,189
Deposits from reinsurers	R0770	2,052,765
Deferred tax liabilities	R0780	9,152,023
Derivatives	R0790	570,422
Debts owed to credit institutions	R0800	2,035,842
Financial liabilities other than debts owed to credit institutions	R0810	12,288,312
Insurance & intermediaries payables	R0820	3,956,356
Reinsurance payables	R0830	906,079
Payables (trade, not insurance)	R0840	3,383,497
Subordinated liabilities	R0850	13,711,540
Subordinated liabilities not in basic Own Funds	R0860	-
Subordinated liabilities in basic Own Funds	R0870	13,711,540
Any other liabilities, not elsewhere shown	R0880	8,104,565
Total liabilities	R0900	629,266,816
Excess of assets over liabilities	R1000	78,679,152

QRT S.05.01.02

Premiums, claims and expenses by line of business

2017		Line of Business for: non-life insurance and reinsurance obligations (direct business and accepted proportional reinsurance)		
				Workers' compensation
		Medical expense insurance	Income protection insurance	insurance
		C0010	C0020	C0030
Premiums written				
Gross – Direct business	R0110	2,361,030	1,857,582	501,798
Gross – Proportional reinsurance accepted	R0120	604,592	151,197	2,076
Gross – Non-proportional reinsurance accepted	R0130			
Reinsurers' share	R0140	113,111	273,211	6,144
Net	R0200	2,852,510	1,735,568	497,730
Premiums earned				
Gross – Direct business	R0210	2,252,246	1,850,795	495,105
Gross – Proportional reinsurance accepted	R0220	529,078	152,016	2,020
Gross – Non-proportional reinsurance accepted	R0230			
Reinsurers' share	R0240	100,427	255,068	6,100
Net	R0300	2,680,896	1,747,743	491,025
Claims incurred				
Gross – Direct business	R0310	1,806,389	680,890	378,499
Gross – Proportional reinsurance accepted	R0320	337,206	44,307	(157,266)
Gross – Non-proportional reinsurance accepted	R0330			
Reinsurers' share	R0340	95,953	109,245	(186,115)
Net	R0400	2,047,642	615,951	407,348
Changes in other technical provisions				
Gross – Direct business	R0410	1,540	(5,406)	-
Gross – Proportional reinsurance accepted	R0420	-	558	-
Gross – Non-proportional reinsurance accepted	R0430			
Reinsurers' share	R0440	1,120	(1,255)	
Net	R0500	419	(3,593)	-
Expenses incurred	R0550	614,147	562,445	60,192
Other expenses	R1200			
Total expenses	R1300	614,147	562,445	60,192

cepted proportional remsurance)	(unect business and ac				
Credit and suretyship insurance	General liability insurance	Fire and other damage to property insurance	Marine, aviation and transport insurance	Other motor insurance	Motor vehicle liability insurance
C0090	C0080	C0070	C0060	C0050	C0040
2,014,999	5,060,058	11,858,907	1,646,588	7,808,381	9,697,334
753,208	1,326,899	2,100,104	374,924	538,132	1,443,192
714,336	1,428,257	3,478,885	712,120	781,874	1,272,504
2,053,871	4,958,700	10,480,126	1,309,392	7,564,640	9,868,022
1,988,377	4,971,776	11,743,752	1,640,366	7,596,223	9,850,902
668,791	1,285,417	2,114,530	375,145	570,774	1,342,069
702,888	1,394,932	3,488,627	709,314	737,845	1,187,806
1,954,280	4,862,260	10,369,655	1,306,197	7,429,151	10,005,165
858,106	2,380,906	7,480,892	1,140,193	4,823,552	6,388,976
298,299	1,070,008	1,222,044	122,299	436,071	998,862
308,577	1,091,338	3,136,653	593,194	519,074	786,425
847,828	2,359,575	5,566,284	669,298	4,740,549	6,601,413
(18)	960	1,056	(257)	(644)	1,862
(1)	167	(30)	(2)	(19)	270
-	249	8	1	(401)	504
(19)	877	1,018	(260)	(262)	1,628
825,106	2,228,416	4,574,324	548,926	2,464,918	3,099,441
825,106	2,228,416	4,574,324	548,926	2,464,918	3,099,441

Line of Business for: non-life insurance and reinsurance obligations (direct business and accepted proportional reinsurance)

€ thou				
2017			Line of Business for: non-life insur (direct business and ac	ance and reinsurance obligations cepted proportional reinsurance)
		Legal expenses insurance	Assistance	Miscellaneous financial loss
		C0100	C0110	C0120
Premiums written				
Gross – Direct business	R0110	738,061	1,185,000	2,601,562
Gross – Proportional reinsurance accepted	R0120	92,860	860,156	261,610
Gross – Non-proportional reinsurance accepted	R0130			
Reinsurers' share	R0140	115,576	355,426	765,072
Net	R0200	715,345	1,689,729	2,098,100
Premiums earned				
Gross – Direct business	R0210	749,159	1,156,646	2,495,745
Gross – Proportional reinsurance accepted	R0220	96,357	826,710	254,424
Gross – Non-proportional reinsurance accepted	R0230			
Reinsurers' share	R0240	125,502	339,002	685,566
Net	R0300	720,014	1,644,354	2,064,603
Claims incurred				
Gross – Direct business	R0310	328,670	424,045	1,454,801
Gross – Proportional reinsurance accepted	R0320	50,584	406,790	177,758
Gross - Non-proportional reinsurance accepted	R0330			
Reinsurers' share	R0340	68,697	142,729	523,135
Net	R0400	310,557	688,105	1,109,424
Changes in other technical provisions				
Gross – Direct business	R0410	(158)	5,360	(8,854)
Gross – Proportional reinsurance accepted	R0420	6	-	-
Gross – Non-proportional reinsurance accepted	R0430			
Reinsurers' share	R0440	(39)	5,360	(4,342)
Net	R0500	(113)	-	(4,511)
Expenses incurred	R0550	318,292	835,442	1,066,634
Other expenses	R1200			
Total expenses	R1300	318,292	835,442	1,066,634

Total	d non-proportional reinsurance	Line of business for: accept		
	Property	Marine, aviation, transport	Casualty	Health
C0200	C0160	C0150	C0140	C0130
47,331,301				
8,508,949				
1,939,015	1,601,652	76,480	242,117	18,766
10,905,402	898,885	(7,702)	(6,776)	4,479
46,873,863	702,768	84,182	248,893	14,287
46,791,091				
8,217,330				
1,984,465	1,652,845	77,519	234,733	19,368
10,686,536	961,473	(781)	(11,787)	4,554
46,306,349	691,371	78,300	246,520	14,814
28,145,919				
5,006,961				
2,073,600	1,742,547	86,132	241,522	3,398
8,459,895	1,225,627	3,065	41,702	595
26,766,585	516,920	83,068	199,820	2,803
(4,560)				
949				
102	-	-	102	-
1,133	-	-	(72)	-
(4,642)	-	-	174	-
17,282,998	42,890	11,266	28,795	1,766
17,282,998	42,890	11,266	28,795	1,766

Appendix

Line of Business for: life insurance obligations

€ thou 2017

		Health insurance	Insurance with profit participation	Index-linked and unit-linked insurance
		C0210	C0220	C0230
Premiums written				
Gross	R1410	6,685,391	30,002,283	21,411,040
Reinsurers' share	R1420	192,980	926,620	48,506
Net	R1500	6,492,411	29,075,664	21,362,534
Premiums earned				
Gross	R1510	6,679,056	13,948,500	1,718,622
Reinsurers' share	R1520	195,331	130,217	47,923
Net	R1600	6,483,725	13,818,283	1,670,699
Claims incurred				
Gross	R1610	4,821,492	13,541,952	245,564
Reinsurers' share	R1620	107,256	306,231	21,583
Net	R1700	4,714,236	13,235,721	223,981
Changes in other technical provisions				
Gross	R1710	(1,497,269)	(10,448,862)	(493,841)
Reinsurers' share	R1720	(11,031)	120,797	(779)
Net	R1800	(1,486,237)	(10,569,659)	(493,062)
Expenses incurred	R1900	1,450,210	3,847,275	1,295,091
Other expenses	R2500			
Total expenses	R2600	1,450,210	3,847,275	1,295,091

Total	Life reinsurance obligations		ess for: life insurance obligations	Line of Busine	
	Life-reinsurance	Health reinsurance	Annuities stemming from non- life insurance contracts and relating to insurance obligations other than health insurance obligations	Annuities stemming from non- life insurance contracts and relating to health insurance obligations	Other life insurance
C0300	C0280	C0270	C0260	C0250	C0240
67,284,675	5,691			-	9,180,270
1,768,889	-	-	-	-	600,784
65,515,786	5,691	-	-	-	8,579,486
24,585,833	4,434				2,235,221
581,947	-	-	-	-	208,477
24,003,886	4,434	-	-	-	2,026,744
20,147,836	1,820		194,185	8,061	1,334,761
710,080	(479)	-	18,337	153	256,998
19,437,755	2,299	-	175,848	7,908	1,077,763
(14,240,699)	830		(105,430)	(2)	(1,696,125)
(114,831)	265	-	(11,868)	-	(212,214)
(14,125,868)	565	-	(93,562)	(2)	(1,483,911)
8,363,080	164	-	-	-	1,770,341
8,363,080	164	-		-	1,770,341

QRT S.05.02.01

Premiums, claims and expenses by country

€ thou

2017		Home Country	Total Top 5 and home country
	R0010		
		C0080	C0140
Premiums written			
Gross – Direct business	R0110	10,908,778	31,380,086
Gross – Proportional reinsurance accepted	R0120	1,870,246	3,827,404
Gross – Non-proportional reinsurance accepted	R0130	289,173	1,333,699
Reinsurers' share	R0140	2,020,676	5,278,154
Net	R0200	11,047,520	31,263,035
Premiums earned			
Gross – Direct business	R0210	10,848,947	31,045,711
Gross – Proportional reinsurance accepted	R0220	1,878,207	3,777,891
Gross – Non-proportional reinsurance accepted	R0230	274,522	1,360,507
Reinsurers' share	R0240	2,021,039	5,155,975
Net	R0300	10,980,637	31,028,134
Claims incurred			
Gross – Direct business	R0310	6,193,256	18,826,124
Gross – Proportional reinsurance accepted	R0320	1,119,359	2,646,275
Gross – Non-proportional reinsurance accepted	R0330	281,639	1,706,647
Reinsurers' share	R0340	1,465,191	4,539,526
Net	R0400	6,129,063	18,639,520
Changes in other technical provisions			
Gross – Direct business	R0410	(911)	(1,391
Gross – Proportional reinsurance accepted	R0420	1,589	1,266
Gross – Non-proportional reinsurance accepted	R0430	-	(205
Reinsurers' share	R0440	(240)	(1,040
Net	R0500	918	710
Expenses incurred	R0550	4,058,557	11,959,964
Other expenses	R1200		
Total expenses	R1300	4,058,557	11,959,964

remiums written) - non-life obligations	Top 5 countries (by amount of gross pre			
(AU) Australia	(US) United States (the)	(GB) United Kingdom (the)	(IT) Italy	(FR) France
C0090	C0090	C0090	C0090	C0090
2242.74		2.27/ 5/0		
3,313,741	3,312,273	3,276,569	4,906,326	5,662,398
322,114	293,885	1,032,197	142,525	166,438
160,251	588,285	155,351	27,704	112,934
550,295	475,370	1,386,816	306,209	538,787
3,245,811	3,719,074	3,077,300	4,770,346	5,402,982
3,334,171	3,180,267	3,207,211	4,818,290	5,656,825
312,976	283,581	1,007,970	127,726	167,431
158,134	635,850	151,426	27,709	112,867
539,830	462,948	1,363,297	225,521	543,339
3,265,450	3,636,749	3,003,310	4,748,204	5,393,784
2,138,779	2,378,542	2,205,562	2,247,035	3,662,950
355,298	265,058	672,752	73,104	160,703
68,729	1,006,479	204,828	15,066	129,906
399,850	463,440	1,069,656	127,816	1,013,574
2,162,957	3,186,640	2,013,487	2,207,389	2,939,985
(5)	(59)	(149)	(104)	(163)
-	-	(323)		-
-	-	(205)	-	-
(9)	(101)	(455)	(185)	(50)
4	42	(222)	81	(113)
1,052,824	1,516,844	1,095,036	1,804,799	2,431,903
1,052,824	1,516,844	1,095,036	1,804,799	2,431,903

€ thou			
2017		Home Country	Total Top 5 and home country
	R1400		
		C0220	C0280
Premiums written			
Gross	R1410	25,048,236	59,105,263
Reinsurers' share	R1420	90,251	1,611,241
Net	R1500	24,957,986	57,494,022
Premiums earned			
Gross		14,453,533	20,612,272
Reinsurers' share		89,854	419,914
Net	R1600	14,363,680	20,192,358
Claims incurred			
Gross		13,590,435	17,536,110
Reinsurers' share	R1620	185,399	483,626
Net	R1700	13,405,035	17,052,484
Changes in other technical provisions			
Gross	R1710	(9,331,702)	(13,230,326)
Reinsurers' share	R1720	68,725	(240,592)
Net	R1800	(9,400,426)	(12,989,734)
Expenses incurred	R1900	3,119,704	7,053,038
Other expenses	R2500		
Total expenses	R2600	3,119,704	7,053,038

s premiums written) - life obligations	Top 5 countries (by amount of gross pre			
(BE) Belgium	(TW) Taiwan (Province of China)	(FR) France	(US) United States (the)	(IT) Italy
C0230	C0230	C0230	C0230	C0230
2,321,827	2,399,144	8,456,665	9,719,502	11,159,888
828,745	39,638	113,580	507,970	31,057
1,493,082	2,359,506	8,343,085	9,211,532	11,128,831
423,254	444,875	3,437,770	1,373,432	479,409
35,219	39,632	112,118	112,035	31,057
388,035	405,243	3,325,652	1,261,397	448,352
535,875	87,602	2,345,409	308,265	668,524
14,037	14,959	70,345	170,695	28,191
521,839	72,642	2,275,064	137,570	640,333
(192,105)	(277,701)	(1,317,318)	(1,900,885)	(210,615)
(59,519)	(1,014)	(10,315)	(248,923)	10,455
(132,586)	(276,687)	(1,307,003)	(1,651,961)	(221,070)
141,027	157,793	1,442,349	1,708,059	484,106
141,027	157,793	1,442,349	1,708,059	484,106

QRT S.22.01.22

Impact of long term guarantees and transitional measures

€ thou

As of 31 December 2017		Amount with Long Term Guarantee measures and transitionals	Impact of transitional on technical provisions	Impact of transitional on interest rate	Impact of volatility adjustment set to zero	Impact of matching adjustment set to zero
		C0010	C0030	C0050	C0070	C0090
Technical provisions	R0010	559,476,190	-	-	624,880	-
Basic Own Funds	R0020	67,243,953	-	-	1,174,176	-
Eligible Own Funds to meet Solvency Capital Requirement	R0050	76,393,131	-	-	1,174,176	-
Solvency Capital Requirement	R0090	33,316,733	-	-	3,342,725	-

QRT S.23.01.22

Own Funds

€ thou

€ thou						
As of 31 December 2017		Total	Tier 1 - unrestricted	Tier 1 - restricted	Tier 2	Tier 3
		C0010	C0020	C0030	C0040	C0050
Basic Own Funds before deduction for participations in other financial sector						
Ordinary share capital (gross of own shares)	R0010	1,169,920	1,169,920		-	
Non-available called but not paid in ordinary share capital at Group level	R0020	-	_	\geq		\geq
Share premium account related to ordinary share capital	R0030	27,905,257	27,905,257		-	
Initial funds, members' contributions or the equivalent basic Own Fund item for mutual and mutual-type undertakings	R0040	-	-	\geq		\geq
Subordinated mutual member accounts	R0050	-		-	-	
Non-available subordinated mutual member accounts at Group level	R0060	-	\geq	-		
Surplus funds	R0070	13,686,380	13,686,380			
Non-available surplus funds at Group level	R0080	6,995,422	6,995,422			
Preference shares	R0090	-		-	-	
Non-available preference shares at Group level	R0100	-		-	-	
Share premium account related to preference shares	R0110	-		-	-	
Non-available share premium account related to preference shares at Group level	R0120	-		-		
Reconciliation reserve	R0130	29,049,871	29,049,871			
Subordinated liabilities	R0140	13,711,540		3,235,417	10,476,123	
Non-available subordinated liabilities at Group level	R0150	-		-	-	
An amount equal to the value of net deferred tax assets	R0160	1,161,841				1,161,84
The amount equal to the value of net deferred tax assets not available at the Group level	R0170	437,918			\square	437,91
Other items approved by supervisory authority as basic Own Funds not specified above	R0180	10,418	10,418			
Non available Own Funds related to other Own Funds items approved by supervisory authority	R0190					
Minority interests (if not reported as part of a specific Own Fund item)	R0200					
Non-available minority interests at Group level	R0210	1,969,704	1,933,194	33,933		2,57
Own Funds from the financial statements that should not be represented by the reconciliation reserve and do not meet the criteria to be classified as Solvency II Own Funds Own Funds from the financial statements that should not be						
represented by the reconciliation reserve and do not meet the criteria to be classified as Solvency II Own Funds	R0220			\leq		
Deductions						
Deductions for participations in other financial undertakings, including non-regulated undertakings carrying out financial activities	R0230	2,856,029	2,856,029			
whereof deducted according to Article 228 of the Directive 2009/138/EC	R0240	2,856,029	2,856,029			
Deductions for participations where there is non-availability of information (Article 229)	R0250	-				
Deduction for participations included by using D&A when a combination of methods is used	R0260	7,192,200	7,192,200			
Total of non-available Own Fund items	R0270	9,403,044	8,928,616	33,933	-	440,49
Total deductions	R0280	19,451,273	18,976,844	33,933	-	440,490
Total basic Own Funds after deductions	R0290	67,243,953	52,845,001	3,201,484	10,476,123	721,345
Ancillary Own Funds						
Unpaid and uncalled ordinary share capital callable on demand	R0300				-	
Unpaid and uncalled initial funds, members' contributions or the equivalent basic Own Fund item for mutual and mutual - type				$\overline{}$		
undertakings, callable on demand	R0310	-	$\langle \rangle$	$\langle \rangle$	-	\leq
Unpaid and uncalled preference shares callable on demand	R0320	-	$\langle \rangle$	$\langle \rangle$	-	
A legally binding commitment to subscribe and pay for subordinated liabilities on demand	R0330		\geq	\geq		
Letters of credit and guarantees under Article 96(2) of the Directive 2009/138/EC	R0340		\geq	\geq		\geq
Letters of credit and guarantees other than under Article 96(2) of the Directive 2009/138/EC	R0350		\geq	\geq		

As of 31 December 2017		Total	Tier 1 - unrestricted	Tier 1 - restricted	Tier 2	Tier 3
		C0010	C0020	C0030	C0040	C0050
Supplementary members calls under first subparagraph of Article 96(3) of the Directive 2009/138/EC	R0360	-		\ge		
Supplementary members calls – other than under first subparagraph of Article 96(3) of the Directive 2009/138/EC	R0370	-	>	$>\!\!\!<$	-	-
Non available ancillary Own Funds at Group level	R0380	-			-	-
Other ancillary Own Funds	R0390	-			-	-
Total ancillary Own Funds	R0400	-			-	-
Own Funds of other financial sectors						
Credit Institutions, investment firms, financial institutions, alternative investment fund manager, financial institutions	R0410	2,705,104	2,562,895		142,209	
Institutions for occupational retirement provision	R0420	708,324	703,201	-	-	5,123
Non regulated entities carrying out financial activities	R0430	-	-	-	-	
Total Own Funds of other financial sectors	R0440	3,413,428	3,266,096		142,209	5,123
Own Funds when using the D&A, exclusively or in combination of method 1						
Own Funds aggregated when using the D&A and combination of method	R0450					-
Own Funds aggregated when using the D&A and combination of method net of IGT	R0460	5,735,750	5,727,269			8,481
Total available Own Funds to meet the consolidated Group SCR (excluding Own Funds from other financial sector and from the		(7.242.052		2 201 404	10.47/ 100	704.045
undertakings included via D&A) Total available Own Funds to meet the minimum consolidated	R0520	67,243,953	52,845,001	3,201,484	10,476,123	721,345
Group SCR Total eligible Own Funds to meet the consolidated Group SCR (excluding Own Funds from other financial sector and from the undertakings included via D&A)	R0530	66,522,608	52,845,001	3,201,484	10,476,123	721,345
Total eligible Own Funds to meet the minimum consolidated Group SCR	R0570	59,922,068	52,845,001	3,201,484	3,875,583	
Minimum consolidated Group SCR	R0610	19,377,913				
Ratio of eligible Own Funds to minimum consolidated Group SCR	R0650	3.092287	\sim	\leq	\sim	\square
Total eligible Own Funds to meet the Group SCR (including Own Funds from other financial sector and from the undertakings included via D&A	R0660	76,393,131	61,838,366	3,201,484	10,618,332	734,949
Group SCR	R0680	33,316,733				
Ratio of eligible Own Funds to Group SCR including other financial sectors and the undertakings included via D&A	R0690	2.292936				
		C0060				
Reconciliation reserve						
Excess of assets over liabilities	R0700	78,679,152				
Own shares (held directly and indirectly)	R0710	262,272				
Foreseeable dividends, distributions and charges	R0720	5,430,000				
Other basic Own Fund items	R0730	43,933,815				
Adjustment for restricted Own Fund items in respect of matching adjustment portfolios and ring fenced funds	R0740	3,194	\geq	\geq	\geq	\geq
Other non-available Own Funds	R0750	-				
Reconciliation reserve	R0760	29,049,871				
Expected profits						
Expected profits included in future premiums (EPIFP) – Life business	R0770	10,532,530				
Expected profits included in future premiums (EPIFP) – Non-life business	R0780	2,540,314	\leq	\geq	\geq	
Total Expected profits included in future premiums (EPIFP)	R0790	13,072,844				\sim

QRT S.25.02.22

Solvency Capital Requirement – for groups using the standard formula and partial internal model € thou

					As of 31 December 2017
ISP Simplific	USP	Amount modelled	Calculation of the Solvency Capital Requirement	Components description	Unique number of component
090	C0090	C0070	C0030	C0020	C0010
2 – Simplifications no		-	5,071,672	Market risk	1
		-	1,094,791	Counterparty default risk	2
one 2 – Simplifications no	None	-	2,011,382	Life underwriting risk	3
one 2 – Simplifications no	None	-	790,555	Health underwriting risk	4
one 2 – Simplifications no	None	-	3,272,169	Non-life underwriting risk	5
		-	-	Intangible asset risk	6
		-	766,231	Operational risk	7
		-	(654,655)	LAC TP (negative amount)	8
		-	(1,045,160)	LAC DT (negative amount)	9
		16,281,021	16,281,021	IM – Market risk	10
		9,542,033	9,542,033	IM – Underwriting risk	11
		3,299,952	3,299,952	IM – Business risk	12
		5,351,370	5,351,370	IM – Credit risk	13
		3,624,327	3,624,327	IM – Operational risk	14
		(4,545,029)	(4,545,029)	IM - LAC DT (negative amount)	15
		1,049,276	1,049,276	IM – Capital buffer	16

Calculation of Solvency Capital Requirement

€ thou		
As of 31 December 2017		C0100
Total undiversified components	R0110	45,909,934
Diversification	R0060	(17,720,829)
Capital requirement for business operated in accordance with Article 4 of Directive 2003/41/EC	R0160	-
Solvency Capital Requirement excluding capital add-on	R0200	28,189,105
Capital add-ons already set	R0210	-
Solvency Capital Requirement for undertakings under consolidated method	R0220	30,785,675
Other information on SCR		
Amount/estimate of the overall loss-absorbing capacity of technical provisions	R0300	19,623,664
Amount/estimate of the overall loss-absorbing capacity of deferred taxes	R0310	5,590,189
Capital requirement for duration-based equity risk sub-module	R0400	
Total amount of Notional Solvency Capital Requirements for remaining part	R0410	27,775,570
Total amount of Notional Solvency Capital Requirement for ring fenced funds	R0420	413,535
Total amount of Notional Solvency Capital Requirement for matching adjustment portfolios	R0430	-
Diversification effects due to RFF nSCR aggregation for Article 304	R0440	-
Minimum consolidated Group Solvency Capital Requirement	R0470	19,377,913
Information on other entities		
Capital requirement for other financial sectors (Non-insurance capital requirements)	R0500	2,223,503
Capital requirement for other financial sectors (Non-insurance capital requirements) – Credit institutions, investment firms and financial institutions, alternative investment funds managers, UCITS management companies	R0510	1,735,921
Capital requirement for other financial sectors (Non-insurance capital requirements) – Institutions for occupational retirement provisions	R0520	487,582
Capital requirement for other financial sectors (Non-insurance capital requirements) – Capital requirement for non- regulated entities carrying out financial activities	R0530	-
Capital requirement for non-controlled participation requirements	R0540	373,066
Capital requirement for residual undertakings	R0550	-
Overall SCR		
SCR for undertakings included via D&A	R0560	2,531,058
Solvency Capital Requirement	R0570	33,316,733

QRT S.32.01.22

Undertakings in the scope of the Group (C0210 and C0250 not shown as there is no information to be reported)

C0030

Legend Type of code of the ID of the undertaking 1 – LEI

2 – Specific code

C0050

Legend

Type of undertaking

- 1 Life insurance undertaking
- 2 Non life insurance undertaking
- 3 Reinsurance undertaking

4 – Composite undertaking

- 5 Insurance holding company as defined in Article 212 (1) (f) of Directive 2009/138/EC
- 6 Mixed-activity insurance holding company as defined in Article 212(1)(g) of Directive 2009/138/EC
- 7 Mixed financial holding company as defined in Article 212 (1) (h) of Directive 2009/138/EC
- 8 Credit institution, investment firm and financial institution
- 9 Institution for occupational retirement provision
- 10 Ancillary services undertaking as defined in Article 1(53) of Delegated Regulation (EU) 2015/35
- 11 Non-regulated undertaking carrying out financial activities as defined in Article 1(52) of Delegated Regulation (EU) 2015/35
- 12 Special purpose vehicle authorized in accordance with Article 211 of Directive 2009/138/EC
- 13 Special purpose vehicle other than special purpose vehicle authorised in accordance with article 211 of Directive 2009/138/EC
- 14 UCITS management companies as defined in Article 1(54) of Delegated Regulation (EU) 2015/35
- 15 Alternative investment funds managers as defined in Article 1 (55) of Delegated Regulation (EU) 2015/35 99 – Other

C0070

Legend Category (mutual/non mutual)

- 1 Mutual
- 2 Non-mutual

C0220

- Legend
- Level of influence
- 1 Dominant
- 2 Significant

C0260

Legend

- Method used and under method 1, treatment of the undertaking
- 1 Method 1: Full consolidation
- 2 Method 1: Proportional consolidation
- 3 Method 1: Adjusted equity method
- 4 Method 1: Sectoral rules
- 5 Method 2: Solvency II
- 6 Method 2: Other sectoral Rules
- 7 Method 2: Local rules
- 8 Deduction of the participation in relation to Article 229 of Directive 2009/138/EC
- 9 No inclusion in the scope of Group supervision as defined in Article 214 Directive 2009/138/EC 10 Other method

Additional information (not required in the QRT S.32.01.22)

Legend

Size

small – Equity below € 5,000 thou medium – Equity equals or is between € 5,000 thou and € 100,000 thou big – Equity above € 100,000 thou n/a – For Funds no equity data available

Regulation status

- nr Not regulated
- os Regulated in other sector
- SIIr Regulated in Solvency II regime
- icor Regulated insurance company in other regime

Country	Identification code of the undertaking	Type of code of the ID of the undertaking	Legal name of the undertaking	Type of under- taking	Legal form	Category (mutual/ non- mutual)	Supervisory authority	% capital share	% used for the establishment of accounting consolidated accounts	% voting rights	Level of influence	Proportional share used for the Group solvency calculation	Inclusion in the scope of Group supervision [Yes/No]	Method used and under method 1, treatment of the undertaking	Size	Regulation status	Internal model used for Group reporting
C0010	C0020	C0030	C0040	C0050	C0060	C0070	C0080	C0180	C0190	C0200	C0220	C0230	C0240	C0260	Ado	litional informati	on
Argentina	529900K9B0N5BT6948 47AR00010	2	AGF Inversiones S.A.	10	Sociedad Anónima	2		100	100	100	1	100	Yes	1	medium	nr	yes
Argentina	529900K9B0N5BT6948 47AR00020	2	AWP Argentina S.A.	10	Sociedad Anónima	2		100	100	100	1	100	Yes	1	small	nr	no
Argentina	549300DT1DU38B7FD1 11	1	Allianz Argentina Compañía de Seguros Generales S.A.	2	Sociedad Anónima	2	Superintendencia de Seguros de la Nación	100	100	100	1	0	Yes		big	icor	no
Argentina	529900K9B0N5BT6948 47AR00120	2	Broker on-line de Productores de Seguros S.A.	99	Sociedad Anónima	2		30	30	30	2	30	Yes	10	small	nr	no
Argentina	529900K9B0N5BT6948 47AR00130	2	Allianz Argentina RE S.A.	3	Sociedad Anónima	2	Superintendencia de Seguros de la Nación	100	100	100	1	0	Yes		medium	icor	no
Argentina	529900K9B0N5BT6948 47AR00140	2	New Path S.A.	99	Sociedad Anónima	2		40	40	40	2	40	Yes	10	small	nr	no
Argentina	529900K9B0N5BT6948 47AR00150	2	Consultatio Renta Mixta F.C.I.	99	Investment Fund	2		100	100	100	1	0	Yes		n/a	nr	no
Australia	1HVM7JVB3XXUPH76 OV88	1	Allianz Australia Insurance Limited	2	Public Company Limited by Shares	2	Australian Prudential Regulation Authority	100	100	100	1	100	Yes	1	big	icor	yes
Australia	529900K9B0N5BT6948 47AU00030	2	Allianz Australia Workers Compensation (NSW) Limited	10	Public Company Limited by Shares	2		100	100	100	1	100	Yes	1	small	nr	no
Australia	529900K9B0N5BT6948 47AU00040	2	Allianz Australia Workers Compensation (Victoria) Limited	10	Public Company Limited by Shares	2		100	100	100	1	100	Yes	1	small	nr	no
Australia	529900K9B0N5BT6948 47AU00060	2	Allianz Australia Claim Services Pty Limited	10	Proprietary Company Limited by Shares	2		100	100	100	1	100	Yes	1	small	nr	no
Australia	529900K9B0N5BT6948 47AU00100	2	Allianz Australia Partnership Services Pty Limited	10	Proprietary Company Limited by Shares	2		100	100	100	1	100	Yes	1	small	nr	no
Australia	549300L60I4P91GF2W 39	1	Allianz Australia Services Pty Limited	10	Public Company Limited by Shares	2		100	100	100	1	100	Yes	1	small	nr	no
Australia	529900K9B0N5BT6948 47AU00150	2	Club Marine Limited	10	Public Company Limited by Shares	2		100	100	100	1	100	Yes	1	medium	nr	no
Australia	PGRZ8FTXX81EOGOTJ Z28	1	Allianz Australia Life Insurance Limited	1	Public Company Limited by Shares	2	Australian Prudential Regulation Authority	100	100	100	1	100	Yes	1	medium	icor	yes
Australia	529900K9B0N5BT6948 47AU00190	2	Hunter Premium Funding Ltd.	10	Public Company Limited by Shares	2		100	100	100	1	100	Yes	1	small	nr	no
Australia	S4MOY6OKEWHKCVF FQ323	1	Allianz Australia Limited	2	Public Company Limited by Shares	2	Australian Prudential Regulation Authority	100	100	100	1	100	Yes	1	big	icor	yes
Australia	529900K9B0N5BT6948 47AU00240	2	Allianz Australia Employee Share Plan Pty Ltd.	10	Proprietary Company Limited by Shares	2		100	100	100	1	100	Yes	1	small	nr	no
Australia	549300RE60KX7TX1DZ 43	1	PIMCO Australia Pty Ltd.	8	Proprietary Company Limited by Shares	2	Australian Securities and Investments Commission	100	96	100	1	96	Yes	4	medium	OS	no
Australia	549300GJ8MPHZKLG9 N18	1	CIC Allianz Insurance Ltd.	2	Public Company Limited by Shares	2	Australian Prudential Regulation Authority	100	100	100	1	100	Yes	1	medium	icor	yes

dentification code of he undertaking	Type of code of the ID of the undertaking	Legal name of the undertaking	Type of under- taking	Legal form	Category (mutual/ non- mutual)	Supervisory authority	% capital share	% used for the establishment of accounting consolidated accounts	% voting rights	Level of influence	Proportional share used for the Group solvency calculation	Inclusion in the scope of Group supervision [Yes/No]	Method used and under method 1, treatment of the undertaking	Size	Regulation status	Internal model used for Group reporting
0020	C0030	C0040	C0050	C0060	C0070	C0080	C0180	C0190	C0200	C0220	C0230	C0240	C0260	Ade	ditional informat	ion
29900K9B0N5BT6948 7AU00380	2	AWP Australia Holdings Pty Ltd.	10	Proprietary Company Limited by Shares	2		100	100	100	1	100	Yes	1	medium	nr	no
29900K9B0N5BT6948 7AU00390	2	AWP Australia Pty Ltd.	10	Proprietary Company Limited by Shares	2		100	100	100	1	100	Yes	1	medium	nr	no
29900K9B0N5BT6948 7AU00410	2	Dorcasia Ltd.	99	Public Company Limited by Shares	2		50	50	50	2	50	Yes	10	small	nr	no
29900K9B0N5BT6948 7AU00450	2	Global Transport & Automotive Insurance Solutions Pty Limited	10	Proprietary Company Limited by Shares	2		81	81	81	1		Yes	1	small	nr	no
29900K9B0N5BT6948 7AU00460	2	Euler Hermes Australia Pty Limited	99	Proprietary Company Limited by Shares	2		100	79	100	1	79	Yes	10	small	nr	no
29900K9B0N5BT6948				Proprietary Company												
	2	Allianz Finance Pty Ltd.	10	Limited by Shares	2		100	100	100	1	100	Yes	1	small	nr	no
7AU00540	2	Market Street Trust	99	Other	2		50	50	50	2	50	Yes	10	n/a	nr	no
29900K9B0N5BT6948 7AU00560	2	Primacy Underwriting Management Pty Ltd.	10	Proprietary Company Limited by Shares	2		100	100	100	1	100	Yes	1	medium	nr	no
29900K9B0N5BT6948 7AU00570	2	Ken Tame & Associates Pty Ltd.	10	Proprietary Company Limited by Shares	2		100	100	100	1	100	Yes	1	small	nr	no
29900K9B0N5BT6948 I7AU00580	2	Allianz Marine & Transit Underwriting Agency Pty Ltd.	10	Proprietary Company Limited by Shares	2		75	75	75	1	75	Yes	1	small	nr	no
549002X6VP69JDWM 77	1	Allianz Australian Real Estate Trust	99	Investment Fund	2		100	100	100	1	100	Yes	1	n/a	nr	no
29900K9B0N5BT6948 7AU00660	2	PIMCO Australia Management Limited	8	Public Company Limited by Shares	2	Australian Securities & Investments Commission	100	96	100	1	96	Yes	4	small	OS	no
29900K9B0N5BT6948 7AU00690	2	Allianz Australia Life Insurance Holdings Limited	10	Public Company Limited by Shares	2		100	100	100	1	100	Yes	1	small	nr	no
29900ET17480XT9MU	1	Allianz Elementar Versicherungs- Aktiengesellschaft	2	Aktiengesellschaft	2	Finanzmarktaufsicht	100	100	100	1	100	Yes	1	big	SIIr	yes
299003F8XGRHET9H1	1	Allianz Elementar Lebensversicherungs- Aktiengesellschaft	1	Aktiengesellschaft	2	Finanzmarktaufsicht	100	100	100	1	100	Yes	1		Sllr	yes
29900K9B0N5BT6948 7AT00050	2	AWP Austria GmbH	10	Gesellschaft mit beschränkter Haftung	2		100	100	100	1	100	Yes	1	small	nr	no
29900Y5ZGJRS7GG0D 8	1	Allianz Invest Kapitalanlagegesellschaft mbH		Gesellschaft mit beschränkter Haftung	2	Finanzmarktaufsicht	100	100	100	1	100	Yes	4	medium	OS	no
29900QYLR38VMBPV Q02	1	Allianz Investmentbank Aktiengesellschaft	R	Aktiengesellschaft	2	Finanzmarktaufsicht	100	100	100	1	100	Yee	4	medium		no
229900K9B0N5BT6948 I7AT00130		Risikomanagement und	99	Gesellschaft mit beschränkter Haftung	2		100	100	100	1	100	Yes	10	small	nr	no
hee 20 21 22 27 27	e undertaking 0020 00200K9B0N5BT6948 VAU00380 V9000K9B0N5BT6948 VAU00390 V9000K9B0N5BT6948 VAU00410 V9000K9B0N5BT6948 VAU00450 V9000K9B0N5BT6948 VAU00450 V9000K9B0N5BT6948 VAU00450 V9000K9B0N5BT6948 VAU00450 V9000K9B0N5BT6948 VAU0050 V9000K9B0N5BT6948 VAU0050 V9000K9B0N5BT6948 VAU0050 V9000K9B0N5BT6948 VAU0050 V9000K9B0N5BT6948 V0000K9B0N5BT6948 V0000K9B0N5BT6948 V0000K9B0N5BT6948 V0000K9B0N5BT6948 V0000K9B0N5BT6948 V0000K9B0N5BT6948 V0000K9B0N5BT6948 V9000K9B0N5BT6948 V9000K9B0N5BT6948 V9000K9B0N5BT6948 V9000K9B0N5BT6948 V9000K9B0N5BT6948 V9000K9B0N5BT6948 V9000K9B0N5BT6948 V9000K9B0N5BT6948	e undertoking undertoking 0020 C0030 19900K9B0N5BT6948 2 1000560 2 19900K9B0N5BT6948 2 1000560 2 1000560 2 1000050 2 1000050 2 1000050 2 11 1 12 1 13 1 14000560 2 159900K9B0N5BT6948 2 16000K9B0N5BT6948 2 17 1 18 1	e undertokingundertokingundertoking0020C0030C00402020C0030C00402020AWP Australia Holdings Pty2030Ltd.20900K9B0N5BT694822000K9	e undertakingundertakingundertakingtaking0020C0030C0040C00509900K9B0N5B16948AWP Australia Holdings Pty101003902AWP Australia Pty Ltd.109900K9B0N5B169482Itd.1010004102Dorcasia Ltd.991000K9B0N5B169483Global Transport & Automotive Insurance101000K9B0N5B169482Solutions Pty Limited101000K9B0N5B169482Ilimited991000K9B0N5B169482Altianz Finance Pty Ltd.101000K9B0N5B169482Market Street Trust991000K9B0N5B169482Market Street Trust991000K9B0N5B169482Market Street Trust991000K9B0N5B169482Ken Tame & Associates Pty101000K9B0N5B169482Ltd.101000S702Ltd.101000S702Ltd.101000K9B0N5B169482Management Limited81000S702Ltd.101000K9B0N5B169482Ilianz Australia Real101000K9B0N5B169482Insurance Holdings Limited101000K9B0N5B169482Insurance Holdings Limited101000K9B0N5B169482Allianz Lementar991000K9B0N5B169482Insurance Holdings Limited101000K9B0N5B169482Allianz Lementar21000K9B0N5B169482Allianz Lementar <t< td=""><td>e undertakingundertakingundertakingtakingLegal form3020C0030C0040C0050C006039900K980N5876948AWP Australia Holdings Pty10Limited by Shares39900K980N58769482Ltd.10Limited by Shares39900K980N58769482AWP Australia Pty Ltd.10Limited by Shares39900K980N58769482Dorcasia Ltd.99Public CompanyAU003002AWP Australia Pty Ltd.10Limited by Shares39900K980N58769483Global Transport & Automotive InsuranceProprietary Company40004002Solutions Pty Limited10Limited by Shares9900K980N58769482Altianz Finance Pty Ltd.10Limited by Shares9900K980N58769482Market Street Trust99Proprietary Company40005402Market Street Trust99Other9900K980N58769482Market Street Trust10Limited by Shares9900K980N58769482Market Street Trust10Limited by Shares9900K980N58769482Idlianz Marine & Transit10Limited by Shares9900K980N58769482Idlianz Marine & Transit10Limited by Shares9900K980N58769482Idlianz Australia Rein10Limited by Shares9900K980N58769482Idlianz Australia Rein10Limited by Shares9900K980N58769482Allianz Australia Rein10Limited by Shares9900K9</td><td>e undertakingundertakingundertakingtakingLegal formmutual)0200C0030C0040C0050C0060C00709900(PBDNSBT6948AWP Australia Holdings PtyInited by Shares2740003802Ltd.10Limited by Shares29900(PBDNSBT69482AWP Australia Pty Ltd.10Limited by Shares29900(PBDNSBT69482Dorcosia Ltd.99Limited by Shares29900(PBDNSBT69482Dorcosia Ltd.99Limited by Shares29900(PBDNSBT69482Solutions Pty Limited10Limited by Shares29900(PBDNSBT69482Solutions Pty Limited10Limited by Shares29900(PBDNSBT69482Limited Pty Limited10Limited by Shares29900(PBDNSBT69482Allianz Finance Pty Ltd.10Limited by Shares29900(PBDNSBT69482Market Street Trust99Other29900(PBDNSBT69482Manogement Pty Ltd.10Limited by Shares29900(PBDNSBT69482Market Street Trust99Other29900(PBDNSBT69482Manogement Pty Ltd.10Limited by Shares29900(PBDNSBT69482Ken Tame & Associates Pty10Limited by Shares29900(PBDNSBT69482Ltd.10Limited by Shares29900(PBDNSBT69482Allianz Australian Real1Limited by Shares</td><td>e undertakingundertakingundertakingtakingLegal formmutual)Supervisory authorityXX20C033C040C055C0560C070C080S900K980NSB16948AWP Australia Holdings PtyProprietary Company2S900K980NSB169482AWP Australia Holdings Pty10Limited by Shares2S900K980NSB169482AWP Australia Pty Ltd.10Limited by Shares2S900K980NSB169482Darcosia Ltd.99Huineed by Shares2S900K980NSB169482Solutions Pty Limited10Limited by Shares2S900K980NSB169482Solutions Pty Limited10Limited by Shares2S900K980NSB169482Limited Pty Ltd.10Limited by Shares2S900K980NSB169482Market Street Trust99Other2S900K980NSB169482Market Street Trust90Other2S900K980NSB169482Market Street Trust10Limited by Shares2S900K980NSB169482Management Pty Ltd.10Limited by Shares2S900K980NSB169482Management Pty Ltd.10Limited by Shares2S900K980NSB169482Italianz Marine & Transit Undewriting Agency Pty10Limited by Shares2S900K980NSB169482Patienz Australia Resulting99Linetaby Shares2S900K980NSB169482Management Limited8Limited by Shares<</td><td>e undertablingundertablingundertablingtakinguspaceinstanceX220C0030C0040C0050C0080C0070C0080C0180SPROK7680K516748AWP Australia Holings PtyProprietary Company2</td><td>undertabilingundertabilingundertabilingtaking<th< td=""><td>undertaking undertaking <thundertaking< th=""> <thundertaking< th=""></thundertaking<></thundertaking<></td><td>undertabling undertabling undertabling<</td><td>undersking undersking unders</td><td>understation understation unitation page from mutual Segretatory contently initial initial</td><td>underskip underskip <t< td=""><td>Bundensity Bundensity Product Sectors Product Sectors Product Sectors P</br></td><td>undentitie undentities <thundentities< th=""> <thundentities< th=""></thundentities<></thundentities<></td></t<></td></th<></td></t<>	e undertakingundertakingundertakingtakingLegal form3020C0030C0040C0050C006039900K980N5876948AWP Australia Holdings Pty10Limited by Shares39900K980N58769482Ltd.10Limited by Shares39900K980N58769482AWP Australia Pty Ltd.10Limited by Shares39900K980N58769482Dorcasia Ltd.99Public CompanyAU003002AWP Australia Pty Ltd.10Limited by Shares39900K980N58769483Global Transport & Automotive InsuranceProprietary Company40004002Solutions Pty Limited10Limited by Shares9900K980N58769482Altianz Finance Pty Ltd.10Limited by Shares9900K980N58769482Market Street Trust99Proprietary Company40005402Market Street Trust99Other9900K980N58769482Market Street Trust10Limited by Shares9900K980N58769482Market Street Trust10Limited by Shares9900K980N58769482Idlianz Marine & Transit10Limited by Shares9900K980N58769482Idlianz Marine & Transit10Limited by Shares9900K980N58769482Idlianz Australia Rein10Limited by Shares9900K980N58769482Idlianz Australia Rein10Limited by Shares9900K980N58769482Allianz Australia Rein10Limited by Shares9900K9	e undertakingundertakingundertakingtakingLegal formmutual)0200C0030C0040C0050C0060C00709900(PBDNSBT6948AWP Australia Holdings PtyInited by Shares2740003802Ltd.10Limited by Shares29900(PBDNSBT69482AWP Australia Pty Ltd.10Limited by Shares29900(PBDNSBT69482Dorcosia Ltd.99Limited by Shares29900(PBDNSBT69482Dorcosia Ltd.99Limited by Shares29900(PBDNSBT69482Solutions Pty Limited10Limited by Shares29900(PBDNSBT69482Solutions Pty Limited10Limited by Shares29900(PBDNSBT69482Limited Pty Limited10Limited by Shares29900(PBDNSBT69482Allianz Finance Pty Ltd.10Limited by Shares29900(PBDNSBT69482Market Street Trust99Other29900(PBDNSBT69482Manogement Pty Ltd.10Limited by Shares29900(PBDNSBT69482Market Street Trust99Other29900(PBDNSBT69482Manogement Pty Ltd.10Limited by Shares29900(PBDNSBT69482Ken Tame & Associates Pty10Limited by Shares29900(PBDNSBT69482Ltd.10Limited by Shares29900(PBDNSBT69482Allianz Australian Real1Limited by Shares	e undertakingundertakingundertakingtakingLegal formmutual)Supervisory authorityXX20C033C040C055C0560C070C080S900K980NSB16948AWP Australia Holdings PtyProprietary Company2S900K980NSB169482AWP Australia Holdings Pty10Limited by Shares2S900K980NSB169482AWP Australia Pty Ltd.10Limited by Shares2S900K980NSB169482Darcosia Ltd.99Huineed by Shares2S900K980NSB169482Solutions Pty Limited10Limited by Shares2S900K980NSB169482Solutions Pty Limited10Limited by Shares2S900K980NSB169482Limited Pty Ltd.10Limited by Shares2S900K980NSB169482Market Street Trust99Other2S900K980NSB169482Market Street Trust90Other2S900K980NSB169482Market Street Trust10Limited by Shares2S900K980NSB169482Management Pty Ltd.10Limited by Shares2S900K980NSB169482Management Pty Ltd.10Limited by Shares2S900K980NSB169482Italianz Marine & Transit Undewriting Agency Pty10Limited by Shares2S900K980NSB169482Patienz Australia Resulting99Linetaby Shares2S900K980NSB169482Management Limited8Limited by Shares<	e undertablingundertablingundertablingtakinguspaceinstanceX220C0030C0040C0050C0080C0070C0080C0180SPROK7680K516748AWP Australia Holings PtyProprietary Company2	undertabilingundertabilingundertabilingtaking <th< td=""><td>undertaking undertaking <thundertaking< th=""> <thundertaking< th=""></thundertaking<></thundertaking<></td><td>undertabling undertabling undertabling<</td><td>undersking undersking unders</td><td>understation understation unitation page from mutual Segretatory contently initial initial</td><td>underskip underskip <t< td=""><td>Bundensity Bundensity Product Sectors Product Sectors Product Sectors P</br></td><td>undentitie undentities <thundentities< th=""> <thundentities< th=""></thundentities<></thundentities<></td></t<></td></th<>	undertaking undertaking <thundertaking< th=""> <thundertaking< th=""></thundertaking<></thundertaking<>	undertabling undertabling<	undersking unders	understation understation unitation page from mutual Segretatory contently initial initial	underskip underskip <t< td=""><td>Bundensity Bundensity Product Sectors Product Sectors Product Sectors P</br></td><td>undentitie undentities <thundentities< th=""> <thundentities< th=""></thundentities<></thundentities<></td></t<>	Bundensity Bundensity Product Sectors 	undentitie undentities undentities <thundentities< th=""> <thundentities< th=""></thundentities<></thundentities<>

Solvency II SFCR 2017 – Allianz Group

Appendix

Country	Identification code of the undertaking	Type of code of the ID of the undertaking	Legal name of the undertaking	Type of under- taking	Legal form	Category (mutual/ non- mutual)	Supervisory authority	% capital share	% used for the establishment of accounting consolidated accounts	% voting rights	Level of	Proportional share used for the Group solvency calculation	Inclusion in the scope of Group supervision [Yes/No]	Method used and under method 1, treatment of the undertaking	Size	Regulation status	Internal model used for Group reporting
C0010	C0020	C0030	C0040	C0050	C0060	C0070	C0080	C0180	C0190	C0200	C0220	C0230	C0240	C0260	Add	litional informati	on
Austria	529900DYOEB8C25L1K 78	1	SK Versicherung AG	2	Aktiengesellschaft	2	Finanzmarktaufsicht	26	26	26	2	26	Yes	3	medium	Sllr	no
Austria	529900K9B0N5BT6948 47AT00190	2	business lounge GmbH	99	Gesellschaft mit beschränkter Haftung	2		100	100	100	1	100	Yes	10	small	nr	no
Austria	529900R7CSE082VKF9 92	1	Allianz Pensionskasse Aktiengesellschaft	9	Aktiengesellschaft	2	Finanzmarktaufsicht	100	100	100	1	100	Yes	4	medium	OS	no
Austria	529900K9B0N5BT6948 47AT00210	2	OVS Opel VersicherungsService GmbH	99	Gesellschaft mit beschränkter Haftung	2		40	40	40	2	40	Yes	10	small	nr	no
Austria	529900K9B0N5BT6948 47AT00230	2	Top Versicherungs- Vermittler Service GmbH	99	Gesellschaft mit beschränkter Haftung	2		100	100	100	1	100	Yes	10	small	nr	no
Austria	529900RKH52L66CK84 12	1	Allianz Invest Spezial 3	99	Investment Fund	2		100	100	100	1	100	Yes	1	n/a	nr	no
Austria	529900TCE0YTEWQ2U Y20	1	Allianz Invest 12 Division Leben/Kranken	99	Investment Fund	2		100	100	100	1	100	Yes	1	n/a	nr	no
Austria	529900XMOA2KKI5NF J12	1	Allianz Invest 11 Division Leben/Kranken	99	Investment Fund	2		100	100	100	1	100	Yes	1	n/a	nr	no
Austria	5299001N8J3IUQ4E911 0	1	Top Versicherungsservice GmbH	10	Gesellschaft mit beschränkter Haftung	2		100	100	100	1	100	Yes	1	medium	nr	no
Austria	5299007024XT1N1WQ 539	1	Allianz Vorsorgekasse AG	9	Aktiengesellschaft	2	Finanzmarktaufsicht	100	100	100	1	100	Yes	4	medium	OS	no
Austria	529900K9B0N5BT6948 47AT00530	2	Top Logistikwerkstatt Assistance GmbH	99	Gesellschaft mit beschränkter Haftung	2		100	100	100	1	100	Yes	10	small	nr	no
Austria	529900K9B0N5BT6948 47AT00540	2	Top Vorsorge-Management GmbH	99	Gesellschaft mit beschränkter Haftung	2		75	75	75	1	75	Yes	10	small	nr	no
Austria	529900K9B0N5BT6948 47AT00570	2	Dr. Ignaz Fiala GmbH	99	Gesellschaft mit beschränkter Haftung	2		33	33	33	2	33	Yes	10	small	nr	no
Austria	529900EORUHBJONSE B23	1	Allianz Invest Ostrent	99	Investment Fund	2		85	85	85	1	85	Yes	1	n/a	nr	no
Austria	5299009EWWWDSA0N 7R18	1	Allianz Pimco Corporate	99	Investment Fund	2		91	91	91	1	91	Yes	1	n/a	nr	no
Austria	529900KG6FJJG0HL4E0 8	1	Allianz Pimco Mortgage	99	Investment Fund	2		97	97	97	1	97	Yes	1	n/a	nr	no
Austria	529900K9B0N5BT6948 47AT00720	2	Allianz New Europe Holding GmbH	5	Gesellschaft mit beschränkter Haftung	2		100	100	100	1	100	Yes	1	big	nr	yes
Austria	529900K9B0N5BT6948 47AT00730	2	Allianz Holding eins GmbH	5	Gesellschaft mit beschränkter Haftung	2		100	100	100	1	100	Yes	1	big	nr	yes
Austria	5299009N7005HBCEG M04	1	Allianz Invest 50	99	Investment Fund	2		100	100	100	1	100	Yes	1	n/a	nr	no
Austria	529900K9B0N5BT6948 47AT00850	2	OeKB EH Beteiligungs- und Management AG	5	Aktiengesellschaft	2		49	39	49	2	39	Yes	3	big	nr	no
Austria	52990086Y7IO1USMM 679	1	Allianz Invest 10 Division S/U	99	Investment Fund	2		100	100	100	1	100	Yes	1	n/a	nr	no

Country	Identification code of the undertaking	Type of code of the ID of the undertaking	Legal name of the undertaking	Type of under- taking	Legal form	Category (mutual/ non- mutual)	Supervisory authority	% capital share	% used for the establishment of accounting consolidated accounts	% voting rights	Level of influence	Proportional share used for the Group solvency calculation	Inclusion in the scope of Group supervision [Yes/No]	Method used and under method 1, treatment of the undertaking	Size	Regulation status	Internal model used for Group reporting
C0010	C0020	C0030	C0040	C0050	C0060	C0070	C0080	C0180	C0190	C0200	C0220	C0230	C0240	C0260	Ad	ditional informati	on
Austria	529900XV5D2W6TJHT W76	1	Allianz Invest Vorsorgefonds	99	Investment Fund	2		28	28	28	2	28	Yes	10	n/a	nr	no
Austria	529900LW9G9EQTGVK 572	1	Allianz Invest Cash	99	Investment Fund	2		86		86	1	86	Yes	4	n/a	nr	no
Austria	529900CSUO99FBUCN 734	1	Allianz Technology GmbH	99	Gesellschaft mit beschränkter Haftung	2		100	100	100	1	100	Yes	10	medium	nr	no
Austria	529900K9B0N5BT6948 47AT00910	2	Top Immo A GmbH & Co. KG	10	GmbH & Co. KG	2		100	100	100	1	100	Yes	1	medium	nr	no
Austria	529900K9B0N5BT6948 47AT00920	2	Top Immo Besitzgesellschaft B GmbH & Co. KG	10	GmbH & Co. KG	2		100	100	100	1	100	Yes	1	medium	nr	no
Austria	529900K9B0N5BT6948 47AT00930	2	SES Shopping Center AT1 GmbH	99	Gesellschaft mit beschränkter Haftung	2		50	50	50	2	50	Yes	10	big	nr	no
Austria	529900K9B0N5BT6948 47AT00940	2	Windpark Zistersdorf GmbH	99	Gesellschaft mit beschränkter Haftung	2		100	99	100	1	99	Yes	10	medium	nr	no
Austria	529900K9B0N5BT6948 47AT00950	2	Windpark Scharndorf GmbH	99	Gesellschaft mit beschränkter Haftung	2		100	99	100	1	99	Yes	10	small	nr	no
Austria	529900K9B0N5BT6948 47AT00980	2	Windpark Ladendorf GmbH	99	Gesellschaft mit beschränkter Haftung	2		100	99	100	1	99	Yes	10	medium	nr	no
Austria	529900K9B0N5BT6948 47AT00990	2	Windpark GHW GmbH	99	Gesellschaft mit beschränkter Haftung	2		100	99	100	1	99	Yes	10	medium	nr	no
Austria	529900K9B0N5BT6948 47AT01000	2	Allianz Renewable Energy Management AT GmbH	99	Gesellschaft mit beschränkter Haftung	2		100	99	100	1	99	Yes	10	small	nr	no
Austria	529900K9B0N5BT6948 47AT01010	2	Vordere Zollamtsstraße 13 GmbH	10	Gesellschaft mit beschränkter Haftung	2		100	100	100	1	100	Yes	1	medium	nr	no
Austria	529900K9B0N5BT6948 47AT01020	2	ZiOst Energy GmbH & Co. KG	99	GmbH & Co. KG	2		100	99	100	1	99	Yes	10	medium	nr	no
Austria	529900K9B0N5BT6948 47AT01030	2	SDIII Energy GmbH & Co. KG	99	GmbH & Co. KG	2		100	99	100	1	99	Yes	10	medium	nr	no
Austria	529900K9B0N5BT6948 47AT01050	2	SES Shopping Center FP 1 GmbH	99	Gesellschaft mit beschränkter Haftung	2		50	50	50	2	50	Yes	10	big	nr	no
Austria	529900K9B0N5BT6948 47AT01060	2	LAD Energy GmbH & Co. KG	99	GmbH & Co. KG	2		100	99	100	1	99	Yes	10	medium	nr	no
Austria	529900K9B0N5BT6948 47AT01070	2	Allianz Renewable Energy Management AT II GmbH	99	Gesellschaft mit beschränkter Haftung	2		100	100	100	1	100	Yes	10	small	nr	no
Austria	529900K9B0N5BT6948 47AT01080	2	Windpark PL GmbH	99	Gesellschaft mit beschränkter Haftung	2		100	100	100	1	100	Yes	10	small	nr	no
Austria	529900K9B0N5BT6948 47AT01090	2	Windpark AO GmbH	99	Gesellschaft mit beschränkter Haftung	2		100	100	100	1	100	Yes	10	small	nr	no
Austria	529900LQLD5NVCRKV W69	1	ImWind GHW GmbH & Co. KG	99	GmbH & Co. KG	2		100	99	100	1	99	Yes	10	medium	nr	no
Austria	529900K9B0N5BT6948 47AT01110	2	AS Gasinfrastruktur Beteiligung GmbH	99	Gesellschaft mit beschränkter Haftung	2		60	60	50	2	60	Yes	10	big	nr	no

Country	Identification code of the undertaking	Type of code of the ID of the undertaking	Legal name of the undertaking	Type of under- taking	Legal form	Category (mutual/ non- mutual)	Supervisory authority	% capital share	% used for the establishment of accounting consolidated accounts	% voting rights	Level of	Proportional share used for the Group solvency calculation	Inclusion in the scope of Group supervision [Yes/No]	Method used and under method 1, treatment of the undertaking	Size	Regulation status	Internal model used for Group reporting
C0010	C0020	C0030	C0040	C0050	C0060	C0070	C0080	C0180	C0190	C0200	C0220	C0230	C0240	C0260	Add	litional informati	on
Austria	529900K9B0N5BT6948 47AT01130	2	ImWind AO GmbH & Co. KG	99	GmbH & Co. KG	2		100	100	100	1	100	Yes	10	small	nr	no
Austria	529900K9B0N5BT6948 47AT01140	2	ImWind PL GmbH & Co. KG	99	GmbH & Co. KG	2		100	100	100	1	100	Yes	10	small	nr	no
Austria	529900K9B0N5BT6948 47AT01150	2	Windpark LOI GmbH	99	Gesellschaft mit beschränkter Haftung	2		100	100	100	1	100	Yes	10	small	nr	no
Austria	529900K9B0N5BT6948 47AT01160	2	Windpark PDV GmbH	99	Gesellschaft mit beschränkter Haftung	2		100	100	100	1	100	Yes	10	small	nr	no
Bahrain	529900K9B0N5BT6948 47BH00020	2	Medgulf Allianz Takaful B.S.C.	1	Stock Corporation	2	Central Bank of Bahrain	25	25	25	2	0	Yes		medium	icor	no
Bahrain	549300PX0E8GIWOX2 239	1	AWP MEA Holdings Co. W.L.L.	10	Limited Company	2		75	75	75	1	75	Yes	1	medium	nr	no
Bahrain	529900K9B0N5BT6948 47BH00070	2	Nextcare Bahrain Ancillary Services Company B.S.C.	10	Stock Corporation	2		100	75	100	1	75	Yes	1	small	nr	no
Belgium	529900K9B0N5BT6948 47BE00030	2	Sofiholding S.A.	10	Naamloze Venootschap/Société Anonyme	2		100	100	100	1	100	Yes	1	medium	nr	no
Belgium	529900K9B0N5BT6948 47BE00050	2	Bureau d'Expertises Despretz S.A.	99	Naamloze Venootschap/Société Anonyme	2		100	100	100	1	100	Yes	10	small	nr	no
Belgium	52990053AH5LF0YZW D07	1	Euler Hermes S.A.	2	Naamloze Venootschap/Société Anonyme	2	Banque nationale de Belgique	100	79	100	1	79	Yes	1	big	SIIr	yes
Belgium	529900K9B0N5BT6948 47BE00160	2	AWP Services Belgium S.A.	10	Naamloze Venootschap/Société Anonyme	2		100	100	100	1	100	Yes	1	small	nr	no
Belgium	529900K9B0N5BT6948 47BE00510	2	Assurcard N.V.	99	Naamloze Venootschap/Société Anonyme	2		20	20	20	2	20	Yes	10	small	nr	no
Belgium	529900K9B0N5BT6948 47BE00620	2	Botanic Building SPRL	10	Besloten Venootschap met beperkte Aansprakelijkheid	2		100	100	100	1	100	Yes	1	medium	nr	no
Belgium	529900K9B0N5BT6948 47BE00740	2	South City Office Broodthaers SA	10	Naamloze Venootschap/Société Anonyme	2		100	100	100	1	100	Yes	1	medium	nr	no
Belgium	529900K9B0N5BT6948 47BE00770	2	Euler Hermes Services Belgium S.A.		Naamloze Venootschap/Société Anonyme	2		100	79	100	1	79	Yes	10	small	nr	no
Belgium	5299001Z6DYJG67B42 98	1	Euler Hermes Patrimonia SA	10	Naamloze Venootschap/Société Anonyme	2		100		100	1	79	Yes	1	big	nr	no
Belgium	529900EU2PIG4IH6RF3 6	1	Allianz Benelux S.A.	4	Naamloze Venootschap/Société Anonyme	2	Banque Nationale de Belgique	100	100	100	1	100	Yes	1	big	Sllr	no

Country	Identification code of the undertaking	Type of code of the ID of the undertaking	Legal name of the undertaking	Type of under- taking	Legal form	Category (mutual/ non- mutual)	Supervisory authority	% capital share	% used for the establishment of accounting consolidated accounts	% voting rights	Level of influence	Proportional share used for the Group solvency calculation	Inclusion in the scope of Group supervision [Yes/No]	Method used and under method 1, treatment of the undertaking	Size	Regulation status	Internal model used for Group reporting
C0010	C0020	C0030	C0040	C0050	C0060	C0070	C0080	C0180	C0190	C0200	C0220	C0230	C0240	C0260	Ad	ditional informati	on
Belgium	529900K9B0N5BT6948 47BE00870	2	Euler Hermes South Express S.A.	10	Naamloze Venootschap/Société Anonyme	2		100		100	1	79	Yes	1	medium	nr	no
Belgium	529900K9B0N5BT6948 47BE00880	2	UP 36 SA	10	Naamloze Venootschap/Société Anonyme	2		100	100	100	1	100	Yes	1	small	nr	no
Benin	213800HTWA6NVU14 N195	1	Allianz Bénin Assurances SA	2	Other	2	Commission Régionale de Contrôle des Assurances	84		84	1	0	Yes	8	small	icor	no
Bermuda	549300HXDUJKHIYGX8 81	1	Allianz Life (Bermuda) Ltd.	1	Company Limited by shares	2	Bermuda Monetary Authority	100	100	100	1	0	Yes	8	medium	icor	no
Bermuda	529900K9B0N5BT6948 47BM00040	2	Professional Agencies Reinsurance Limited	5	Company Limited by shares	2		14	14	14	2	0	Yes	8	small	nr	no
Bermuda	529900K9B0N5BT6948 47BM00130	2	Allianz Global Corporate & Specialty of Bermuda Ltd.	2	Company Limited by shares	2	Bermuda Monetary Authority	100	100	100	1	100	Yes	1	small	icor	yes
Bermuda	529900K9B0N5BT6948 47BM00230	2	Allianz Re Bermuda Life Ltd.	3	Company Limited by shares	2	Bermuda Monetary Authority	100	100	100	1	0	Yes	8	small	icor	no
Bermuda	529900K9B0N5BT6948 47US00730	2	Wm. H McGee & Co. (Bermuda) Ltd.	10	Company Limited by shares	2		100	100	100	1	100	Yes	1	small	nr	no
Bermuda	5493008OXG9XCTS4D U47	1	Allianz Risk Transfer (Bermuda) Ltd.	2	Company Limited by shares	2	Bermuda Monetary Authority	100	100	100	1	100	Yes	7	medium	icor	no
Brazil	529900K9B0N5BT6948 47BR00050	2	Brasil de Imóveis e Participações Ltda.		Sociedade por Quotas de Responsabilidade Limitada	2		100	100	100	1	100	Yes	1	small	nr	no
Brazil	529900K9B0N5BT6948 47BR00070	2	Corsetec Assessoria e Corretagem de Seguros Ltda.	99	Sociedade por Quotas de Responsabilidade Limitada	2		100	100	100	1	100	Yes	10	small	nr	no
Brazil	529900L892ETN2C73I1 4	1	Allianz do Brasil Participações Ltda.	10	Sociedade por Quotas de Responsabilidade Limitada	2		100	100	100	1	100	Yes	1	big	nr	yes
Brazil	52990029IMWMN6BU0 529	1	Allianz Seguros S.A.	2	Sociedade Anônima	2	Superintendência de Seguros Privados	100	100	100	1	100	Yes	1	big	icor	no
Brazil	549300YLC34AZ5M21X 71	1	AWP Service Brasil Ltda.	10	Sociedade por Quotas de Responsabilidade Limitada	2		100	100	100	1	100	Yes	1	medium	nr	no
Brazil	529900V7ZK1HT9W7C 370	1	AGCS Resseguros Brasil S.A.	3	Sociedade Anônima	2	Superintendência de Seguros Privados	100	100	100	1	100	Yes	7	medium	icor	no
Brazil	529900K9B0N5BT6948 47BR00200	2	Euler Hermes Seguros de Crédito S.A.	2	Sociedade Anônima	2	Superintendência de Seguros Privados	100	79	100	1	0	Yes	8	medium	icor	no
Brazil	52990077XRD6GPI8E2 93	1	Allianz Saúde S.A.	2	Sociedade Anônima	2	Agencia Nacional de Saúde Suplementar	100	100	100	1	100	Yes	1	medium	icor	no
Brazil	529900K9B0N5BT6948 47BR00400	2	Euler Hermes Serviços de Gestão de Riscos Ltda.	99	Sociedade por Quotas de Responsabilidade Limitada	2		100	79	100	1	0	Yes	8	medium	nr	no

Country	Identification code of the undertaking	Type of code of the ID of the undertaking	Legal name of the undertaking	Type of under- taking	Legal form	Category (mutual/ non- mutual)	Supervisory authority	% capital share	% used for the establishment of accounting consolidated accounts	% voting rights	Level of	Proportional share used for the Group solvency calculation	Inclusion in the scope of Group supervision [Yes/No]	Method used and under method 1, treatment of the undertaking	Size	Regulation status	Internal model used for Group reporting
C0010	C0020	C0030	C0040	C0050	C0060	C0070	C0080	C0180	C0190	C0200	C0220	C0230	C0240	C0260	Ad	ditional informati	on
Brazil	529900K9B0N5BT6948 47BR00610	2	Mondial Protection Corretora de Seguros Ltda.	10	Sociedade por Quotas de Responsabilidade Limitada	2		100	100	100	1	100	Yes	1	small	nr	no
Brazil	529900K9B0N5BT6948 47BR00650	2	Allianz Global Corporate & Specialty SE Escritório de Representação no Brasil Ltda.	99	Sociedade por Quotas de Responsabilidade Limitada	2		100	100	100	1	100	Yes	10	small	nr	no
Brazil	529900K9B0N5BT6948 47BR00660	2	PIMCO Latin America Administradora de Carteiras Ltda.	8	Sociedade por Quotas de Responsabilidade Limitada	2	Comissao de Valores Mobiliarios	100	96	100	1	96	Yes	4	small	OS	no
Brazil	529900K9B0N5BT6948 47BR00670	2	Allianz Global Corporate & Specialty do Brasil Participações Ltda.	10	Sociedade por Quotas de Responsabilidade Limitada	2		100	100	100	1	100	Yes	1	big	nr	yes
Brazil	549300UI6FSDDGWSE C03	1	Prosperaz Fundo de Investimento Renda Fixa Crédito Privado	99	Investment Fund	2		100	100	100	1	100	Yes	1	n/a	nr	no
Brazil	549300O2E3NK885KN E18	1	Advanz Fundo de Investimento Renda Fixa Crédito Privado	99	Investment Fund	2		100	100	100	1	100	Yes	1	n/a	nr	no
Brazil	529900K9B0N5BT6948 47BR00730	2	PIMCO RAE Fundamental Global Equities Plus Fundo de Investimento Multimercado Investimento no Exterior	99	Investment Fund	2		100	100	100	1	100	Yes	1	n/a	nr	no
British Virgin Islands	549300V5J7VWTFWTZ Y22	1	PIMCO Japan Ltd.	8	Limited Company	2	Financial Services Agency	100	96	100	1	96	Yes	4	medium	OS	no
Brunei Darussalam	391200S28LX6UGILYU6 2	1	Brunei National Insurance Company Berhad Ltd.	2	Limited Company	2	Ministry of Finance Brunei	25	25	25	2	0	Yes	8	medium	icor	no
Bulgaria	259400UB1DGSK7SCP 470	1	Allianz Bank Bulgaria AD		Aktionerno Druzhestvo	2	Bulgarian National Bank	100	66	100	1	66	Yes	4	big	05	no
Bulgaria	529900AY9GPDH3OQF 009	1	ZAD Energia	2	Aktionerno Druzhestvo	2	Financial Supervision Commission	51	34	51	1	34	Yes	1	medium	Sllr	no
Bulgaria	529900NJYUGRO908K V84	1	Allianz Bulgaria Holding AD	5	Aktionerno Druzhestvo	2		66	66	66	1	66	Yes	1	medium	nr	yes
Bulgaria	529900KLBAA2R1BY0X 45	1	ZAD Allianz Bulgaria Zhivot	4	Limited Company	2	Financial Supervision Commission	99	65	99	1	65	Yes	1	medium	SIIr	no
Bulgaria	529900B6DRCZ3ROAQ W27	1	POD Allianz Bulgaria AD	9	Aktionerno Druzhestvo	2	Financial Supervision Commission	66	44	66	1	44	Yes	4	medium	05	no
Bulgaria	529900BNGN523NOY WP15	1	ZAD Allianz Bulgaria	2	Limited Company	2	Financial Supervision Commission	87	58	87	1	58	Yes	1	medium	SIIr	no
Bulgaria	529900K9B0N5BT6948 47BG00160	2	Euler Hermes Services Bulgaria EOOD	99	Druzhestvo z Ogranichena Otgovornost	2		100	79	100	1	79	Yes	10	small	nr	no

Country	Identification code of the undertaking	Type of code of the ID of the undertaking	Legal name of the undertaking	Type of under- taking	Legal form	Category (mutual/ non- mutual)	Supervisory authority	% capital share	% used for the establishment of accounting consolidated accounts	% voting rights	Level of influence	Proportional share used for the Group solvency calculation	Inclusion in the scope of Group supervision [Yes/No]	Method used and under method 1, treatment of the undertaking	Size	Regulation status	Internal model used for Group reporting
C0010	C0020	C0030	C0040	C0050	C0060	C0070	C0080	C0180	C0190	C0200	C0220	C0230	C0240	C0260	Ad	ditional informati	ion
Bulgaria	529900K9B0N5BT6948 47BG00900	2	Allianz Leasing Bulgaria AD	99	Aktionerno Druzhestvo	2		51	34	51	1	34	Yes	10	medium	nr	no
Burkina Faso	213800V1XI4N1RO2M 895	1	Allianz Burkina Assurances SA	2	Other	2	Commission Régionale de Contrôle des Assurances	60	60	60	1	0	Yes		small	icor	no
Burkina Faso	213800X6SI74K1315M 77	1	Allianz Burkina Assurances Vie SA	1	Limited Company	2	Commission Régionale de Contrôle des Assurances	72	72	72	1	0	Yes		small	icor	no
Cameroon	2138003H8TOS1YL3X7 15	1	Allianz Cameroun Assurances SA	2	Stock Corporation	2	Commission Régionale de Contrôle des Assurances	75	74	75	1	0	Yes	8	medium	icor	no
Cameroon	213800PTTXJRGVFTXK 18	1	Allianz Cameroun Assurances Vie SA	1	Stock Corporation	2	Commission Régionale de Contrôle des Assurances	76	76	76	1	0	Yes	8	small	icor	no
Canada	549300Z39KJ0TNOI3F7 3	1	AZGA Service Canada Inc.	10	Incorporation	2		55	55	55	1	55	Yes	1	medium	nr	no
Canada	529900K9B0N5BT6948 47CA00220	2	AZGA Insurance Agency Canada Ltd.	10	Limited Partnership / Societe en comandite simple	2		100	55	100	1	55	Yes	1	small	nr	no
Canada	529900K9B0N5BT6948 47CA00330	2	Ontario Limited	10	Limited Partnership / Societe en comandite simple	2		100	100	100	1	100	Yes	1	small	nr	no
Canada	529900K9B0N5BT6948 47CA00340	2	AIM Underwriting Limited	10	Limited Partnership / Societe en comandite simple	2		100	100	100	1	100	Yes	1	small	nr	no
Canada	529900K9B0N5BT6948 47CA00350	2	Euler Hermes Canada Services Inc.	10	Incorporation	2		100	79	100	1	79	Yes	1	small	nr	no
Canada	529900K9B0N5BT6948 47CA00450	2	PIMCO GP I Canada Corporation	10	Corporation / Société Anonyme	2		100	96	100	1	96	Yes	4	small	nr	no
Canada	549300PNZNS0LQSMZ 318	1	PIMCO Canada Corp.	8	Federal Corporation (CBCA) / Société Anonyme (CBCA)	2	Ontario Securities Commission	100	96	100	1	96	Yes	4	medium	05	no
Cayman Islands	529900K9B0N5BT6948 47GB01060	2	Allianz Global Investors Nominee Services Ltd.	8	Company Limited by Shares	2	Cayman Islands Monetary Authority	100	100	100	1	100	Yes	4	small	OS	no
Cayman Islands	8V7YVTAEX0E26UIUQI 40	1	PIMCO Emerging Markets Bond Fund III	99	Investment Fund	2		54	54	54	1	54	Yes	1	n/a	nr	no
Cayman Islands	529900K9B0N5BT6948 47KY00630	2	Carlyle China Realty L.P.	99	Limited Partnership	2		15	15	15	2	15	Yes	10	n/a	nr	no
Cayman Islands	529900K9B0N5BT6948 47KY00640	2	Carlyle China Rome Logistics L.P.	99	Limited Partnership	2		63	63	63	2	63	Yes	10	n/a	nr	no
Cayman Islands	529900K9B0N5BT6948 47KY00770	2	PIMCO GP XXIII Ltd.	10	Company Limited by Shares	2		100	96	100	1	96	Yes	4	small	nr	no
Central African Republic	213800V5IW3FAEXB31 52	1	Allianz Centrafrique Assurances SA	2	Limited Company	2	Commission Régionale de Contrôle des Assurances	88	66	88	1	0	Yes	8	small	icor	no

Appendix

Country	Identification code of the undertaking	Type of code of the ID of the undertaking	Legal name of the undertaking	Type of under- taking	Legal form	Category (mutual/ non- mutual)	Supervisory authority	% capital share	% used for the establishment of accounting consolidated accounts	% voting rights	Level of influence	Proportional share used for the Group solvency calculation	Inclusion in the scope of Group supervision [Yes/No]	Method used and under method 1, treatment of the undertaking	Size	Regulation status	Internal model used for Group reporting
C0010	C0020	C0030	C0040	C0050	C0060	C0070	C0080	C0180	C0190	C0200	C0220	C0230	C0240	C0260	Ad	ditional informati	.on
Chile	529900K9B0N5BT6948 47CL00270	2	AWP Chile Limitada	10	Sociedades de responsabilidad limitada	2		100	100	100	1	100	Yes	1	small	nr	no
China	300300F100174400002 9	1	Allianz China General Insurance Company Ltd.	2	Limited	2	China Insurance Regulatory Commission China Securities	100	100	100	1	0	Yes		medium	icor	no
China	529900K9B0N5BT6948 47CN00120	2	Guotai Jun'an Allianz Fund Management Co. Ltd.	8	Limited	2	Regulatory Commission, Shanghai B	49	49	49	2	49	Yes	10	medium	05	no
China	3003007NS74U094BU0 25	1		10	Limited	2		100	100	100	1	100	Yes	1	medium	nr	no
China	529900K9B0N5BT6948 47CN00250 300300AKF0QPZ81EWI	2	Euler Hermes Consulting (Shanghai) Co. Ltd. CPIC Allianz Health	99	Limited	2	China Insurance	100		100	1	79	Yes	10	small	nr	no
China	300300AKF0QP281EWI 45	1	Insurance Co. Ltd.	1	Limited	2	Regulatory Commission	23	23	23	2	0	Yes		big	icor	no
China	529900K9B0N5BT6948 47CN00340	2	Allianz Global Investors (Shanghai) Limited		Limited	2	China Securities Regulatory Commission	100	100	100	1	100	Yes	4	small	05	no
China	529900K9B0N5BT6948 47CN00350	2	AWP Insurance Brokerage (Beijing) Co. Ltd.	99	Limited	2		100	25	25	2	25	Yes	10	small	nr	no
China	529900K9B0N5BT6948 47CN00360	2	Fu An Management Consulting Co. Ltd.	10	Limited	2		1	1	67	1	1	Yes	1	medium	nr	no
China	529900K9B0N5BT6948 47CN00370	2	CPPIC Euler Hermes Insurance Sales Co. Ltd.	99	Limited	2		49	39	49	2	39	Yes	10	small	nr	no
China	529900K9B0N5BT6948 47CN00400	2	Shanghai BaiAn Information Technology Co. Ltd.	99	Limited	2		20	20	20	2	20	Yes	10	small	nr	no
China	5493001DUR7B8S0XQ 432 5493003X0QODYIHUQ	1	Allianz China Life Insurance Co. Ltd.	1	Limited	2	China Insurance Regulatory Commission	51	51	51	1	0	Yes		medium	icor	no
Colombia	U61	1	Allianz Colombia S.A.	10	Sociedad Anónima	2		100	100	100	1	100	Yes	1	big	nr	yes
Colombia	54930013W3TZHBMV B633	1	Allianz Seguros S.A.	2	Sociedad Anónima	2	Superintendencia Financiera de Colombia	100	100	100	1	0	Yes		medium	icor	no
Colombia	529900K9B0N5BT6948 47CO00090	2	Allianz Inversiones S.A.	99	Sociedad Anónima	2		100	100	100	1	100	Yes	10	medium	nr	no
Colombia	529900K9B0N5BT6948 47CO00140	2	Compañía Colombiana de Servicio Automotriz S.A.	10	Sociedad Anónima	2		100	100	100	1	0	Yes		small	nr	no
Colombia	529900K9B0N5BT6948 47CO00390	2	Allianz SAS S.A.S.	99	Sociedad por Acciones Simplificada	2		100	100	100	1	100	Yes	10	small	nr	no
Colombia	529900K9B0N5BT6948 47CO00410	2	AWP Colombia SAS	10	Sociedad por Acciones Simplificada	2		100	100	100	1	100	Yes	1	small	nr	no
Colombia	549300B3Y1IQN3XZ25 02	1	Allianz Seguros de Vida S.A.	4	Sociedad Anónima	2	Superintendencia Financiera de Colombia	100	100	100	1	0	Yes		medium	icor	no
Cote d'Ivoire	213800DPJ17YNNDL4J 39	1	Allianz Côte d'Ivoire Assurances Vie SA	1	Limited Company	2	Commission Régionale de Contrôle des Assurances	71	71	71	1	0	Yes		medium	icor	no

Country	Identification code of the undertaking	Type of code of the ID of the undertaking	Legal name of the undertaking	Type of under- taking	Legal form	Category (mutual/ non- mutual)	Supervisory authority	% capital share	% used for the establishment of accounting consolidated accounts	% voting rights	Level of influence	Proportional share used for the Group solvency calculation	Inclusion in the scope of Group supervision [Yes/No]	Method used and under method 1, treatment of the undertaking	Size	Regulation status	Internal model used for Group reporting
C0010	C0020	C0030	C0040	C0050	C0060	C0070	C0080	C0180	C0190	C0200	C0220	C0230	C0240	C0260	Ad	ditional informat	on
Cote d'Ivoire	21380014IC45ODKXQT 46	1	Allianz Côte d'Ivoire Assurances SA	2	Limited Company	2	Commission Régionale de Contrôle des Assurances	74	74	74	1	0	Yes	8	medium	icor	no
Cote d'Ivoire	529900K9B0N5BT6948 47Cl00110	2	SIFCOM Assur S.A.	99	Stock Corporation	2		60	44	60	1	0	Yes		small	nr	no
Cote d'Ivoire	213800UC2GAEY4OBZ T51	1	RE-AA SA	2	Stock Corporation	2	Commission Régionale de Contrôle des Assurances	99	98	99	1	0	Yes		small	icor	no
Cote d'Ivoire	529900K9B0N5BT6948 47CI00160	2	Allianz Africa Services SA	10	Limited Company	2		100	100	100	1	0	Yes		small	nr	no
Croatia	549300GMPWLFNKRG JM28	1	Allianz ZB d.o.o. Company for the Management of Obligatory Pension Funds	9	Drustvo s ogranicenom odgovornoscu	2	Hrvatska agencija za nadzor financijskih usluga	51	51	51	1	51	Yes	4	medium	OS	no
Croatia	549300C65O9G9XDGG V12	1	Allianz ZB d.o.o. Company for the Management of Voluntary Pension Funds	9	Drustvo s ogranicenom odgovornoscu	2	Hrvatska agencija za nadzor financijskih usluga	51	51	51	1	51	Yes	4	small	OS	no
Croatia	529900K9B0N5BT6948 47HR00110	2	Allianz Invest d.o.o.	8	Drustvo s ogranicenom odgovornoscu	2	Hrvatska agencija za nadzor financijskih usluga	100	83	100	1	83	Yes	4	small	05	no
Croatia	529900K9B0N5BT6948 47HR00120	2	AZ Servisni centar d.o.o.	99	Drustvo s ogranicenom odgovornoscu	2		100	83	100	1	83	Yes	10	small	nr	no
Croatia	529900K9B0N5BT6948 47HR00130	2	Autoelektro tehnicki pregledi d.o.o.	99	Drustvo s ogranicenom odgovornoscu	2		49	41	49	2	41	Yes	10	small	nr	no
Croatia	529900K9B0N5BT6948 47HR00140	2	Adriatic Motorways d.d.	99	Dionicko drustvo	2		33	33	33	2	33	Yes	10	small	nr	no
Croatia	5493006D8G55YM4416 22	1	Allianz Zagreb d.d.	4	Dionicko drustvo	2	Hrvatska agencija za nadzor financijskih usluga	83	83	83	1	83	Yes	1	big	Sllr	no
Czech Republic	529900K9B0N5BT6948 47CZ00020	2	AWP Solutions CR a SR s.r.o.	10	Spolecnost s rucením omezeným	2		100	100	100	1	100	Yes	1	small	nr	no
Czech Republic	529900K9B0N5BT6948 47CZ00060	2	Euler Hermes Services Ceská republika s.r.o.	99	Spolecnost s rucením omezeným	2		100	79	100	1	79	Yes	10	small	nr	no
Czech Republic	31570001DR444NDWY 585	1	Allianz kontakt s.r.o.	99	Spolecnost s rucením omezeným	2		100	100	100	1	100	Yes	10	small	nr	no
Czech Republic	3157009EKM68TWXT4 R59	1	Diamond Point a.s.	10	Akciová spolecnost	2		100	100	100	1	100	Yes	1	medium	nr	no
Czech Republic	315700100000005189 3	1	NET4GAS Holdings s.r.o.	99	Spolecnost s rucením omezeným	2		50	50	50	2	50	Yes	10	big	nr	no
Czech Republic	5299007KUKZ04LK29K 58	1	Allianz pojistovna a.s.	4	Akciová spolecnost	2	Czeská národní banka	100	100	100	1	100	Yes	1	big	Sllr	no
Czech Republic	529900UM73NGF8E4Y Y91	1	Allianz penzijní spolecnost a.s.	9	Akciová spolecnost	2	Czeská národní banka	100	100	100	1	100	Yes	4	medium	05	no
Egypt	529900K9B0N5BT6948 47EG00020	2	Allianz Life Assurance Company-Egypt S.A.E.	1	Stock Corporation	2	Egyptian Financial Supervisory Authority	100	100	100	1	0	Yes	8	medium	icor	no
Egypt	529900K9B0N5BT6948 47EG00060	2	NEXtCARE Egypt LLC	10	Limited Company	2		100	75	100	1	75	Yes	1	small	nr	no

Country	Identification code of the undertaking	Type of code of the ID of the undertaking	Legal name of the undertaking	Type of under- taking	Legal form	Category (mutual/ non- mutual)	Supervisory authority	% capital share	% used for the establishment of accounting consolidated accounts	% voting rights	Level of influence	Proportional share used for the Group solvency calculation	Inclusion in the scope of Group supervision [Yes/No]	Method used and under method 1, treatment of the undertaking	Size	Regulation status	Internal model used for Group reporting
C0010	C0020	C0030	C0040	C0050	C0060	C0070	C0080	C0180	C0190	C0200	C0220	C0230	C0240	C0260	Ad	ditional informati	on
Egypt	529900K9B0N5BT6948 47EG00070	2	Allianz Egypt for Financial Investments Company S.A.E.	99	Stock Corporation	2		100	100	100	1	100	Yes	10	small	nr	no
Egypt	529900K9B0N5BT6948 47EG00080	2	Allianz Insurance Company- Egypt S.A.E.	2	Stock Corporation	2	Egyptian Financial Supervisory Authority	95	95	95	1	0	Yes		medium	icor	no
Finland	529900K9B0N5BT6948 47FI00040	2	Kiinteistöosakeyhtiö Eteläesplanadi 2 Oy	10	Osakeyhtiö	2		100	100	100	1	100	Yes	1	medium	nr	no
Finland	549300E3579ZLQYEO0 31	1	Jouttikallio Wind Oy	99	Osakeyhtiö	2		100		100	1		Yes	10	medium	nr	no
Finland	743700K30ZGLCJNL8L 10	1	Joukhaisselän Tuulipuisto Oy	99	Osakeyhtiö	2		100	100	100	1	100	Yes	10	medium	nr	no
Finland	7437003S0EBN1FMH2 O20	1	Saarenkylä Tuulipuisto Oy	99	Osakeyhtiö	2		100	100	100	1	100	Yes	10	medium	nr	no
Finland	7437003X0R3CIVH15N 76	1	Kuolavaara-Keulakkopään Tuulipuisto Oy	99	Osakeyhtiö	2		100	100	100	1	100	Yes	10	medium	nr	no
France	969500YP677G8D10KG 56	1	Allianz Vie S.A.	1	Société anonyme	2	Autorité de contrôle prudentiel et de résolution	100	100	100	1	100	Yes	1	big	SIIr	yes
France	9695004LANB580IU7A 77	1	Allianz Informatique G.I.E.	10	Groupement d'Intérêts Economiques	2		100	100	100	1	100	Yes	1	small	nr	no
France	529900K9B0N5BT6948 47FR00120	2	Allianz Cash SAS	10	Société par actions simplifiée	2		100	100	100	1	100	Yes	1	medium	nr	no
France	9695007ZVIE64Z3JZ41 6	1	Allianz France S.A.	5	Société Anonyme	2		100	100	100	1	100	Yes	1	big	nr	yes
France	529900K9B0N5BT6948 47FR00300	2	SAS Madeleine Opéra	10	Société par actions simplifiée	2		100	100	100	1	100	Yes	1	big	nr	no
France	9695000MI3WEG9PG WB39	1	Allianz Real Estate France SAS	99	Société par actions simplifiée	2		100	100	100	1	100	Yes	10	small	nr	no
France	969500QXMT13WDPX UW34	1	Calypso S.A.	2	Société anonyme	2	Autorité de contrôle prudentiel et de résolution	100	100	100	1	100	Yes	1	medium	SIIr	no
France	529900K9B0N5BT6948 47FR00560	2	Saint-Barth Assurances S.à r.l.	99	Société à responsabilité limitée	2		100	100	100	1	100	Yes	10	small	nr	no
France	9695009Y61KPW5UN8 W61	1	Euler Hermes Crédit France S.A.S.		Société par actions simplifiée	2	Autorité de contrôle prudentiel et de résolution	100	79	100	1	79	Yes	4	big	05	no
France	529900K9B0N5BT6948 47FR00790	2	Euler Hermes Recouvrement France S.A.S.	10	Société par actions simplifiée	2		100	79	100	1	79	Yes	1	medium	nr	no
France	5299007V9H7DDUANP V51	1	Euler Hermes Services S.A.S.	10	Société par actions simplifiée	2		100	79	100	1	79	Yes	1	small	nr	no
France	5299004OAO2LCDHTJ5 14	1	Euler Hermes Asset Management France S.A.		Société anonyme	2	Autorité de contrôle prudentiel et de résolution	100	79	100	1	79	Yes	4	small	05	no
France	969500B1EE98I4QA2X 57	1	Allianz Banque S.A.		Société anonyme	2	Autorité de contrôle prudentiel et de résolution	100	100	100	1	100	Yes	4	big	OS	no
France	529900AJFTU1CPN1X1 76	1	Euler Hermes Group SA	5	Société anonyme	2		79		79	1	79	Yes	1	big	nr	yes

Country	Identification code of the undertaking	Type of code of the ID of the undertaking	Legal name of the undertaking	Type of under- taking	Legal form	Category (mutual/ non- mutual)	Supervisory authority	% capital share	% used for the establishment of accounting consolidated accounts	% voting rights	Level of influence	Proportional share used for the Group solvency calculation	Inclusion in the scope of Group supervision [Yes/No]	Method used and under method 1, treatment of the undertaking	Size	Regulation status	Internal model used for Group reporting
C0010	C0020	C0030	C0040	C0050	C0060	C0070	C0080	C0180	C0190	C0200	C0220	C0230	C0240	C0260	Ad	ditional informati	on
France	529900K9B0N5BT6948 47FR00960	2	Société Européenne de Protection et de Services d'Assistance à Domicile S.A.	10	Société anonyme	2		56	56	56	1	56	Yes	1	small	nr	no
France	529900K9B0N5BT6948 47FR00970	2	AWP Réunion SAS	10	Société par actions simplifiée	2		100	100	100	1	100	Yes	1	small	nr	no
France	529900K9B0N5BT6948 47FR00980	2	Gestion de Téléassistance et de Services S.A.	10	Société Anonyme	2		100	100	100	1	100	Yes	1	small	nr	no
France	529900K9B0N5BT6948 47FR00990	2	Téléservices et Sécurité "TEL2S" SARL	10	Société à responsabilité limitée	2		100	100	100	1	100	Yes	1	small	nr	no
France	529900K9B0N5BT6948 47FR01060	2	Eurl 20/22 Le Peletier	10	Entreprise unipersonnelle à responsabilité limitée	2		100	100	100	1	100	Yes	1	medium	nr	no
France	969500DFYP7BYUE1I6 96	1	La Rurale SA	2	Société anonyme	2	Autorité de contrôle prudentiel et de résolution	100	100	100	1	100	Yes	1	small	SIIr	no
France	529900K9B0N5BT6948 47FR01140	2	Assurance France Aviation S.A.	99	Société anonyme	2	Autorité de contrôle des assurances et des mutuell	100	100	100	1	100	Yes	10	small	nr	no
France	9695009NZMKVXHAJ7 K10	1	Protexia France S.A.	2	Société anonyme	2	Autorité de contrôle prudentiel et de résolution	100	100	100	1	100	Yes	1	medium	SIIr	no
France	529900K9B0N5BT6948 47FR01240	2	SA Vignobles de Larose	99	Société anonyme	2		100	100	100	1	100	Yes	10	medium	nr	no
France	529900K9B0N5BT6948 47FR01350	2	Assistance Courtage d'Assurance et de Réassurance S.A.	10	Société anonyme	2		100	100	100	1	100	Yes	1	medium	nr	no
France	969500TXEOTML43LA O87	1	Generation Vie S.A.	1	Société Anonyme	2	Autorité de contrôle prudentiel et de résolution	53	52	52	1	52	Yes	1	medium	SIIr	yes
France	529900K9B0N5BT6948 47FR01610	2	SC Holding SAS	99	Société par actions simplifiée	2		50	50	50	2	50	Yes	10	medium	nr	no
France	529900K9B0N5BT6948 47FR01630	2	Allianz France Richelieu 1 S.A.S.	10	Société par actions simplifiée	2		100	100	100	1	100	Yes	1	big	nr	no
France	9695007A0Y06E3Z4HX 22	1	Immovalor Gestion S.A.	15	Société anonyme	2	Autorité des marches financiers	100	100	100	1	100	Yes	4	medium	OS	no
France	529900K9B0N5BT6948 47FR02120	2	Bilan Services S.N.C.	99	Société en nom collectif	2		66	52	66	1	52	Yes	10	small	nr	no
France	529900K9B0N5BT6948 47FR02130	2	COGAR S.à r.l.	99	Société à responsabilité limitée	2		100	79	100	1	79	Yes	10	small	nr	no
France	529900K9B0N5BT6948 47FR02530	2	CEPE de Langres Sud S.à r.l.	99	Société à responsabilité limitée	2		100	100	100	1	100	Yes	10	small	nr	no
France	529900K9B0N5BT6948 47FR02540	2	Parc Eolien de la Sole du Bois SAS	99	Société par actions simplifiée	2		100	100	100	1	100	Yes	10	medium	nr	no
France	529900K9B0N5BT6948 47FR02550	2	Parc Eolien du Bois Guillaume SAS	99	Société par actions simplifiée	2		100	100	100	1	100	Yes	10	small	nr	no

Country	Identification code of the undertaking	Type of code of the ID of the undertaking	Legal name of the undertaking	Type of under- taking	Legal form	Category (mutual/ non- mutual)	Supervisory authority	% capital share	% used for the establishment of accounting consolidated accounts	% voting rights	Level of influence	Proportional share used for the Group solvency calculation	Inclusion in the scope of Group supervision [Yes/No]	Method used and under method 1, treatment of the undertaking	Size	Regulation status	Internal model used for Group reporting
C0010	C0020	C0030	C0040	C0050	C0060	C0070	C0080	C0180	C0190	C0200	C0220	C0230	C0240	C0260	Ado	ditional informat	.on
France	529900K9B0N5BT6948 47FR02570	2	AIM Equity Europe Cantons	99	Investment Fund	2		100	100	100	1	100	Yes	1	n/a	nr	no
France	529900K9B0N5BT6948 47FR02620	2	SCI Volnay	10	Société civile immobilière	2		100	100	100	1	100	Yes	1	big	nr	no
France	529900PGXASIVRCEO O80	1	AIM Equity US	99	Investment Fund	2		100	100	100	1	100	Yes	1	n/a	nr	no
France	529900K9B0N5BT6948 47FR02690	2	Société d'Energie Eolien Cambon SAS	99	Société par actions simplifiée	2		100	99	100	1		Yes	10	small	nr	no
France	529900K9B0N5BT6948 47FR02700	2	SCI ESQ	10	Société civile immobilière	2		75	75	75	1	75	Yes	1	big	nr	no
France	529900K9B0N5BT6948 47FR02760	2	Allianz France Real Estate Invest SPPICAV	10	Société à Prépondérance Immobilière à Capital Variable	2		100	100	100	1	100	Yes	1	big	nr	no
France	529900K9B0N5BT6948 47FR02830	2	SAS Allianz Serbie	10	Société par actions simplifiée	2		100	100	100	1	100	Yes	1	big	nr	no
France	529900K9B0N5BT6948 47FR02840	2	SAS Allianz Rivoli	10	Société par actions simplifiée	2		100	100	100	1	100	Yes	1	big	nr	no
France	969500YO80ZSKIWQM S43	1	Allianz Equity Large Cap EMU	99	Investment Fund	2		100	100	100	1	100	Yes	1	n/a	nr	no
France	969500XK72WXSYHLG S49	1	Allianz Bonds Diversified Euro	99	Investment Fund	2		100	100	100	1	100	Yes	1	n/a	nr	no
France	529900K9B0N5BT6948 47FR02870	2	Allianz Equity Emerging Markets 1	99	Investment Fund	2		100	100	100	1	100	Yes	1	n/a	nr	no
France	5299004GCBDUC8O0K P37	1	Allianz Bonds Euro High Yield	99	Investment Fund	2		100	100	100	1	100	Yes	1	n/a	nr	no
France	529900K9B0N5BT6948 47FR02910	2	ICC Evaluation SARL	99	Société à responsabilité limitée	2		100	100	100	1	100	Yes	10	small	nr	no
France	529900K9B0N5BT6948 47FR02940	2	SAS Boutique Vignoble de Larose	99	Société par actions simplifiée	2		100	100	100	1	100	Yes	10	small	nr	no
France	529900K9B0N5BT6948 47FR02970	2	Parc Eolien des Mistandines SAS	99	Société par actions simplifiée	2		100	99	100	1	99	Yes	10	small	nr	no
France	529900K9B0N5BT6948 47FR02980	2	Creactif Allocation	99	Investment Fund	2		100	100	100	1	100	Yes	1	n/a	nr	no
France	529900K9B0N5BT6948 47FR03040	2	Parc Eolien de Forge SAS	99	Société par actions simplifiée	2		100	99	100	1	99	Yes	10	small	nr	no
France	529900K9B0N5BT6948 47FR03050	2	Financière Callisto SAS	99	Société par actions simplifiée	2		100		100	1	79	Yes	10	small	nr	no
France	529900K9B0N5BT6948 47FR03070	2	35° East SAS	99	Société par actions simplifiée	2		100	79	100	1	79	Yes	10	small	nr	no
France	529900K9B0N5BT6948 47FR03100	2	SAS Allianz Forum Seine	10	Société par actions simplifiée	2		100	100	100	1	100	Yes	1	big	nr	no

Country	Identification code of the undertaking	Type of code of the ID of the undertaking	Legal name of the undertaking	Type of under- taking	Legal form	Category (mutual/ non- mutual)	Supervisory authority	% capital share	% used for the establishment of accounting consolidated accounts	% voting rights	Level of	Proportional share used for the Group solvency calculation	Inclusion in the scope of Group supervision [Yes/No]	Method used and under method 1, treatment of the undertaking	Size	Regulation status	Internal model used for Group reporting
C0010	C0020	C0030	C0040	C0050	C0060	C0070	C0080	C0180	C0190	C0200	C0220	C0230	C0240	C0260	Ad	ditional informati	on
France	529900K9B0N5BT6948 47FR03110	2	SAS Passage des princes	10	Société par actions simplifiée	2		100	100	100	1	100	Yes	1	big	nr	no
France	529900K9B0N5BT6948 47FR03120	2	Centrale Photovoltaique de Saint Marcel sur aude SAS	99	Société par actions simplifiée	2		100	99	100	1	99	Yes	10	small	nr	no
France	529900K9B0N5BT6948 47FR03130	2	Centrale Photovoltaique de Valensole SAS	99	Société par actions simplifiée	2		100	99	100	1	99	Yes	10	small	nr	no
France	529900K9B0N5BT6948 47FR03140	2	Allianz France Investissement OPCI	10	Investment Fund	2		100	100	100	1	100	Yes	1	big	nr	no
France	529900K9B0N5BT6948 47FR03150	2	SAS 20 pompidou	10	Société par actions simplifiée	2		100	100	100	1	100	Yes	1	big	nr	no
France	529900K9B0N5BT6948 47FR03160	2	Société d'Exploitation du Parc Eolien d'Aussac Vadalle SAS		Société par actions simplifiée	2		100	99	100	1	99	Yes	10	small	nr	no
France	529900K9B0N5BT6948 47FR03170	2	SAS Société d'Exploitation du Parc Eolien de Nélausa	99	Société par actions simplifiée	2		100	99	100	1	99	Yes	10	small	nr	no
France	529900K9B0N5BT6948 47FR03190	2	Parc Eolien de Longchamps SAS	99	Société par actions simplifiée	2		100	99	100	1	99	Yes	10	small	nr	no
France	529900K9B0N5BT6948 47FR03200	2	Parc Eolien de Croquettes SAS	99	Société par actions simplifiée	2		100	99	100	1	99	Yes	10	small	nr	no
France	969500SFJC3GJLBFYB9 6	1	Euler Hermes Real Estate SPPICAV	10	Société à Prépondérance Immobilière à Capital Variable	2		60	47	60	1	47	Yes	1	big	nr	no
France	529900K9B0N5BT6948 47FR03280	2	Volta	99	Investment Fund	2		100	100	100	1	100	Yes	1	n/a	nr	no
France	529900K9B0N5BT6948 47FR03310	2	SCI Allianz Messine	10	Société civile immobilière	2		100	100	100	1	100	Yes	1	big	nr	no
France	529900K9B0N5BT6948 47FR03350	2	SCI Allianz Chateaudun	10	Société civile immobilière	2		100	100	100	1	100	Yes	1	big	nr	no
France	529900K9B0N5BT6948 47FR03440	2	SpaceCo S.A.	10	Société anonyme	2		100	100	100	1	100	Yes	1	small	nr	no
France	529900K9B0N5BT6948 47FR03590	2	SCI 46 Desmoulins	10	Société civile immobilière	2		100	100	100	1	100	Yes	1	big	nr	no
France	529900K9B0N5BT6948 47FR03670	2	Parc Eolien de Bruyère Grande SAS	99	Société par actions simplifiée	2		100	99	100	1	99	Yes	10	small	nr	no
France	529900K9B0N5BT6948 47FR03680	2	Parc Eolien de Fontfroide SAS	99	Société par actions simplifiée	2		100	99	100	1	99	Yes	10	medium	nr	no
France	529900K9B0N5BT6948 47FR03690	2	FCP LBPAM IDR	99	Investment Fund	2		100	100	100	1	100	Yes	1	n/a	nr	no
France	529900K9B0N5BT6948 47FR03820	2	Parc Eolien des Quatre Buissons SAS	99	Société par actions simplifiée	2		100	99	100	1	99	Yes	10	small	nr	no

Country	Identification code of the undertaking	Type of code of the ID of the undertaking	Legal name of the undertaking	Type of under- taking	Legal form	Category (mutual/ non- mutual)	Supervisory authority	% capital share	% used for the establishment of accounting consolidated accounts	% voting rights	Level of influence	Proportional share used for the Group solvency calculation	Inclusion in the scope of Group supervision [Yes/No]	Method used and under method 1, treatment of the undertaking	Size	Regulation status	Internal model used for Group reporting
C0010	C0020	C0030	C0040	C0050	C0060	C0070	C0080	C0180	C0190	C0200	C0220	C0230	C0240	C0260	Ado	litional informat	on
France	529900K9B0N5BT6948 47FR04060	2	Allianz Actio France	99	Investment Fund	2		78	78	78	1	78	Yes	1	n/a	nr	no
France	5299008018C53J0MKK 39	1	Allianz Asac Actions	99	Investment Fund	2		100	100	100	1	100	Yes	1	n/a	nr	no
France	529900K9B0N5BT6948 47FR05010	2	Allianz Actions Euro	99	Investment Fund	2		80	80	80	1	80	Yes	1	n/a	nr	no
France	529900K9B0N5BT6948 47FR05040	2	Parc Eolien Les Treize SAS	99	Société par actions simplifiée	2		100	99	100	1	99	Yes	10	small	nr	no
France	529900K9B0N5BT6948 47FR05210	2	Allianz Foncier	99	Investment Fund	2		68	68	68	1	68	Yes	1	n/a	nr	no
France	52990065CXIM83JONH 50	1	Allianz Secteur Europe Immobilier	99	Investment Fund	2		88	88	88	1		Yes	1	n/a	nr	no
France	529900K9B0N5BT6948 47FR05560	2	Allianz Obligations Internationales	99	Investment Fund	2		81	81	81	1		Yes	1	n/a	nr	no
France	529900K9B0N5BT6948 47FR05740	2	FCT CIMU 92	99		2		100	100	100	1	100	Yes	1	n/a	nr	no
France	529900K9B0N5BT6948 47FR05790	2	Allianz France Favart I	99	Société d'Investissement à Capital Variable	2		100	100	100	1	100	Yes	1	n/a	nr	no
France	5299008K5WM0CFCP WJ32	1	Allianz Opéra	99	Société anonyme à conseil d'administration	2		100	100	100	1	100	Yes	1	n/a	nr	no
France	529900QS35S1PT8DJI6 7		Allianz Secteur Euro Immobilier	99	Investment Fund	2		96	96	96	1	96	Yes	1	n/a	nr	no
France	529900K9B0N5BT6948 47FR06710	2	Allianz Immo	99	Société anonyme à conseil d'administration	2		41	41	41	1	41	Yes	1	n/a	nr	no
France	529900K9B0N5BT6948 47FR08050		CEPE de Haut Chemin S.à r.l.	99	Société à responsabilité limitée	2		100	99	100	1	99	Yes	10	small	nr	no
	969500EXM7WEM1RB VC71		Société d'Assurances de Consolidation des Retraites de l'Assurance S.A.			2								10			
France	529900K9B0N5BT6948 47FR08940		SCI Via Pierre 1		Société anonyme Société civile immobilière	2		100			2		Yes	1	big	os	no
France	529900K9B0N5BT6948 47FR08950		SCI Allianz Invest Pierre	10	Société civile immobilière	2		100	98	100	1	98	Yes	1	big	nr	no
France	529900K9B0N5BT6948 47FR09430		Allianz Actions Aéguitas	99	Investment Fund	2		79	79		1		Yes	1	n/a	nr	no
France	529900K9B0N5BT6948 47FR09580		Allianz Actions Emergentes	99		2		95		95	1	95	Yes	1	n/a	nr	no
France	969500HV9N595UE8KI 64		Allianz Creactions 1	99	Investment Fund	2		100	100	100	1	100	Yes	1			
FIGILCE	UH					۲		100	100	100			Tes	1	n/a	nr	no

Country	Identification code of the undertaking	Type of code of the ID of the undertaking	Legal name of the undertaking	Type of under- taking	Legal form	Category (mutual/ non- mutual)	Supervisory authority	% capital share	% used for the establishment of accounting consolidated accounts	% voting rights	Level of influence	Proportional share used for the Group solvency calculation	Inclusion in the scope of Group supervision [Yes/No]	Method used and under method 1, treatment of the undertaking	Size	Regulation status	Internal model used for Group reporting
C0010	C0020	C0030	C0040	C0050	C0060	C0070	C0080	C0180	C0190	C0200	C0220	C0230	C0240	C0260	Ad	ditional informati	on
France	529900K9B0N5BT6948 47FR09660	2	Allianz Creactions 2	99	Investment Fund	2		100	100	100	1	100	Yes	1	n/a	nr	no
France	529900K9B0N5BT6948 47FR09790	2	Assurances Médicales SA	10	Société anonyme	2		100	100	100	1	100	Yes	1	medium	nr	no
France	529900K9B0N5BT6948 47FR09880	2	FCT Rocade L2 Marseille	99	Investment Fund	2		100	100	100	1	100	Yes	1	n/a	nr	no
France	529900WZ6WI0RGQO PB91	1	Allianz UK Credit Fund	99	Investment Fund	2		100	100	100	1	100	Yes	1	n/a	nr	no
France	529900K9B0N5BT6948 47FR09900	2	SAS Allianz Platine	10	Société par actions simplifiée	2		100	100	100	1	100	Yes	1	big	nr	no
France	529900K9B0N5BT6948 47FR09910	2	SCI Bercy Village	99	Société civile immobilière	2		49	49	49	2	49	Yes	10	medium	nr	no
France	529900K9B0N5BT6948 47FR09920	2	SNC Alta CRP Gennevilliers	99	Société en nom collectif	2		49	49	49	2	49	Yes	10	medium	nr	no
France	529900K9B0N5BT6948 47FR09930	2	SNC Société d'aménagement de la Gare de l'Est	99	Société en nom collectif	2		49	49	49	2	49	Yes	10	medium	nr	no
France	529900K9B0N5BT6948 47FR09940	2	SNC Alta CRP La Valette	99	Société en nom collectif	2		49	49	49	2	49	Yes	10	medium	nr	no
France	529900K9B0N5BT6948 47FR09950	2	SAS Alta Gramont	99	Société par actions simplifiée	2		49	49	49	2	49	Yes	10	big	nr	no
France	529900K9B0N5BT6948 47FR09960	2	SCI Allianz ARC de Seine	10	Société civile immobilière	2		100	100	100	1	100	Yes	1	big	nr	no
France	529900KA2BYQ560UT C09	1	Allianz Multi Horizon Court Terme	99	Investment Fund	2		75	75	75	1	75	Yes	1	n/a	nr	no
France	52990021STMCW58J6L 17	1	Allianz Multi Horizon Long Terme	99	Investment Fund	2		75	75	75	1	75	Yes	1	n/a	nr	no
France	529900K9B0N5BT6948 47FR10310	2	Allianz Actions France	99	Investment Fund	2		73	73	73	1	73	Yes	1	n/a	nr	no
France	5299007NQRNTW1EY YN89	1	Allianz Technology SAS	99	Société par actions simplifiée	2		100	100	100	1	100	Yes	10	medium	nr	no
France	529900K9B0N5BT6948 47FR10830	2	SCI Stratus	10	Société civile immobilière	2		100	100	100	1	100	Yes	1	small	nr	no
France	529900K9B0N5BT6948 47FR10870	2	SCI Vilaje	99	Société civile immobilière	2		100	100	100	1	100	Yes	10	small	nr	no
France	529900K9B0N5BT6948 47FR11800	2	Allianz Valeurs Durables	99	Investment Fund	2		61	61	61	1	61	Yes	1	n/a	nr	no
France	529900K9B0N5BT6948 47FR11970	2	Real FR Haussmann SAS	10	Société par actions simplifiée	2		100	100	100	1	100	Yes	1	medium	nr	no
	529900EX528BZ2SC2X				Société anonyme à conseil												
France	57	1	Allianz Hospitaliers Euro	99	d'administration	2		100	100	100	1	100	Yes	1	n/a	nr	no

<u>France</u> 39 529900K9B		C0030	C0040		Legal form	non- mutual)	Supervisory authority	% capital share	accounting consolidated accounts	% voting rights	Level of influence	the Group solvency calculation	scope of Group supervision [Yes/No]	under method 1, treatment of the undertaking	Size	Regulation status	model used for Group reporting
<u>France</u> 39 529900K9B	9B0N5BT6948 60	1		C0050	C0060	C0070	C0080	C0180	C0190	C0200	C0220	C0230	C0240	C0260	Ado	litional informati	on
	60		Allianz Multi Rendement Réel	99	Investment Fund	2		89		89	1	89	Yes	1	n/a	nr	no
France 47FR12060		2	Allianz Securicash SRI	99	Société anonyme à conseil d'administration	2		5	5	5	2	5	Yes	10	n/a	nr	no
529900K9B France 47FR12340	9B0N5BT6948 40	2	SCI AVIP de Camp Laurent	99	Société civile immobilière	2		100	100	100	1	100	Yes	10	small	nr	no
9695009H\	HV2986MDEQ						Autorité de contrôle										
France 760		1	Allianz Africa S.A.	3	Société Anonyme	2	prudentiel et de résolution	100	100	100	1	100	Yes	1	medium	SIIr	no
529900K9B France 47FR12440	9B0N5BT6948 40	2	Allianz Sécurité	99	Société anonyme à conseil d'administration	2		95	95	95	1	95	Yes	1	n/a	nr	no
529900K9B France 47FR12570	9B0N5BT6948	2	Real Faubourg Haussmann SAS	10	Société par actions simplifiée	2		100	100	100	1	100	Yes	1	medium	nr	no
529900J8X	3XTJSG6DDVX		Allianz Hospitaliers Valeurs														
France 87		1	Durables	99	Investment Fund	2		100	100	100	1	100	Yes	1	n/a	nr	no
France 969500AKS 69 69	KSQ3CHIY8C4	1	Fragonard Assurance S.A.	2	Société anonyme	2	Autorité de contrôle prudentiel et de résolution	100	95	100	1	95	Yes	1	medium	SIIr	no
529900K9B France 47FR12810	9B0N5BT6948 10	2	Gaipare Action	99	Investment Fund	2		100	100	100	1	100	Yes	1	n/a	nr	no
529900K9B France 47FR12880	9B0N5BT6948 80	2	Allianz Saint Marc CL	99	Investment Fund	2		100	100	100	1	100	Yes	1	n/a	nr	no
529900K9B France 47FR12890	9B0N5BT6948 90	2	Arcalis UN	99	Investment Fund	2		100	100	100	1	100	Yes	1	n/a	nr	no
529900K9B France 47FR13000	9B0N5BT6948 00	2	Allianz Multi Croissance	99	Investment Fund	2		100	100	100	1	100	Yes	1	n/a	nr	no
529900K9B France 47FR13020	9B0N5BT6948 20	2	Allianz Multi Opportunités	99	Investment Fund	2		99	99	99	1	99	Yes	1	n/a	nr	no
529900K9B France 47FR13040	9B0N5BT6948 40	2	Allianz EURECO Equity	99	Investment Fund	2		79	79	79	1	79	Yes	1	n/a	nr	no
529900K9B France 47FR13050	9B0N5BT6948 50	2	Allianz Multi Dynamisme	99	Investment Fund	2		95	95	95	1	95	Yes	1	n/a	nr	no
529900K9B France 47FR13070	9B0N5BT6948 70	2	Allianz Multi Equilibre	99	Investment Fund	2		98	98	98	1	98	Yes	1	n/a	nr	no
529900K9B France 47FR13140	9B0N5BT6948 40	2	Allianz Actions Euro Convictions	99	Investment Fund	2		90	90	90	1	90	Yes	1	n/a	nr	no
529900K9B France 47FR13280	9B0N5BT6948 80	2	Allianz Multi Sérénité	99	Investment Fund	2		100	100	100	1	100	Yes	1	n/a	nr	no
529900K9B France 47FR13350	9B0N5BT6948 50	2	Allianz Air France IFC	99	Investment Fund	2		100	100	100	1	100	Yes	1	n/a	nr	no
529900K9B France 47FR13890	9B0N5BT6948 90	2	Avip Actions 60	99	Investment Fund	2		100	100	100	1	100	Yes	1	n/a	nr	no

Country	Identification code of the undertaking	Type of code of the ID of the undertaking	Legal name of the undertaking	Type of under- taking	Legal form	Category (mutual/ non- mutual)	Supervisory authority	% capital share	% used for the establishment of accounting consolidated accounts	% voting rights	Level of influence	Proportional share used for the Group solvency calculation	Inclusion in the scope of Group supervision [Yes/No]	Method used and under method 1, treatment of the undertaking	Size	Regulation status	Internal model used for Group reporting
C0010	C0020	C0030	C0040	C0050	C0060	C0070	C0080	C0180	C0190	C0200	C0220	C0230	C0240	C0260	Ad	ditional informati	on
France	529900K9B0N5BT6948 47FR13900	2	Avip Actions 100	99	Investment Fund	2		100	100	100	1	100	Yes	1	n/a	nr	no
France	529900K9B0N5BT6948 47FR13910	2	Avip Top Harmonie	99	Investment Fund	2		97		97	1	97	Yes	1	n/a	nr	no
France	529900K9B0N5BT6948 47FR13930	2	Avip Top Defensif	99	Investment Fund	2		99		99	1	99	Yes	1	n/a	nr	no
France	529900K9B0N5BT6948 47FR14030	2	Avip Top Croissance	99	Investment Fund	2		99		99	1	99	Yes	1	n/a	nr	no
France	969500XYGPLJBN3Q4 U05	1	Vigny Depierre Conseils SAS	99	Société par actions simplifiée	2		100	100	100	1	100	Yes	10	small	nr	no
France	969500PGW81P1LO6G J80	1	AWP Health & Life S.A.	4	Société anonyme	2	Autorité de contrôle prudentiel et de résolution	100	100	100	1	100	Yes	1	bia	SIIr	no
France	529900K9B0N5BT6948	1	CEPE des Portes de la Côte	4	Société à	2	prodentiet et de resolution	100	100	100	1	100	Tes	1	big		10
France	47FR14160	2	d'Or S.à r.l.	99	responsabilité limitée	2		100	99	100	1	99	Yes	10	medium	nr	no
France	969500GNHCXXTP2EL 222	1	Allianz Partners S.A.S.	5	Société par actions simplifiée	2	Autorité de contrôle prudentiel et de résolution	100	100	100	1	100	Yes	1	big	nr	no
France	529900K9B0N5BT6948 47FR14330	2	Allianz Euro Tactique	99	Investment Fund	2		35	35	35	1	35	Yes	1	n/a	nr	no
France	529900K9B0N5BT6948 47FR15330	2	Allianz Multi Horizon 2021- 2023	99	Investment Fund	2		52	52	52	1	52	Yes	1	n/a	nr	no
France	529900K9B0N5BT6948 47FR15340	2	Allianz Multi Horizon 2024- 2026	99	Investment Fund	2		59	59	59	1	59	Yes	1	n/a	nr	no
France	529900K9B0N5BT6948 47FR15350	2	Allianz Multi Horizon 2027- 2029	99	Investment Fund	2		65	65	65	1	65	Yes	1	n/a	nr	no
France	529900K9B0N5BT6948 47FR15360	2	Allianz Multi Horizon 2030- 2032	99	Investment Fund	2		100	100	100	1	100	Yes	1	n/a	nr	no
France	529900K9B0N5BT6948 47FR15370	2	Allianz Multi Horizon 2033- 2035	99	Investment Fund	2		100	100	100	1	100	Yes	1	n/a	nr	no
France	529900K9B0N5BT6948 47FR15380	2	Allianz Multi Horizon 2036- 2038	99	Investment Fund	2		100	100	100	1	100	Yes	1	n/a	nr	no
France	529900JT04FMBD49EQ 67	1	Allianz Multi Horizon 2039- 2041	99	Investment Fund	2		100	100	100	1	100	Yes	1	n/a	nr	no
France	969500KBFYE2H4JB4Y 85	1	AWP France SAS	10	Société par actions simplifiée	2		95	95	95	1	95	Yes	1	medium	nr	no
France	529900K9B0N5BT6948 47FR15650	2	Allianz Multi Rendement Premium (R)	99	Investment Fund	2		90	90	90	1	90	Yes	1	n/a	nr	no
France	969500CUK3OMCMPM WR55	1	Allianz Holding France SAS	5	Société par actions simplifiée	2		100	100	100	1	100	Yes	1	big	nr	yes
France	529900AERFZQGFSGS 440	1	Euler Hermes World Agency SASU	99	Société par actions simplifiée	2		100		100	1	79	Yes	10	medium	nr	no
France	529900K9B0N5BT6948 47FR16070	2	SC Tour Michelet	10	Société Civile	2		100	100	100	1	100	Yes	1	medium	nr	no

Country	Identification code of the undertaking	Type of code of the ID of the undertaking	Legal name of the undertaking	Type of under- taking	Legal form	Category (mutual/ non- mutual)	Supervisory authority	% capital share	% used for the establishment of accounting consolidated accounts	% voting rights	Level of influence	Proportional share used for the Group solvency calculation	Inclusion in the scope of Group supervision [Yes/No]	Method used and under method 1, treatment of the undertaking	Size	Regulation status	Internal model used for Group reporting
C0010	C0020	C0030	C0040	C0050	C0060	C0070	C0080	C0180	C0190	C0200	C0220	C0230	C0240	C0260	Add	litional informati	on
France	529900K9B0N5BT6948 47FR16210	2	MAF SALP SAS	10	Société par actions simplifiée	2		100	95	100	1	95	Yes	1	small	nr	no
France	529900K9B0N5BT6948 47FR16220	2	Allianz Sécurité PEA	99	Investment Fund	2		19	19	19	2	19	Yes	10	n/a	nr	no
France	529900K9B0N5BT6948 47FR16280	2	AGF FCR	99	Investment Fund	2		100	100	100	1	100	Yes	1	n/a	nr	no
France	529900K9B0N5BT6948 47FR16350	2	APEH Europe VI	99	Investment Fund	2		100	100	100	1	100	Yes	1	n/a	nr	no
France	529900K9B0N5BT6948 47FR16550	2	Allianz IARD Vintage	99	Other	2		100	100	100	1	100	Yes	1	n/a	nr	no
France	529900K9B0N5BT6948 47FR16740	2	Viveole SAS	99	Société par actions simplifiée	2		100	100	100	1	100	Yes	10	small	nr	no
France	529900K9B0N5BT6948 47FR16750	2	Société de Production D'électricité D'harcourt Moulaine SAS	99	Société par actions simplifiée	2		100	100	100	1	100	Yes	10	small	nr	no
France	529900K9B0N5BT6948 47FR16840	2	Windpark Les Cent Jalois SAS	99	Société par actions simplifiée	2		100	100	100	1	100	Yes	10	small	nr	no
France	529900K9B0N5BT6948 47FR16970	2	SA Carène Assurance	99	Société anonyme	2		100	100	100	1	100	Yes	10	medium	nr	no
France	529900K9B0N5BT6948 47FR16990	2	CEPE de Mont Gimont S.à r.l.	99	Société à responsabilité limitée	2		100	100	100	1	100	Yes	10	small	nr	no
France	529900K9B0N5BT6948 47FR17100	2	GIE Euler Hermes SFAC Services	99	Groupement d'Intérêts Economiques	2		100	79	100	1	79	Yes	10	small	nr	no
France	529900K9B0N5BT6948 47FR17110	2	Parc Eolien des Barbes d´Or SAS	99	Société par actions simplifiée	2		100	100	100	1	100	Yes	10	small	nr	no
France	529900K9B0N5BT6948 47FR17120	2	Parc Eolien des Joyeuses SAS	99	Société par actions simplifiée	2		100	100	100	1	100	Yes	10	small	nr	no
France	529900K9B0N5BT6948 47FR17150	2	SAS Allianz Logistique	10	Société par actions simplifiée	2		100	100	100	1	100	Yes	1	big	nr	no
France	529900K9B0N5BT6948 47FR17160	2	OPCI Allianz France Angel	10	Société à Prépondérance Immobilière à Capital Variable	2		100	100	100	1	100	Yes	1	big	nr	no
France	529900K9B0N5BT6948 47FR17190	2	Ferme Eolienne des Jaladeaux S.à r.l.	99	Société à responsabilité limitée	2		100	100	100	1	100	Yes	10	small	nr	no
France	529900K9B0N5BT6948 47FR17200	2	Ferme Eolienne de Villemur- sur-Tarn S.à r.l.	99	Société à responsabilité limitée	2		100	100	100	1	100	Yes	10	small	nr	no
France	529900K9B0N5BT6948 47FR17210	2	Parc Eolien de Bonneuil S.à r.l.	99	Société à responsabilité limitée	2		100	100	100	1	100	Yes	10	small	nr	no
France	529900K9B0N5BT6948 47FR17220	2	Energie Eolienne Lusanger S.à r.l.	99	Société à responsabilité limitée	2		100	100	100	1	100	Yes	10	small	nr	no

Country	Identification code of the undertaking	Type of code of the ID of the undertaking	Legal name of the undertaking	Type of under- taking	Legal form	Category (mutual/ non- mutual)	Supervisory authority	% capital share	% used for the establishment of accounting consolidated accounts	% voting rights	Level of influence	Proportional share used for the Group solvency calculation	Inclusion in the scope of Group supervision [Yes/No]	Method used and under method 1, treatment of the undertaking	Size	Regulation status	Internal model used for Group reporting
C0010	C0020	C0030	C0040	C0050	C0060	C0070	C0080	C0180	C0190	C0200	C0220	C0230	C0240	C0260	Ad	ditional informatio	on
France	96950033AVS80NZOSJ 78	1	AWP P&C S.A.	2	Société Anonyme	2	Autorité de contrôle prudentiel et de résolution	100	100	100	1	100	Yes	1	big	Sllr	no
France	529900K9B0N5BT6948 47FR17330	2	SAS Allianz Etoile	10	Société par actions simplifiée	2		100	100	100	1	100	Yes	1	big	nr	no
France	529900K9B0N5BT6948 47FR17340	2	CEPE de la Forterre S.à r.l.	99	Société à responsabilité limitée	2		100	99	100	1	99	Yes	10	medium	nr	no
France	529900K9B0N5BT6948 47FR17350	2	SAS Angel Shopping Centre	10	Société par actions simplifiée	2		90	90	90	1	90	Yes	1	big	nr	no
France	9695007MR8HP0OZDH U17	1	CEPE du Bois de la Serre S.à r.l.	99	Société à responsabilité limitée	2		100	99	100	1	99	Yes	10	medium	nr	no
France	969500I7XUD776A1HP 65	1	Allianz IARD S.A.	4	Société Anonyme	2	Autorité de contrôle prudentiel et de résolution	100	100	100	1	100	Yes	1	big	Sllr	yes
France	969500UZ1XS8C7RT5P 21	1	CEPE de Bajouve S.à r.l.	99	Société à responsabilité limitée	2		100	99	100	1	99	Yes	10	small	nr	no
France	529900K9B0N5BT6948 47FR17430	2	CEPE de Sambres S.à r.l.	99	Société à responsabilité limitée	2		100	99	100	1	99	Yes	10	medium	nr	no
France	529900K9B0N5BT6948 47FR17440	2	Parc Eolien de Chaourse SAS	99	Société par actions simplifiée	2		100	99	100	1	99	Yes	10	medium	nr	no
France	969500GEZH62QIBZTS 11	1	Rivage Richelieu 1 FCP	99	Investment Fund	2		100	100	100	1	100	Yes	1	n/a	nr	no
France	529900K9B0N5BT6948 47FR17490	2	Parc Eolien de Ly-Fontaine SAS	99	Société par actions simplifiée	2		100	99	100	1	99	Yes	10	small	nr	no
France	529900K9B0N5BT6948 47FR17500	2	Parc Eolien de Remigny SAS	99	Société par actions simplifiée	2		100	99	100	1	99	Yes	10	small	nr	no
France	529900K9B0N5BT6948 47FR17520	2	Allianz Mid Cap Loans FCT	99	Investment Fund	2		100	100	100	1	100	Yes	1	n/a	nr	no
France	529900K9B0N5BT6948 47FR17540	2	InnovAllianz	99	Investment Fund	2		100	100	100	1	100	Yes	1	n/a	nr	no
France	529900K9B0N5BT6948 47FR17560	2	Allianz Crowdfunding Fund I FPCI	99	Investment Fund	2		100	100	100	1	100	Yes	1	n/a	nr	no
France	529900K9B0N5BT6948 47FR17580	2	CEPE du Blaiseron S.à r.l.	99	Société à responsabilité limitée	2		100	100	100	1	100	Yes	10	small	nr	no
France	529900RJPRFZ30FMX1 46	1	AIM Equity Europe PG Vie	99	Investment Fund	2		100	100	100	1	100	Yes	1	n/a	nr	no
France	529900K9B0N5BT6948 47FR17600	2	Allianz France Investissement IV	99	Investment Fund	2		73	73	73	2	73	Yes	10	n/a	nr	no
France	529900K9B0N5BT6948 47FR17610	2	Parc Eolien de Pliboux SAS	99	Société par actions simplifiée	2		100	100	100	1	100	Yes	10	small	nr	no
France	529900K9B0N5BT6948 47FR17620	2	CEPE de la Baume S.à r.l.	99	Société à responsabilité limitée	2		100	100	100	1	100	Yes	10	small	nr	no
France	529900K9B0N5BT6948 47FR17630	2	CEPE de Vieille Carrière S.à r.l.	99	Société à responsabilité limitée	2		100	100	100	1	100	Yes	10	small	nr	no

Country	Identification code of the undertaking	Type of code of the ID of the undertaking	Legal name of the undertaking	Type of under- taking	Legal form	Category (mutual/ non- mutual)	Supervisory authority	% capital share	% used for the establishment of accounting consolidated accounts	% voting rights	Level of influence	Proportional share used for the Group solvency calculation	Inclusion in the scope of Group supervision [Yes/No]	Method used and under method 1, treatment of the undertaking	Size	Regulation status	Internal model used for Group reporting
C0010	C0020	C0030	C0040	C0050	C0060	C0070	C0080	C0180	C0190	C0200	C0220	C0230	C0240	C0260	Ado	ditional informat	ion
France	969500FK5EKEPBGQ7 A12	1	Arcalis Retraite S.A.	10	Société Anonyme	2		100	100	100	1	100	Yes	1	small	nr	no
France	529900K9B0N5BT6948 47FR17650	2	Parc Eolien de Chateau Garnier SAS	99	Société par actions simplifiée	2		100	100	100	1	100	Yes	10	small	nr	no
France	529900K9B0N5BT6948 47FR17660	2	Allianz Vie Sub Sovereign Debt FCP	99	Investment Fund	2		100	100	100	1	100	Yes	1	n/a	nr	no
France	529900K9B0N5BT6948 47FR17680	2	Allianz Crowdlending FSPI	99	Investment Fund	2		100	100	100	1	100	Yes	1	n/a	nr	no
France	529900K9B0N5BT6948 47FR11110	2	SCI AVIP SCPI Selection	10	Société civile immobilière	2		100	100	100	1	100	Yes	1	medium	nr	no
France	529900K9B0N5BT6948 47FR18000	2	Euler Hermes Digital Ventures OPCVM	99	Investment Fund	2		100	79	100	1	79	Yes	1	n/a	nr	no
France	529900K9B0N5BT6948 47FR18010	2	Parc Eolien de Dyé SAS	99	Société par actions simplifiée	2		100	100	100	1	100	Yes	10	small	nr	no
France	529900K9B0N5BT6948 47FR18020	2	Euler Hermes 39 Ouest	99	Investment Fund	2		100	79	100	1	79	Yes	1	n/a	nr	no
France	529900K9B0N5BT6948 47FR18030	2	SCI Allianz Value Pierre	10	Société civile immobilière	2		49	49	49	1	49	Yes	1	medium	nr	no
C	529900K9B0N5BT6948	1		2	Cariatas Europa	2	Bundesanstalt für Finanzdienstleistungsaufsi						Ver	1	Li.	CII-	
Germany	47 529900FVXH6ODPLC8	1	Allianz SE Allianz Real Estate Germany	3	Societas Europaea Gesellschaft mit	2	cht						Yes	1	big	SIIr	yes
Germany	747	1		99	beschränkter Haftung	2		100	100	100	1	100	Yes	10	small	nr	no
Germany	5299001S9EMYFVIZ26 13	1	Atropos Vermögensverwaltungsgesel Ischaft mbH	10	Gesellschaft mit beschränkter Haftung	2		100	100	100	1	100	Yes	1	big	nr	no
Germany	529900ASFI2IZU3QYD2 6	1	Allianz Asset Management GmbH	8	Gesellschaft mit beschränkter Haftung	2		100	100	100	1	100	Yes	4	big	OS	no
	529900K9B0N5BT6948		Allianz Capital Partners		Gesellschaft mit									`			
Germany	47DE00220	2	Verwaltungs GmbH	10	beschränkter Haftung	2		100	100	100	1	100	Yes	1	medium	nr	no
Germany	529900Z5H1N62JMB3 K96	1	Allianz Lebensversicherungs- Aktiengesellschaft	1	Aktiengesellschaft	2	Bundesanstalt für Finanzdienstleistungsaufsi cht	100	100	100	1	100	Yes	1	big	Sllr	yes
Germany	5299002P6NBPK3SMF 889	1	Allianz of Asia-Pacific and Africa GmbH	10	Gesellschaft mit beschränkter Haftung	2		100	100	100	1	100	Yes	1	big	nr	yes
Germany	529900K9B0N5BT6948 47DE00470	2	AZ-SGD Private Equity Fonds GmbH	10	Gesellschaft mit beschränkter Haftung	2		100	100	100	1	100	Yes	1	big	nr	no
Germany	529900K9B0N5BT6948 47DE00480	2	AZT Automotive GmbH	99	Gesellschaft mit beschränkter Haftung	2		100	100	100	1	100	Yes	10	small	nr	no
	F240A7PWJB2BLKELB4		Allianz Global Corporate &				Bundesanstalt für Finanzdienstleistungsaufsi										
Germany	42	1	Specialty SE	2	Societas Europaea	2	cht	100	100	100	1	100	Yes	1	big	SIIr	yes

Country	Identification code of the undertaking	Type of code of the ID of the undertaking	Legal name of the undertaking	Type of under- taking	Legal form	Category (mutual/ non- mutual)	Supervisory authority	% capital share	% used for the establishment of accounting consolidated accounts	% voting rights	Level of influence	Proportional share used for the Group solvency calculation	Inclusion in the scope of Group supervision [Yes/No]	Method used and under method 1, treatment of the undertaking	Size	Regulation status	Internal model used for Group reporting
C0010	C0020	C0030	C0040	C0050	C0060	C0070	C0080	C0180	C0190	C0200	C0220	C0230	C0240	C0260	Ade	ditional informati	on
Germany	529900YI4HYCORU97L 35	1	Deutsche Lebensversicherungs- Aktiengesellschaft	1	Aktiengesellschaft	2	Bundesanstalt für Finanzdienstleistungsaufsi cht	100	100	100	1	100	Yes	1	medium	Sllr	no
Germany	529900APQGQWPAT1 YI78	1	Allianz Private Krankenversicherungs- Aktiengesellschaft	2	Aktiengesellschaft	2	Bundesanstalt für Finanzdienstleistungsaufsi cht	100	100	100	1	100	Yes	1	big	Sllr	yes
Germany	5299008FXA9QQZ79G M59	1	AllSecur Deutschland AG	2	Aktiengesellschaft	2	Bundesanstalt für Finanzdienstleistungsaufsi cht	100	100	100	1	100	Yes	1	medium	SIIr	no
Germany	529900K9B0N5BT6948 47DE01060	2	AZ Beteiligungs- Management GmbH	99	Gesellschaft mit beschränkter Haftung	2		100	100	100	1	100	Yes	10	small	nr	no
Germany	529900QIECQ5ML8O8 P18	1	Allianz Pensionsfonds Aktiengesellschaft	9	Aktiengesellschaft	2	Bundesanstalt für Finanzdienstleistungsaufsi cht	100	100	100	1	100	Yes	4	medium	05	no
Germany	529900K9B0N5BT6948 47DE01100	2	Allianz Rechtsschutz-Service GmbH	99	Gesellschaft mit beschränkter Haftung	2		100	100	100	1	100	Yes	10	small	nr	no
Germany	529900K9B0N5BT6948 47DE01200	2	META Finanz- Informationssysteme GmbH	99	Gesellschaft mit beschränkter Haftung	2		100	100	100	1	100	Yes	10	small	nr	no
Germany	529900K9B0N5BT6948 47DE01340	2	Allianz Objektbeteiligungs- GmbH	99	Gesellschaft mit beschränkter Haftung	2		100	100	100	1	100	Yes	10	small	nr	no
Germany	529900K9B0N5BT6948 47DE01430	2	Grundstücksgesellschaft der Vereinten Versicherungen mbH	99	Gesellschaft mit beschränkter Haftung	2		100	100	100	1	100	Yes	10	small	nr	no
Germany	391200YYKVSXR85NT U31	1	ADEUS Aktienregister- Service-GmbH	99	Gesellschaft mit beschränkter Haftung	2		80	80	80	1	80	Yes	10	medium	nr	no
Germany	529900K9B0N5BT6948 47DE01560	2	Allianz Handwerker Services GmbH	99	Gesellschaft mit beschränkter Haftung	2		100	100	100	1	100	Yes	10	medium	nr	no
Germany	529900K9B0N5BT6948 47DE01770	2	Mühl Product & Service und Thüringer Baustoffhandel Beteiligungs- und Verwaltungs GmbH	99	Gesellschaft mit beschränkter Haftung	2		25	25	25	2	25	Yes	10	small	nr	no
Germany	5299006N81IPKYWAD C44	1	Münchener und Magdeburger Agrarversicherung Aktiengesellschaft	2	Aktiengesellschaft	2	Bundesanstalt für Finanzdienstleistungsaufsi cht	100	100	100	1	100	Yes	1	medium	SIIr	no
Germany	529900K9B0N5BT6948 47DE01810	2	Allianz Finanzbeteiligungs GmbH	10	Gesellschaft mit beschränkter Haftung	2		100	100	100	1	100	Yes	1	big	nr	no
Germany	5493004YX8WHFNG6X F28	1	Allianz VGL Fonds	99	Investment Fund	2		100	100	100	1	100	Yes	1	n/a	nr	no
Germany	549300PA2SO76ETZKB 21	1	Allianz VGI 1 Fonds	99	Investment Fund	2		100	100	100	1	100	Yes	1	n/a	nr	no
Germany	549300WFF1MLGKRQ X490	1	Allianz VAE Fonds	99	Investment Fund	2		100	100	100	1	100	Yes	1	n/a	nr	no

Country	Identification code of the undertaking	Type of code of the ID of the undertaking	Legal name of the undertaking	Type of under- taking	Legal form	Category (mutual/ non- mutual)	Supervisory authority	% capital share	% used for the establishment of accounting consolidated accounts	% voting rights	Level of influence	Proportional share used for the Group solvency calculation	Inclusion in the scope of Group supervision [Yes/No]	Method used and under method 1, treatment of the undertaking	Size	Regulation status	Internal model used for Group reporting
C0010	C0020	C0030	C0040	C0050	C0060	C0070	C0080	C0180	C0190	C0200	C0220	C0230	C0240	C0260	Add	itional informat	ion
Germany	5493003EFZ2ITCZ8GL7 0	1	Allianz UGD 1 Fonds	99	Investment Fund	2		100	100	100	1	100	Yes	1	n/a	nr	no
Germany	529900RLO7ES96HDJN 72	1	Allianz SOA Fonds	99	Investment Fund	2		100	100	100	1	100	Yes	1	n/a	nr	no
Germany	549300LSBI7O1KV6ZN 56	1	Allianz SDR Fonds	99	Investment Fund	2		100	100	100	1	100	Yes	1	n/a	nr	no
Germany	549300H0LRH7OSKNP 750	1	Allianz RFG Fonds	99	Investment Fund	2		100	100	100	1	100	Yes	1	n/a	nr	no
Germany	549300MPWOPFLWR5 U308	1	Allianz PV 1 Fonds	99	Investment Fund	2		100	100	100	1	100	Yes	1	n/a	nr	no
Germany	5493006YL0GTVPF7IO 56	1	Allianz LFE Fonds	99	Investment Fund	2		100	100	100	1	100	Yes	1	n/a	nr	no
Germany	529900VUQOOP1XW WX889	1	Allianz LAD Fonds	99	Investment Fund	2		100	100	100	1	100	Yes	1	n/a	nr	no
Germany	549300I5FGD97GY1C2 48	1	Allianz FAD Fonds	99	Investment Fund	2		100	100	100	1	100	Yes	1	n/a	nr	no
Germany	549300UWFFEV1880P H10	1	Allianz ALIK Fonds	99	Investment Fund	2		100	100	100	1	100	Yes	1	n/a	nr	no
Germany	5493009GSRC2GZ0FX N14	1	Allianz ALD Fonds	99	Investment Fund	2		100	100	100	1	100	Yes	1	n/a	nr	no
Germany	529900K9B0N5BT6948 47DE02400	2	AV Packaging GmbH	99	Gesellschaft mit beschränkter Haftung	2		51	51	40	2	51	Yes	10	medium	nr	no
Germany	549300ULN27VFTVHZ B09	1	Allianz GLR Fonds	99	Investment Fund	2		100	100	100	1	100	Yes	1	n/a	nr	no
Germany	549300GJ5E3P7OV886 37	1	Allianz VSR Fonds	99	Investment Fund	2		100	100	100	1	100	Yes	1	n/a	nr	no
Germany	529900K9B0N5BT6948 47DE02840	2	AZ-Argos 58 Vermögensverwaltungsgesel lschaft mbH & Co. KG	10	GmbH & Co. KG	2		100	100	100	1	100	Yes	1	small	nr	no
Germany	529900K9B0N5BT6948 47DE03550	2	Spherion Beteiligungs GmbH & Co. KG	10	GmbH & Co. KG	2		95	95	95	1	95	Yes	1	small	nr	no
Germany	529900K9B0N5BT6948 47DE03570	2	Signa 12 Verwaltungs GmbH	10	Gesellschaft mit beschränkter Haftung	2		95	90	95	1	90	Yes	1	small	nr	no
Germany	529900JRF1O5FFH90K 61	1	Allianz Pension Consult GmbH	99	Gesellschaft mit beschränkter Haftung	2		100	100	100	1	100	Yes	10	small	nr	no
Germany	529900PQUHKZJAAW X304	1	IDS GmbH - Analysis and Reporting Services	99	Gesellschaft mit beschränkter Haftung	2		100	100	100	1	100	Yes	10	small	nr	no
Germany	529900K9B0N5BT6948 47DE03620	2	Allianz Global Health GmbH	99	Gesellschaft mit beschränkter Haftung	2		100	100	100	1	100	Yes	10	small	nr	no
Germany	529900K9B0N5BT6948 47DE03660	2	Allianz Taunusanlage GbR	10	BGB-Gesellschaft	2		100	100	100	1	100	Yes	1	big	nr	no

Country C0010	Identification code of the undertaking C0020	Type of code of the ID of the undertaking C0030	Legal name of the undertaking C0040	Type of under- taking C0050	Legal form C0060	Category (mutual/ non- mutual) C0070	Supervisory authority C0080	% capital share C0180	% used for the establishment of accounting consolidated accounts C0190	% voting rights C0200	Level of influence C0220	Proportional share used for the Group solvency calculation C0230	Inclusion in the scope of Group supervision [Yes/No] C0240	Method used and under method 1, treatment of the undertaking C0260	Size	Regulation status Iditional informati	Internal model used for Group reporting
Germany	529900099GMU3P8U0 S07	1	AWP Service Deutschland GmbH	10	Gesellschaft mit beschränkter Haftung	2		100	100	100	1	100	Yes	1	medium	nr	no
Germany	5299008I0TO44SUINZ7 1		Oldenburgische Landesbank Aktiengesellschaft		Aktiengesellschaft	2	Bundesanstalt für Finanzdienstleistungsaufsi cht	90	90	90	1	90	Yes	4	big	OS	no
Germany	529900K9B0N5BT6948 47DE04840	2	Donator Beteiligungsverwaltung GmbH	99	Gesellschaft mit beschränkter Haftung	2		100	100	100	1	100	Yes	10	small	nr	no
Germany	529900K9B0N5BT6948 47DE04920	2	Donator Beratungs GmbH	99	Gesellschaft mit beschränkter Haftung	2		100	100	100	1	100	Yes	10	small	nr	no
Germany	529900CJVJLSNH2GS6 54	1	OLB-Immobiliendienst-GmbH	99	Gesellschaft mit beschränkter Haftung	2		100	90	100	1	90	Yes	10	small	nr	no
Germany	529900J50VVUWLPDW K15	1	OLB-Service GmbH	99	Gesellschaft mit beschränkter Haftung	2		100	90	100	1	90	Yes	10	small	nr	no
Germany	OJ2TIQSVQND4IZYYK 658	1	Allianz Global Investors GmbH	14	Gesellschaft mit beschränkter Haftung	2	Bundesanstalt für Finanzdienstleistungsaufsi cht	100	100	100	1	100	Yes	4	big	os	no
Germany	5299003VOM3SJY1HU W21	1	dbi-Fonds WE	99	Investment Fund	2		100	90	100	1	90	Yes	4	n/a	nr	no
Germany	529900K9B0N5BT6948 47DE05970		Allianz Esa EuroShip GmbH	99	Gesellschaft mit beschränkter Haftung	2		51	51	51	1	51	Yes	10	small	nr	no
Germany	529900OYPW3Y41WH RE85		dbi-Fonds Ammerland		Investment Fund	2		100	90	100	1	90	Yes	4		nr	no
Germany	529900K9B0N5BT6948 47DE06340		Spherion Objekt GmbH & Co.		GmbH & Co. KG	2		100	99	100	1	99	Yes		n/a	nr	
Germany	529900K9B0N5BT6948	2	Windpark Kesfeld- Heckhuscheid GmbH & Co.			2			77		1			1	medium		NO
Germany	47DE06390	2	KG	99		2		100	100	100	1	100	Yes	10	medium	nr	no
Germany	391200QXGLWHK9VK 6V27	1	Euler Hermes Rating Deutschland GmbH	99	Gesellschaft mit beschränkter Haftung	2		95	75	95	1	75	Yes	10	small	nr	no
Germany	529900J2RGEB3V10PJ3 6	1	Allianz Pensionskasse Aktiengesellschaft	9	Aktiengesellschaft	2	Bundesanstalt für Finanzdienstleistungsaufsi cht	100	100	100	1	100	Yes	4	big	05	no
Germany	529900K9B0N5BT6948 47DE06510	2	Allianz ProzessFinanz GmbH	99	Gesellschaft mit beschränkter Haftung	2		100	100	100	1	100	Yes	10	small	nr	no
Germany	529900K9B0N5BT6948 47DE06530	2	Alida Grundstücksgesellschaft mbH & Co. KG	10	GmbH & Co. KG	2		95	95	95	1	95	Yes	1	big	nr	no
Germany	529900K9B0N5BT6948 47DE06760	2	AERS Consortio Aktiengesellschaft	99	Aktiengesellschaft	2		55	55	55	1	55	Yes	10	small	nr	no
Germany	529900H2Y17B1LIB6Z9 0	1	Allianz PV WS Fonds	99	Investment Fund	2		100	100	100	1	100	Yes	1	n/a	nr	no
	529900H2Y17B1LIB6Z9					2											

Country	Identification code of the undertaking	Type of code of the ID of the undertaking	Legal name of the undertaking	Type of under- taking	Legal form	Category (mutual/ non- mutual)	Supervisory authority	% capital share	% used for the establishment of accounting consolidated accounts	% voting rights	Level of influence	Proportional share used for the Group solvency calculation	Inclusion in the scope of Group supervision [Yes/No]	Method used and under method 1, treatment of the undertaking	Size	Regulation status	Internal model used for Group reporting
C0010	C0020	C0030	C0040	C0050	C0060	C0070	C0080	C0180	C0190	C0200	C0220	C0230	C0240	C0260	Add	ditional informat	on
Germany	5493000L9DKNVEKE8 M45	1	Allianz VKRD Fonds	99	Investment Fund	2		100	100	100	1	100	Yes	1	n/a	nr	no
Germany	529900XVKEQSZ25VY B06	1	AZ-Arges Vermögensverwaltungsgesel Ischaft mbH	10	Gesellschaft mit beschränkter Haftung	2		100	100	100	1	100	Yes	1	big	nr	no
Germany	529900K9B0N5BT6948 47DE08060	2	AZS-Arges Vermögensverwaltungsgesel Ischaft mbH	99	Gesellschaft mit beschränkter Haftung	2		100	100	100	1	100	Yes	10	small	nr	no
Germany	5493006W0OXZHNT7L 148	1	Allianz AADB Fonds	99	Investment Fund	2		100	100	100	1	100	Yes	1	n/a	nr	no
Germany	529900GN0DZSUYP6V F35	1	Allianz Climate Solutions GmbH	99	Gesellschaft mit beschränkter Haftung	2		100	100	100	1	100	Yes	10	small	nr	no
Germany	52990065OWDE2NK40 H39	1	Allianz Global Benefits GmbH	99	Gesellschaft mit beschränkter Haftung	2		100	100	100	1	100	Yes	10	small	nr	no
Germany	5493001C9OMEUPRO XY67	1	Allianz Argos 14 GmbH	5	Gesellschaft mit beschränkter Haftung	2		100	100	100	1	100	Yes	1	big	nr	yes
Germany	529900K9B0N5BT6948 47DE08340	2	Allianz Private Equity Partners Verwaltungs GmbH	99	Gesellschaft mit beschränkter Haftung	2		100	100	100	1	100	Yes	10	small	nr	no
Germany	529900K9B0N5BT6948 47DE08380	2	AZL PE Nr. 1 GmbH	10	Gesellschaft mit beschränkter Haftung	2		100	100	100	1	100	Yes	1	small	nr	no
Germany	549300Z41D3PXCTBW Z68	1	Allianz VKA Fonds	99	Investment Fund	2		100	100	100	1	100	Yes	1	n/a	nr	no
Germany	549300VZ6U79WMSPI N73	1	Allianz PV-RD Fonds	99	Investment Fund	2		100	100	100	1	100	Yes	1	n/a	nr	no
Germany	5299002YEMGSRIDVK 953	1	Allianz EEE Fonds	99	Investment Fund	2		100	100	100	1	100	Yes	1	n/a	nr	no
Germany	529900K9B0N5BT6948 47DE08820	2	RehaCare GmbH	10	Gesellschaft mit beschränkter Haftung	2		100	100	100	1	100	Yes	1	small	nr	no
Germany	529900K9B0N5BT6948 47DE08900	2	Windpark Kirf GmbH & Co. KG	99	GmbH & Co. KG	2		100	100	100	1	100	Yes	10	medium	nr	no
Germany	549300TTUEES7GLTB8 66	1	risklab GmbH	8	Gesellschaft mit beschränkter Haftung	2	Bundesanstalt für Finanzdienstleistungsaufsi cht	100	100	100	1	100	Yes	4	small	OS	no
Germany	549300U922IZ77XQG W17	1	Allianz GLU Fonds	99	Investment Fund	2		100	100	100	1	100	Yes	1	n/a	nr	no
Germany	529900JVF3HKD8PLL4 47	1	Reisegarant GmbH	99	Gesellschaft mit beschränkter Haftung	2		24	24	24	2	24	Yes	10	small	nr	no
Germany	5493008YX91FLJIHCM 09		Allianz APAV Fonds	99	Investment Fund	2		100	100	100	1	100	Yes	4	n/a	nr	no
Germany	5493003BNXUKCP2WT L71		Allianz GRGB Fonds	99	Investment Fund	2		100	100	100	1	100	Yes	1	n/a	nr	no

Country	Identification code of the undertaking	Type of code of the ID of the undertaking	Legal name of the undertaking	Type of under- taking	Legal form	Category (mutual/ non- mutual)	Supervisory authority	% capital share	% used for the establishment of accounting consolidated accounts	% voting rights	Level of influence	Proportional share used for the Group solvency calculation	Inclusion in the scope of Group supervision [Yes/No]	Method used and under method 1, treatment of the undertaking	Size	Regulation status	Internal model used for Group reporting
C0010	C0020	C0030	C0040	C0050	C0060	C0070	C0080	C0180	C0190	C0200	C0220	C0230	C0240	C0260	Ad	ditional informat	on
Germany	529900K9B0N5BT6948 47DE09730	2	BrahmsQ Objekt GmbH & Co. KG	10	GmbH & Co. KG	2		95	95	95	1	95	Yes	1	medium	nr	no
Germany	529900K9B0N5BT6948 47DE10070	2	AZL AI Nr. 1 GmbH	10	Gesellschaft mit beschränkter Haftung	2		100	100	100	1	100	Yes	1	medium	nr	no
Germany	549300NNAH8FBL6Z7 S53	1	Allianz Treuhand GmbH	8	Gesellschaft mit beschränkter Haftung	2	Bundesanstalt für Finanzdienstleistungsaufsi cht	100	100	100	1	100	Yes	4	small	OS	no
Germany	529900K9B0N5BT6948 47DE10220	2	Auros GmbH	99	Gesellschaft mit beschränkter Haftung	2		100	100	100	1	100	Yes	10	small	nr	no
Germany	529900K9B0N5BT6948 47DE10240	2	Allianz Leben Private Equity Fonds 2008 GmbH	10	Gesellschaft mit beschränkter Haftung	2		100	100	100	1	100	Yes	1	medium	nr	no
Germany	529900K9B0N5BT6948 47DE10250	2	Roland Holding GmbH	99	Gesellschaft mit beschränkter Haftung	2		76	76	76	1	76	Yes	10	small	nr	no
Germany	5299009IY3NJ46YAAC6	1	Allianz Real Estate GmbH	99	Gesellschaft mit beschränkter Haftung	2		100	100	100	1	100	Yes	10	medium	nr	no
Germany	529900K9B0N5BT6948 47DE10270	2	Allianz Esa cargo & logistics GmbH	99	Gesellschaft mit beschränkter Haftung	2		100	100	100	1	100	Yes	10	small	nr	no
Germany	529900K9B0N5BT6948 47DE10280	2	Allianz Risk Consulting GmbH	99	Gesellschaft mit beschränkter Haftung	2		100	100	100	1	100	Yes	10	small	nr	no
Germany	529900K9B0N5BT6948 47DE10310	2	AZ-Argos 41 Vermögensverwaltungsgesel lschaft mbH	99	Gesellschaft mit beschränkter Haftung	2		100	100	100	1	100	Yes	10	small	nr	no
Germany	529900K9B0N5BT6948 47DE10410	2	ACP Vermögensverwaltung GmbH & Co. KG Nr. 4	10	GmbH & Co. KG	2		100	100	100	1	100	Yes	1	small	nr	no
Germany	529900HLUAHG5YJSGB 42	1	Allianz Investment Management SE	10	Societas Europaea	2		100	100	100	1	100	Yes	1	medium	nr	no
Germany	529900K9B0N5BT6948 47DE10540	2	ACP GmbH & Co. Beteiligungen KG II	99	GmbH & Co. KG	2		0	0	100	1	0	Yes	10	small	nr	no
Germany	549300KPSVP4LEC4M 973	1	Allianz GLRS Fonds	99	Investment Fund	2		100	100	100	1	100	Yes	1	n/a	nr	no
Germany	529900K9B0N5BT6948 47DE10580	2	ACP Vermögensverwaltung GmbH & Co. KG Nr. 4a	99	GmbH & Co. KG	2		100	100	100	1	100	Yes	10	medium	nr	no
Germany	529900LP85FZLRHOP9 12	1	Allianz Capital Partners GmbH	10	Gesellschaft mit beschränkter Haftung	2		100	100	100	1	100	Yes	1	small	nr	yes
Germany	529900K9B0N5BT6948 47DE10750	2	manroland AG	99	Aktiengesellschaft	2		100	76	100	1	76	Yes	10	big	nr	no
Germany	529900K9B0N5BT6948 47DE10800	2	manroland Vertrieb und Service GmbH	99	Gesellschaft mit beschränkter Haftung	2		100	76	100	1	76	Yes	10	medium	nr	no
Germany	529900K9B0N5BT6948 47DE11050	2	Allianz Renewable Energy Management GmbH	99	Gesellschaft mit beschränkter Haftung	2		100	100	100	1	100	Yes	10	small	nr	no
Germany	5493002Z2VKYUQJCSX 22	1	Allianz AKR Fonds	99	Investment Fund	2		100	100	100	1	100	Yes	1	n/a	nr	no

Country	Identification code of the undertaking	Type of code of the ID of the undertaking	Legal name of the undertaking	Type of under- taking	Legal form	Category (mutual/ non- mutual)	Supervisory authority	% capital share	% used for the establishment of accounting consolidated accounts	% voting rights	Level of influence	Proportional share used for the Group solvency calculation	Inclusion in the scope of Group supervision [Yes/No]	Method used and under method 1, treatment of the undertaking	Size	Regulation status	Internal model used for Group reporting
C0010	C0020	C0030	C0040	C0050	C0060	C0070	C0080	C0180	C0190	C0200	C0220	C0230	C0240	C0260	Ade	ditional informat	ion
Germany	529900K9B0N5BT6948 47DE11150	2	Windpark Freyenstein- Halenbeck GmbH & Co. KG	99	GmbH & Co. KG	2		100	100	100	1	100	Yes	10	medium	nr	no
Germany	529900K9B0N5BT6948 47DE11160	2	Windpark Kittlitz GmbH & Co. KG	99	GmbH & Co. KG	2		100	100	100	1	100	Yes	10	medium	nr	no
Germany	529900K9B0N5BT6948 47DE11210	2	ACP Vermögensverwaltung GmbH & Co. KG Nr. 4c	10	GmbH & Co. KG	2		100	100	100	1	100	Yes	1	medium	nr	no
Germany	529900K9B0N5BT6948 47DE11320	2	Allianz AZL Vermögensverwaltung GmbH & Co. KG	5	GmbH & Co. KG	2		100	100	100	1	100	Yes	1	big	nr	yes
Germany	529900K9B0N5BT6948 47DE11340	2	AZ-Argos 56 Vermögensverwaltungsgesel lschaft mbH	10	Gesellschaft mit beschränkter Haftung	2		100	100	100	1	100	Yes	1	small	nr	no
Germany	529900K9B0N5BT6948 47DE11380	2	ACP Vermögensverwaltung GmbH & Co. KG Nr. 4d	99	GmbH & Co. KG	2		100	100	100	1	100	Yes	10	small	nr	no
Germany	529900K9B0N5BT6948 47DE11490	2	Allianz Renewable Energy Subholding GmbH & Co. KG	99	GmbH & Co. KG	2		100	100	100	1	100	Yes	10	medium	nr	no
Germany	529900K9B0N5BT6948 47DE11500	2	Windpark Emmendorf GmbH & Co. KG	99	GmbH & Co. KG	2		100	100	100	1	100	Yes	10	small	nr	no
Germany	529900K9B0N5BT6948 47DE11510	2	Windpark Berge-Kleeste GmbH & Co. KG	99	GmbH & Co. KG	2		100	100	100	1	100	Yes	10	medium	nr	no
Germany	529900K9B0N5BT6948 47DE11700	2	My Finance Coach Stiftung GmbH	99	Gesellschaft mit beschränkter Haftung	2		100	100	100	1	100	Yes	10	small	nr	no
Germany	529900K9B0N5BT6948 47DE11720	2	Dealis Fund Operations GmbH	99	Gesellschaft mit beschränkter Haftung	2		50	50	50	2	50	Yes	10	medium	nr	no
Germany	529900K9B0N5BT6948 47DE11860	2	Windpark Schönwalde GmbH & Co. KG	99	GmbH & Co. KG	2		100	100	100	1	100	Yes	10	medium	nr	no
Germany	529900K9B0N5BT6948 47DE11890	2	Windpark Büttel GmbH & Co. KG	99	GmbH & Co. KG	2		100	100	100	1	100	Yes	10	medium	nr	no
Germany	529900K9B0N5BT6948 47DE11900	2	Windpark Pröttlin GmbH & Co. KG	99	GmbH & Co. KG	2		100	100	100	1	100	Yes	10	medium	nr	no
Germany	529900K9B0N5BT6948 47DE12000	2	Allianz Service Center GmbH	99	Gesellschaft mit beschränkter Haftung	2		100	100	100	1	100	Yes	10	small	nr	no
Germany	529900K9B0N5BT6948 47DE12010	2	Windpark Waltersdorf GmbH & Co. KG Renditefonds		GmbH & Co. KG	2		100	100	100	1	100	Yes	10	medium	nr	no
Germany	529900K9B0N5BT6948 47DE12070	2	Infrastruktur Putlitz Ost GmbH & Co. KG	99	GmbH & Co. KG	2		71	71	71	1	71	Yes	10	small	nr	no
Germany	529900K9B0N5BT6948 47DE12080	2	Umspannwerk Putlitz GmbH & Co. KG	99	GmbH & Co. KG	2		25	25	25	2	25	Yes	10	small	nr	no
Germany	529900D4X8B3UWGFC X06	1	Allianz Technology SE	10	Societas Europaea	2		100	100	100	1	100	Yes	1	big	nr	no

Country	Identification code of the undertaking	Type of code of the ID of the undertaking	Legal name of the undertaking	Type of under- taking	Legal form	Category (mutual/ non- mutual)	Supervisory authority	% capital share	% used for the establishment of accounting consolidated accounts	% voting rights	Level of influence	Proportional share used for the Group solvency calculation	Inclusion in the scope of Group supervision [Yes/No]	Method used and under method 1, treatment of the undertaking	Size	Regulation status	Internal model used for Group reporting
C0010	C0020	C0030	C0040	C0050	C0060	C0070	C0080	C0180	C0190	C0200	C0220	C0230	C0240	C0260	Ad	ditional informatio	in
Germany	529900K9B0N5BT6948 47DE12210	2	AZ-GARI Vermögensverwaltungsgesel Ischaft mbH & Co. KG	10	GmbH & Co. KG	2		100	100	100	1	100	Yes	1	big	nr	no
Germany	529900K9B0N5BT6948 47DE12270	2	Allianz Warranty GmbH	99	Gesellschaft mit beschränkter Haftung	2		100	100	100	1	100	Yes	10	small	nr	no
Germany	529900K9B0N5BT6948 47DE12480	2	Mondial Kundenservice GmbH	10	Gesellschaft mit beschränkter Haftung	2		100	100	100	1	100	Yes	1	small	nr	no
Germany	529900JARUYIRDXT3J2 1	1	Euler Hermes Collections GmbH	99	Gesellschaft mit beschränkter Haftung	2		100	79	100	1	79	Yes	10	small	nr	no
Germany	529900K9B0N5BT6948 47DE12630	2	Allianz Private Equity GmbH	10	Gesellschaft mit beschränkter Haftung	2		100	100	100	1	100	Yes	1	medium	nr	no
Germany	529900K9B0N5BT6948 47DE12650	2	Allianz Leben Private Equity Fonds Plus GmbH	10	Gesellschaft mit beschränkter Haftung	2		100	100	100	1	100	Yes	1	small	nr	no
Germany	529900K9B0N5BT6948 47DE12670	2	Allianz Leben Private Equity Fonds 1998 GmbH	10	Gesellschaft mit beschränkter Haftung	2		100	100	100	1	100	Yes	1	medium	nr	no
Germany	529900K9B0N5BT6948 47DE12690	2	Allianz Leben Private Equity Fonds 2001 GmbH	10	Gesellschaft mit beschränkter Haftung	2		100	100	100	1	100	Yes	1	big	nr	no
Germany	529900K9B0N5BT6948 47DE12720	2	Windpark Quitzow GmbH & Co. KG	99	GmbH & Co. KG	2		100	100	100	1	100	Yes	10	medium	nr	no
Germany	529900K9B0N5BT6948 47DE12770	2	Windpark Redekin-Genthin GmbH & Co. KG	99	GmbH & Co. KG	2		100	100	100	1	100	Yes	10	medium	nr	no
Germany	529900K9B0N5BT6948 47DE12860	2	KVM ServicePlus - Kunden- und Vertriebsmanagement GmbH	99	Gesellschaft mit beschränkter Haftung	2		100	100	100	1	100	Yes	10	small	nr	no
Germany	549300B60KK4HE62ZB 78	1	Allianz Re Asia	99	Investment Fund	2		100	100	100	1	100	Yes	1	n/a	nr	no
Germany	529900K9B0N5BT6948 47DE13250	2	Windpark Werder Zinndorf GmbH & Co. KG	99	GmbH & Co. KG	2		100	100	100	1	100	Yes	10	medium	nr	no
Germany	529900K9B0N5BT6948 47DE13340	2	VLS Versicherungslogistik GmbH	99	Gesellschaft mit beschränkter Haftung	2		100	100	100	1	100	Yes	10	small	nr	no
Germany	549300KW6332H0XL8 X85	1	PIMCO Deutschland GmbH	8	Gesellschaft mit beschränkter Haftung	2	Bundesanstalt für Finanzdienstleistungs- aufsicht	100	100	100	1	100	Yes	4	medium	OS	no
Germany	529900K9B0N5BT6948 47DE13370	2	REC Frankfurt zweite Objektverwaltungsgesellsch aft mbH	10	Gesellschaft mit beschränkter Haftung	2		60	60	60	1	60	Yes	1	small	nr	no
Germany	529900K9B0N5BT6948 47DE13480	2	UfS Beteiligungs-GmbH	10	Gesellschaft mit beschränkter Haftung	2		100	100	100	1	100	Yes	1	small	nr	no
Germany	529900K9B0N5BT6948 47DE13490	2	GA Global Automotive Versicherungsservice GmbH	10	Gesellschaft mit beschränkter Haftung	2		100	100	100	1	100	Yes	1	small	nr	no
Germany	529900K9B0N5BT6948 47DE13560	2	Volkswagen Autoversicherung Holding GmbH	5	Gesellschaft mit beschränkter Haftung	2		49	49	51	1	49	Yes	1	big	nr	yes

Country	Identification code of the undertaking	Type of code of the ID of the undertaking	Legal name of the undertaking	Type of under- taking	Legal form	Category (mutual/ non- mutual)	Supervisory authority	% capital share	% used for the establishment of accounting consolidated accounts	% voting rights	Level of influence	Proportional share used for the Group solvency calculation	Inclusion in the scope of Group supervision [Yes/No]	Method used and under method 1, treatment of the undertaking	Size	Regulation status	Internal model used for Group reporting
C0010	C0020	C0030	C0040	C0050	C0060	C0070	C0080	C0180	C0190	C0200	C0220	C0230	C0240	C0260	Ado	ditional informat	ion
Germany	529900MXPCB0TV1TV J64	1	Volkswagen Autoversicherung AG	2	Aktiengesellschaft	2	Bundesanstalt für Finanzdienstleistungs- aufsicht	100	49	100	1	49	Yes	1	big	Sllr	no
Germany	529900K9B0N5BT6948 47DE13590	2	esa EuroShip GmbH & Co. KG Underwriting for Shipping	99	GmbH & Co. KG	2		40	40	40	2	40	Yes	10	small	nr	no
Germany	529900K9B0N5BT6948 47DE13670	2	Windpark Aller-Leine-Tal GmbH & Co. KG	99	GmbH & Co. KG	2		100	99	100	1	99	Yes	10	medium	nr	no
Germany	529900K9B0N5BT6948 47DE13690	2	Lola Vermögensverwaltungsgesel Ischaft mbH & Co. KG	10	GmbH & Co. KG	2		100	100	100	1	100	Yes	1	medium	nr	no
Germany	529900G8TYKD3SYU0S 63	1	Allianz X GmbH	99	Gesellschaft mit beschränkter Haftung	2		100	100	100	1	100	Yes	10	small	nr	no
Germany	529900K9B0N5BT6948 47DE13740	2	APKV Private Equity Fonds GmbH	10	Gesellschaft mit beschränkter Haftung	2		100	100	100	1	100	Yes	1	big	nr	no
Germany	529900K9B0N5BT6948 47DE13750	2	Allianz Pension Service GmbH	99	Gesellschaft mit beschränkter Haftung	2		100	100	100	1	100	Yes	10	small	nr	no
Germany	5299007EOAR2PVFXN 961	1	Allianz Pension Partners GmbH	99	Gesellschaft mit beschränkter Haftung	2		100	100	100	1	100	Yes	10	small	nr	no
Germany	529900K9B0N5BT6948 47DE13770	2	AZ-SGD Private Equity Fonds 2 GmbH	10	Gesellschaft mit beschränkter Haftung	2		100	100	100	1	100	Yes	1	medium	nr	no
Germany	5299005ERRLFDF1IWT 25	1	Allianz DLVR Fonds	99	Investment Fund	2		100	100	100	1	100	Yes	1	n/a	nr	no
Germany	529900K9B0N5BT6948 47DE14010	2	Windpark Eckolstädt GmbH & Co. KG	99	GmbH & Co. KG	2		100	99	100	1	99	Yes	10	medium	nr	no
Germany	529900K9B0N5BT6948 47DE14020	2	Kaiser X Labs GmbH	99	Gesellschaft mit beschränkter Haftung	2		100	100	100	1	100	Yes	10	small	nr	no
Germany	529900K9B0N5BT6948 47DE14210	2	Windpark Dahme GmbH & Co. KG	99	GmbH & Co. KG	2		100	99	100	1	99	Yes	10	medium	nr	no
Germany	549300WSB0DFJXPF5 C84	1	Allianz VW AV Fonds	99	Investment Fund	2		100	49	100	1	49	Yes	1	n/a	nr	no
Germany	529900K9B0N5BT6948 47DE14240	2	REC Frankfurt Objekt GmbH & Co. KG	10	GmbH & Co. KG	2		80	80	80	1	80	Yes	1	big	nr	no
Germany	529900K9B0N5BT6948 47DE14430	2	Uvita GmbH	99	Gesellschaft mit beschränkter Haftung	2		100	100	100	1	100	Yes	10	small	nr	no
Germany	529900B5A2DWME31C 402	1	AZRE AZD P&C Master Fund	99	Investment Fund	2		100	100	100	1	100	Yes	1	n/a	nr	no
Germany	529900WXN7CL3XEEC H32	1	Euler Hermes Aktiengesellschaft	10	Aktiengesellschaft	2		100	79	100	1	79	Yes	1	big	nr	no
Germany	529900K9B0N5BT6948 47DE14620	2	Windpark Cottbuser See GmbH & Co. KG	99	GmbH & Co. KG	2		100	99	100	1	99	Yes	10	medium	nr	no

Country	Identification code of the undertaking	Type of code of the ID of the undertaking	Legal name of the undertaking	Type of under- taking	Legal form	Category (mutual/ non- mutual)	Supervisory authority	% capital share	% used for the establishment of accounting consolidated accounts	% voting rights	Level of influence	Proportional share used for the Group solvency calculation	Inclusion in the scope of Group supervision [Yes/No]	Method used and under method 1, treatment of the undertaking	Size	Regulation status	Internal model used for Group reporting
C0010	C0020	C0030	C0040	C0050	C0060	C0070	C0080	C0180	C0190	C0200	C0220	C0230	C0240	C0260	Ad	ditional informat	ion
Germany	529900X5FHSYN4P5R2 85	1	Allianz Versicherungs- Aktiengesellschaft	2	Aktiengesellschaft	2	Bundesanstalt für Finanzdienstleistungsaufsi cht	100	100	100	1	100	Yes	1	big	Sllr	yes
Germany	529900K9B0N5BT6948 47DE14650	2	Auros II GmbH	99	Gesellschaft mit beschränkter Haftung	2		100	100	100	1	100	Yes	10	small	nr	no
Germany	529900QD5SZD7GLZU 090	1	Windpark Calau GmbH & Co. KG	99	GmbH & Co. KG	2		100	99	100	1	99	Yes	10	medium	nr	no
Germany	529900K9B0N5BT6948 47DE14760	2	InnoSolutas GmbH	99	Gesellschaft mit beschränkter Haftung	2		25	25	25	2	25	Yes	10	small	nr	no
Germany	529900X0YREMYUI5M X73	1	Allianz Beratungs- und Vertriebs-AG	10	Aktiengesellschaft	2		100	100	100	1	100	Yes	1	medium	nr	no
Germany	529900CRHRWZ5DB8B K41	1	Allianz Deutschland AG	5	Aktiengesellschaft	2		100	100	100	1	100	Yes	1	big	nr	yes
Germany	529900K9B0N5BT6948 47DE14820	2	SPN Service Partner Netzwerk GmbH	99	Gesellschaft mit beschränkter Haftung	2		30	30	30	2	30	Yes	10	small	nr	no
Germany	529900K9B0N5BT6948 47DE14870	2	AZ-SGD Infrastrukturfonds GmbH	10	Gesellschaft mit beschränkter Haftung	2		100	100	100	1	100	Yes	1	medium	nr	no
Germany	529900K9B0N5BT6948 47DE14880	2	APKV Infrastrukturfonds GmbH	10	Gesellschaft mit beschränkter Haftung	2		100	100	100	1	100	Yes	1	medium	nr	no
Germany	529900QB1U2U45OUD 544	1	KomfortDynamik Sondervermögen	99	Investment Fund	2		85	85	85	1	85	Yes	1	n/a	nr	no
Germany	529900K9B0N5BT6948 47DE14900	2	Allianz Leben Infrastrukturfonds GmbH	10	Gesellschaft mit beschränkter Haftung	2		100	100	100	1	100	Yes	1	big	nr	no
Germany	529900K9B0N5BT6948 47DE15020	2	Allianz Leben Direkt Infrastruktur GmbH	10	Gesellschaft mit beschränkter Haftung	2		100	100	100	1	100	Yes	1	big	nr	no
Germany	529900K9B0N5BT6948 47DE15030	2	APKV Direkt Infrastruktur GmbH	10	Gesellschaft mit beschränkter Haftung	2		100	100	100	1	100	Yes	1	medium	nr	no
Germany	529900K9B0N5BT6948 47DE15040	2	Allianz Pension Direkt Infrastruktur GmbH	10	Gesellschaft mit beschränkter Haftung	2		100	100	100	1	100	Yes	4	medium	nr	no
Germany	529900K9B0N5BT6948 47DE15050	2	AZ-SGD Direkt Infrastruktur GmbH	10	Gesellschaft mit beschränkter Haftung	2		100	100	100	1	100	Yes	1	medium	nr	no
Germany	529900K9B0N5BT6948 47DE15090	2	T&R Real Estate GmbH	99	Gesellschaft mit beschränkter Haftung	2		25	25	25	2	25	Yes	10	big	nr	no
Germany	529900K9B0N5BT6948 47DE15100	2	T&R GP Management GmbH	99	Gesellschaft mit beschränkter Haftung	2		25	25	25	2	25	Yes	10	small	nr	no
Germany	529900K9B0N5BT6948 47DE15110	2	Autobahn Tank & Rast Gruppe GmbH & Co. KG	99	GmbH & Co. KG	2		25	25	25	2	25	Yes	10	big	nr	no
Germany	529900K9B0N5BT6948 47DE15120	2	T&R MLP GmbH	99	Gesellschaft mit beschränkter Haftung	2		25	25	25	2	25	Yes	10	small	nr	no
Germany	549300KG4RWKWUY6 NT58	1	Allianz L-PD Fonds	99	Investment Fund	2		100	100	100	1	100	Yes	1	n/a	nr	no

Country	Identification code of the undertaking	Type of code of the ID of the undertaking	Legal name of the undertaking	Type of under- taking	Legal form	Category (mutual/ non- mutual)	Supervisory authority	% capital share	% used for the establishment of accounting consolidated accounts	% voting rights	Level of influence	Proportional share used for the Group solvency calculation	Inclusion in the scope of Group supervision [Yes/No]	Method used and under method 1, treatment of the undertaking	Size	Regulation status	Internal model used for Group reporting
C0010	C0020	C0030	C0040	C0050	C0060	C0070	C0080	C0180	C0190	C0200	C0220	C0230	C0240	C0260	Ado	ditional informati	on
Germany	5493006GP001SQROD 821	1	Allianz PK-PD Fonds	99	Investment Fund	2		100	100	100	1	100	Yes	4	n/a	nr	no
Germany	549300ZJFQIC44OI6T8 8	1	Allianz PKV-PD Fonds	99	Investment Fund	2		100	100	100	1	100	Yes	1	n/a	nr	no
Germany	5493001L0CQ83S70CZ 91	1	Allianz V-PD Fonds	99	Investment Fund	2		100	100	100	1	100	Yes	1	n/a	nr	no
Germany	549300CVT30FX9P974 63	1	Allianz SE-PD Fonds	99	Investment Fund	2		100	100	100	1	100	Yes	1	n/a	nr	no
Germany	529900K9B0N5BT6948 47DE15300	2	AZ-Argos 71 Vermögensverwaltungsgesel Ischaft mbH & Co. KG	10	GmbH & Co. KG	2		100	100	100	1	100	Yes	1	small	nr	no
Germany	529900K9B0N5BT6948 47DE15310	2	DCSO Deutsche Cyber- Sicherheitsorganisation GmbH	99	Gesellschaft mit beschränkter Haftung	2		25	25	25	2	25	Yes	10	small	nr	no
Germany	529900K9B0N5BT6948 47DE15350	2	Allianz Stromversorgungs- GmbH	99	Gesellschaft mit beschränkter Haftung	2		100	100	100	1	100	Yes	10	small	nr	no
Germany	529900K9B0N5BT6948 47DE15380	2	APK Infrastrukturfonds GmbH	10	Gesellschaft mit beschränkter Haftung	2		100	100	100	1	100	Yes	4	medium	nr	no
Germany	529900K9B0N5BT6948 47DE15390	2	AGCS Infrastrukturfonds GmbH	10	Gesellschaft mit beschränkter Haftung	2		100	100	100	1	100	Yes	1	medium	nr	no
Germany	529900K9B0N5BT6948 47DE15410	2	Instamotion Retail GmbH	99	Gesellschaft mit beschränkter Haftung	2		30	30	30	2	30	Yes	10	small	nr	no
Germany	529900K9B0N5BT6948 47DE15430	2	MileBox UG (haftungsbeschränkt)	99	Gesellschaft mit beschränkter Haftung	2		100	100	100	1	100	Yes	10	small	nr	no
Germany	529900K9B0N5BT6948 47DE15440		AZV-Argos 72 Vermögensverwaltungsgesel Ischaft mbH		Gesellschaft mit beschränkter Haftung	2		100	100	100	1	100	Yes	1	medium	nr	no
Germany	529900K9B0N5BT6948 47DE15450	2	AZL-Argos 73 Vermögensverwaltungsgesel lschaft mbH	10	Gesellschaft mit beschränkter Haftung	2		100	100	100	1	100	Yes	1	medium	nr	no
Germany	529900K9B0N5BT6948 47DE15460	2	APKV-Argos 74 Vermögensverwaltungsgesel Ischaft mbH	10	Gesellschaft mit beschränkter Haftung	2		100	100	100	1	100	Yes	1	medium	nr	no
Germany	529900K9B0N5BT6948 47DE15470	2	APK-Argos 75 Vermögensverwaltungsgesel Ischaft mbH	10	Gesellschaft mit beschränkter Haftung	2		100	100	100	1	100	Yes	4	small	nr	no
Germany	529900K9B0N5BT6948 47DE15480	2	AGCS-Argos 76 Vermögensverwaltungsgesel Ischaft mbH	10	Gesellschaft mit beschränkter Haftung	2		100	100	100	1	100	Yes	1	medium	nr	no
Germany	529900K9B0N5BT6948 47DE15490	2	PNE WIND Infrastruktur Calau II GmbH	99	Gesellschaft mit beschränkter Haftung	2		50	49	50	2	49	Yes	10	small	nr	no
Germany	529900K9B0N5BT6948 47DE15500	2	PNE WIND Park III GmbH & Co. KG	99	GmbH & Co. KG	2		50	49	50	2	49	Yes	10	small	nr	no

Country	Identification code of the undertaking	Type of code of the ID of the undertaking	Legal name of the undertaking	Type of under- taking	Legal form	Category (mutual/ non- mutual)	Supervisory authority	% capital share	% used for the establishment of accounting consolidated accounts	% voting rights	Level of influence	Proportional share used for the Group solvency calculation	Inclusion in the scope of Group supervision [Yes/No]	Method used and under method 1, treatment of the undertaking	Size	Regulation status	Internal model used for Group reporting
C0010	C0020	C0030	C0040	C0050	C0060	C0070	C0080	C0180	C0190	C0200	C0220	C0230	C0240	C0260	Ad	ditional informat	ion
Germany	529900K9B0N5BT6948 47DE15510	2	Windkraft Kirf Infrastruktur GmbH	99	Gesellschaft mit beschränkter Haftung	2		50	50	33	2	50	Yes	10	small	nr	no
Germany	529900K9B0N5BT6948 47DE15520	2	Seine GmbH	10	Gesellschaft mit beschränkter Haftung	2		100	100	100	1	100	Yes	1	small	nr	no
Germany	529900K9B0N5BT6948 47DE15580	2	Allianz Hirschgarten GmbH & Co. KG	10	GmbH & Co. KG	2		100	100	100	1	100	Yes	1	small	nr	no
Germany	529900K9B0N5BT6948 47DE15620	2	abracar GmbH	99	Gesellschaft mit beschränkter Haftung	2		100	100	100	1	100	Yes	10	small	nr	no
Germany	529900K9B0N5BT6948 47DE15630	2	AZV-Argos 82 Vermögensverwaltungsgesel lschaft mbH	10	Gesellschaft mit beschränkter Haftung	2		100	100	100	1	100	Yes	1	medium	nr	no
Germany	529900K9B0N5BT6948 47DE15640	2	Allianz zweite Objektbeteiligungs-GmbH	99	Gesellschaft mit beschränkter Haftung	2		100	100	100	1	100	Yes	10	small	nr	no
Germany	529900K9B0N5BT6948 47DE15650	2	AZL-Argos 83 Vermögensverwaltungsgesel Ischaft mbH	10	Gesellschaft mit beschränkter Haftung	2		100	100	100	1	100	Yes	1	big	nr	no
Germany	529900K9B0N5BT6948 47DE15660	2	APKV-Argos 84 Vermögensverwaltungsgesel lschaft mbH	10	Gesellschaft mit beschränkter Haftung	2		100	100	100	1	100	Yes	1	medium	nr	no
Germany	529900K9B0N5BT6948 47DE15670	2	APK-Argos 85 Vermögensverwaltungsgesel lschaft mbH	10	Gesellschaft mit beschränkter Haftung	2		100	100	100	1	100	Yes	4	medium	nr	no
Germany	529900K9B0N5BT6948 47DE15680	2	AZV-Argos 87 Vermögensverwaltungsgesel lschaft mbH	10	Gesellschaft mit beschränkter Haftung	2		100	100	100	1	100	Yes	1	medium	nr	no
Germany	529900Y3AXCK3GXYM W15	1	AllianzGI-Fonds Rogge	99	Investment Fund	2		100	100	100	1	100	Yes	4	n/a	nr	no
Germany	529900K9B0N5BT6948 47DE15710	2	ARE Funds AZL GmbH	10	Gesellschaft mit beschränkter Haftung	2		100	100	100	1	100	Yes	1	medium	nr	no
Germany	529900K9B0N5BT6948 47DE15720	2	ARE Funds APKV GmbH	10	Gesellschaft mit beschränkter Haftung	2		100	100	100	1	100	Yes	1	medium	nr	no
Germany	529900K9B0N5BT6948 47DE15730	2	ARE Funds AZV GmbH	10	Gesellschaft mit beschränkter Haftung	2		100	100	100	1	100	Yes	1	medium	nr	no
Germany	529900K9B0N5BT6948 47DE15740	2	AGCS-Argos 86 Vermögensverwaltungsgesel Ischaft mbH	10	Gesellschaft mit beschränkter Haftung	2		100	100	100	1	100	Yes	1	medium	nr	no
Germany	529900K9B0N5BT6948 47DE15750	2	AZ-SGD Classic Infrastrukturfonds GmbH	10	Gesellschaft mit beschränkter Haftung	2		100	100	100	1	100	Yes	1	medium	nr	no
Germany	529900K9B0N5BT6948 47DE15760	2	Verimi GmbH	99	Gesellschaft mit beschränkter Haftung	2		11	11	11	2	11	Yes	10	small	nr	no
Germany	529900K9B0N5BT6948 47DE15810	2	atpacvc GmbH	99	Gesellschaft mit beschränkter Haftung	2		100	100	100	1	100	Yes	10	small	nr	no

Country	Identification code of the undertaking	Type of code of the ID of the undertaking	Legal name of the undertaking	Type of under- taking	Legal form	Category (mutual/ non- mutual)	Supervisory authority	% capital share	% used for the establishment of accounting consolidated accounts	% voting rights	Level of influence	Proportional share used for the Group solvency calculation	Inclusion in the scope of Group supervision [Yes/No]	Method used and under method 1, treatment of the undertaking	Size	Regulation status	Internal model used for Group reporting
C0010	C0020	C0030	C0040	C0050	C0060	C0070	C0080	C0180	C0190	C0200	C0220	C0230	C0240	C0260	Ad	ditional informat	ion
Germany	529900K9B0N5BT6948 47DE15830	2	inSphere GmbH	99	Gesellschaft mit beschränkter Haftung	2		100	100	100	1	100	Yes	10	small	nr	no
Germany	529900K9B0N5BT6948 47DE15870	2	Norsea Gas GmbH	99	Gesellschaft mit beschränkter Haftung	2		28	28	28	2	28	Yes	10	small	nr	no
Ghana	213800COZLPZ63XBP A26	1	Allianz Insurance Company of Ghana Limited	2	Limited Company	2	National Insurance Commission	100	100	100	1	0	Yes		small	icor	no
Ghana	21380028G8JEBZYAYL 09	1	Allianz Life Insurance Company of Ghana Limited	1	Limited Company	2		100	100	100	1	0	Yes		small	icor	no
Greece	529900K9B0N5BT6948 47GR00020	2	AWP Brokers & Services Hellas S.A.	10	Anonymos Eteiria/Joint Stock Corporation	2		51	51	51	1	51	Yes	1	small	nr	no
Greece	529900K9B0N5BT6948 47GR00040	2	Allianz Insurance Services Ltd.	99	Eteiria periorismenis evthinis/Limited Liability Company	2		100	100	100	1	100	Yes	10	small	nr	no
Greece	529900K9B0N5BT6948 47GR00050	2	Allianz Mutual Funds Management Company S.A.	14	Anonymos Eteiria/Joint Stock Corporation	2	Hellenic Republic Capital Market Commission	100	100	100	1	100	Yes	4	small	05	no
Greece	529900K9B0N5BT6948 47GR00060	2	Allianz Financial Services S.A.	99	Anonymos Eteiria/Joint Stock Corporation	2		100	100	100	1	100	Yes	10	small	nr	no
Greece	529900SUMKB7MEIJW P03	1	Allianz Hellas Insurance Company S.A.	4	Anonymos Eteiria/Joint Stock Corporation	2	Bank of Greece, Department of Private Insurance Su	100	100	100	1	100	Yes	1	big	Sllr	no
Greece	529900K9B0N5BT6948 47GR00180	2	Euler Hermes Emporiki Services Ltd.	99	Eteiria periorismenis evthinis/Limited Liability Company	2		100	79	100	1	79	Yes	10	small	nr	no
Guernsey	213800H9P118W8ROE L36	1	Hauteville Insurance Company Limited	2	Private Limited Company	2	Guernsey Financial Services Commission	100	100	100	1	0	Yes	8	small	icor	no
Hong Kong	52990001ST5IYTI97S8 8	1	Euler Hermes Hong Kong Service Limited	99	Limited Company	2		100	79	100	1	79	Yes	10	small	nr	no
Hong Kong	529900K9B0N5BT6948 47HK00240	2	PIMCO Asia Ltd.		Limited Company	2	Hong Kong Securities and Futures Commission	100	96	100	1	96	Yes	4	medium	OS	no
Hong Kong	549300J4ASJ4UGJ5R88 7	1	Allianz Global Investors Asia Pacific Ltd.		Limited Company	2	Hong Kong Securities and Futures Commission	100	100	100	1	100	Yes	4	medium	OS	no
Hong Kong	529900K9B0N5BT6948 47HK00360	2	Allianz Worldwide Partners (Hong Kong) Ltd.	10	Limited Company	2		100	100	100	1	100	Yes	1	small	nr	no
Hungary	529900K9B0N5BT6948 47HU00060	2	Euler Hermes Magyar Követeleskezelö Kft.	99	Korlátolt felelösségü társaság/Limited Liability Company	2		100	79	100	1	79	Yes	10	small	nr	no
Hungary	5299000EII0XC5VJIO94	1	Allianz Alapkezelő Zrt.	8	Zártkörűen működő részvénytársaság/Clos ed Stock Company	2	Magyar Nemzeti Bank	100	100	100	1	100	Yes	4	medium	05	no

Country	Identification code of the undertaking	Type of code of the ID of the undertaking	Legal name of the undertaking	Type of under- taking	Legal form	Category (mutual/ non- mutual)	Supervisory authority	% capital share	% used for the establishment of accounting consolidated accounts	% voting rights	Level of influence	Proportional share used for the Group solvency calculation	Inclusion in the scope of Group supervision [Yes/No]	Method used and under method 1, treatment of the undertaking	Size	Regulation status	Internal model used for Group reporting
C0010	C0020	C0030	C0040	C0050	C0060	C0070	C0080	C0180	C0190	C0200	C0220	C0230	C0240	C0260	Ad	ditional informati	on
Hungary	529900K9B0N5BT6948 47HU00280	2	TopTorony Ingatlanhasznosító Zrt.	99	Zártkörűen működő részvénytársaság/Clos ed Stock Company	2		50	50	50	2	50	Yes	10	medium	nr	no
Hungary	529900K9B0N5BT6948 47HU00330	2	Allee-Center Kft.	99	Korlátolt felelösségü társaság/Limited Liability Company	2		50	50	50	2	50	Yes	10	big	nr	no
Hungary	529900IJSHSLTES6PQ7 2	1	Allianz Hungária Biztosító Zrt.	4	Zártkörűen működő részvénytársaság/Clos ed Stock Company	2	Magyar Nemzeti Bank	100	100	100	1	100	Yes	1	big	Sllr	no
Hungary	529900MJVQ8N1H4K9 N46	1	Allianz Foglalkoztatói Nyugdíjszolgáltató Zrt.	9	Zártkörűen működő részvénytársaság/Clos ed Stock Company	2	Magyar Nemzeti Bank	100	100	100	1	100	Yes	4	small	05	no
India	529900K9B0N5BT6948 471N00040	2	Bajaj Allianz General Insurance Company Ltd.	2	Limited Partnership	2	Insurance regulatory and development authority of	26	26	26	2	0	Yes	8	big	icor	no
India	529900K9B0N5BT6948 47IN00080	2	Bajaj Allianz Life Insurance Company Ltd.	1	Limited Partnership	2	Insurance regulatory and development authority of	26	26	26	2	0	Yes	8	big	icor	no
India	529900K9B0N5BT6948 47IN00090	2	Allianz Cornhill Information Services Private Ltd.	10	Private Limited Company	2		100	100	100	1	100	Yes	1	medium	nr	no
India	529900K9B0N5BT6948 47IN00130	2	Bajaj Allianz Financial Distributors Limited	99	Limited Partnership	2		50	50	50	2	50	Yes	10	small	nr	no
India	529900K9B0N5BT6948 47IN00140	2	AWP Assistance (India) Private Limited	10	Private Limited Company	2		100	100	100	1	100	Yes	1	medium	nr	no
India	529900K9B0N5BT6948 47IN00170	2	Euler Hermes Services India Private Limited	99	Private Limited Company	2		100	79	100	1	79	Yes	10	small	nr	no
India	529900K9B0N5BT6948 47IN00200	2	Berkshire India Private Limited	99	Private Limited Company	2		20	20	20	2	20	Yes	10	small	nr	no
India	529900K9B0N5BT6948 47IN00210	2	Berkshire Hathaway Services India Private Limited	99	Private Limited Company	2		20	20	20	2	20	Yes	10	small	nr	no
India	529900K9B0N5BT6948 47IN00220	2	AWP Services (India) Private Limited	10	Private Limited Company	2		100	100	100	1	100	Yes	1	small	nr	no
Indonesia	549300RNZZEXTY8WG D05	1	PT Asuransi Allianz Life Indonesia p.l.c.	1	Limited Liability Company/Perseroan Terbatas	2	Otoritas Jasa Keuangan - Industri Keuangan Non Bank	100	100	100	1	0	Yes	8	big	icor	no
Indonesia	5493008HPMD7UQDU CX16	1	PT Asuransi Allianz Utama Indonesia Ltd.	2	Limited Liability Company/Perseroan Terbatas	2	Otoritas Jasa Keuangan - Industri Keuangan Non Bank	98	98	98	1	0	Yes	8	small	icor	no
Indonesia	529900K9B0N5BT6948 471D00080	2	PT Blue Dot Services	10	Limited Liability Company/Perseroan Terbatas	2		100	100	100	1	100	Yes	1	small	nr	no
Indonesia	529900K9B0N5BT6948 471D00090	2	PT. IndoAlliz Perkasa Sukses	99	Limited Liability Company/Perseroan Terbatas	2		49	49	50	2	49	Yes	10	small	nr	no

Country	Identification code of the undertaking	Type of code of the ID of the undertaking	Legal name of the undertaking	Type of under- taking	Legal form	Category (mutual/ non- mutual)	Supervisory authority	% capital share	% used for the establishment of accounting consolidated accounts	% voting rights	Level of influence	Proportional share used for the Group solvency calculation	Inclusion in the scope of Group supervision [Yes/No]	Method used and under method 1, treatment of the undertaking	Size	Regulation status	Internal model used for Group reporting
C0010	C0020	C0030	C0040	C0050	C0060	C0070	C0080	C0180	C0190	C0200	C0220	C0230	C0240	C0260	Ad	ditional informati	on
Ireland	635400BFGESLKMXBZ V15	1	Allianz p.l.c.	2	public limited company	2	Central Bank of Ireland	100	100	100	1	100	Yes	1	big	Sllr	yes
Ireland	6354002MLVNG8F59Z R15	1	Allianz Holdings p.l.c.	5	public limited company	2		100	100	100	1	100	Yes	1	medium	nr	yes
Ireland	529900K9B0N5BT6948 47IE00060	2	AWP Assistance Ireland Limited	10	Private Company Limited by Shares	2		100	100	100	1	100	Yes	1	small	nr	no
Ireland	529900KDXMUUS7EML J38	1	Allianz Re Dublin dac	3	Designated Activity Company	2	Central Bank of Ireland	100	100	100	1	100	Yes	1	big	SIIr	yes
Ireland	529900K9B0N5BT6948 47IE00170	2	PIMCO Global Advisors (Ireland) Ltd.	14	Private Company Limited by Shares	2	Central Bank of Ireland	100	96	100	1	96	Yes	4	medium	OS	no
Ireland	529900K9B0N5BT6948 47IE00180	2	Quintet Properties Ltd.	99	Private Company Limited by Shares	2		100	100	100	1	100	Yes	10	small	nr	no
Ireland	529900IW9LE0SWSJ4S 48	1	Allianz Global Investors Ireland Ltd.	14	Private Company Limited by Shares	2	Central Bank of Ireland	100	100	100	1	100	Yes	4	small	OS	no
Ireland	WUYDW18YG7QXGW BK3804	1	Darta Saving Life Assurance Ltd.	1	Private Company Limited by Shares	2	Central Bank of Ireland	100	100	100	1	100	Yes	1	big	Sllr	no
Ireland	529900K9B0N5BT6948 47IE00630	2	Euler Hermes Services Ireland Limited	99	Private Company Limited by Shares	2		100	79	100	1	79	Yes	10	small	nr	no
Ireland	529900K9B0N5BT6948 47IE00720	2	AWP Health & Life Services Limited	99	Private Company Limited by Shares	2		100	100	100	1	100	Yes	10	small	nr	no
Ireland	529900ZJCA8LOT6XX1 19	1	Allianz Global Life dac	1	Designated Activity Company	2	Central Bank of Ireland	100	100	100	1	100	Yes	1	big	SIIr	yes
Ireland	54930004XJEODFPMO 531	1	PIMCO Covered Bond Source UCITS ETF	99	Investment Fund	2		41	41	41	1	41	Yes	1	n/a	nr	no
Ireland	549300YJG5U6Q2XO3 D88	1	PIMCO Select U.S. High Yield BB-B Bond Fund	99	Investment Fund	2		32	32	32	1	32	Yes	1	n/a	nr	no
Ireland	529900K9B0N5BT6948 47IE00950	2	Triskelion Property Holding Designated Activity Company	99	Private Company Limited by Shares	2		50	50	50	2	50	Yes	10	small	nr	no
Ireland	549300U0EXCKXUBQJ B62	1	PIMCO RAE Fundamental US Fund	99	Investment Fund	2		91	91	91	1	91	Yes	1	n/a	nr	no
Ireland	529900K9B0N5BT6948 47IE01020	2	PIMCO RAE Fundamental Europe Fund	99	Investment Fund	2		53	53	53	1	53	Yes	1	n/a	nr	no
Ireland	529900K9B0N5BT6948 47IE01040	2	Allianz Jewel Fund ICAV	99	Irish Collective Asset Management Vehicle	2		100	100	100	1	100	Yes	1	n/a	nr	no
Ireland	635400BKS4EAYJ9PTA 27	1	Dundrum Retail Limited Partnership	99	Private Company Limited by Shares	2		50	50	50	2	50	Yes	10	big	nr	no
Ireland	529900K9B0N5BT6948 47IE01140	2	Dundrum Retail GP Designated Activity Company	99	Private Company Limited by Shares	2		50	50	50	2	50	Yes	10	small	nr	no
Ireland	529900K9B0N5BT6948 47IE01150	2	Dundrum Car Park GP Limited	99	Private Company Limited by Shares	2		50	50	50	2	50	Yes	10	small	nr	no

Country	Identification code of the undertaking	Type of code of the ID of the undertaking	Legal name of the undertaking	Type of under- taking	Legal form	Category (mutual/ non- mutual)	Supervisory authority	% capital share	% used for the establishment of accounting consolidated accounts	% voting rights	Level of influence	Proportional share used for the Group solvency calculation	Inclusion in the scope of Group supervision [Yes/No]	Method used and under method 1, treatment of the undertaking	Size	Regulation status	Internal model used for Group reporting
C0010	C0020	C0030	C0040	C0050	C0060	C0070	C0080	C0180	C0190	C0200	C0220	C0230	C0240	C0260	Ade	ditional informat	on
Ireland	529900K9B0N5BT6948 47IE01180	2	Dundrum Car Park Limited Partnership	99	Private Company Limited by Shares	2		50	50	50	2	50	Yes	10	medium	nr	no
Israel	529900K9B0N5BT6948 47IL00060	2	Israel Credit Insurance Company Ltd.	2	Limited Company	2	The Ministry of Finance, Capital Markets Insurance	50	40	50	2	0	Yes		medium	icor	no
Italy	529900K9B0N5BT6948 47IT00030	2	Euler Hermes Services Italia S.r.l.	99	Società a responsabilità limitata	2		100	79	100	1	79	Yes	10	medium	nr	no
Italy	529900K9B0N5BT6948 47IT00100	2	Lloyd Adriatico Holding S.p.A.	5	Società per azioni	2		100	100	100	1	100	Yes	1	medium	nr	yes
Italy	529900K9B0N5BT6948 47IT00120	2	Società Agricola San Felice S.p.A.	10	Società per azioni	2		100	100	100	1	100	Yes	1	medium	nr	no
Italy	81560086D3AFDF5789 62	1	CreditRas Assicurazioni S.p.A.	2	Società per azioni	2	Istituto per la Vigilanza sulle Assicurazioni	50	50	50	1	50	Yes	1	medium	Sllr	no
Italy	815600C409F6E7864A6 0	1	Genialloyd S.p.A.	2	Società per azioni	2	Istituto per la Vigilanza sulle Assicurazioni	100	100	100	1	100	Yes	1	big	Sllr	yes
Italy	815600561776CF7D116 1	1	Allianz Subalpina Holding S.p.A.	5	Società per azioni	2		98	98	98	1	98	Yes	1	medium	nr	yes
Italy	529900W51ZNEU53S1 P78	1	CreditRas Vita S.p.A.	4	Società per azioni	2	Istituto per la Vigilanza sulle Assicurazioni	50	50	50	1	50	Yes	1	big	Sllr	no
Italy	529900K9B0N5BT6948 47IT00340	2	AWP Service Italia S.c.a.r.l.	10	Società a responsabilità limitata	2		100	100	100	1	100	Yes	1	small	nr	no
Italy	529900T32UL0CP1FZA 06	1	Allianz Bank Financial Advisors S.p.A.	8	Società per azioni	2	Banca d'Italia	100	100	100	1	100	Yes	4	big	05	no
Italy	8156002433807370089 6	1	RB Fiduciaria S.p.A.	8	Società per azioni	2	Banca d'Italia	100	100	100	1	100	Yes	4	small	05	no
Italy	529900K9B0N5BT6948 47IT00550	2	Borgo San Felice S.r.l.	99	Società a responsabilità limitata	2		100	100	100	1	100	Yes	10	small	nr	no
Italy	529900K9B0N5BT6948 47IT00580	2	Intermediass S.r.l.	99	Società a responsabilità limitata	2		100	100	100	1	100	Yes	10	small	nr	no
Italy	529900K9B0N5BT6948 47IT00590	2	Previndustria - Fiduciaria Previdenza Imprenditori S.p.A.	99	Società per azioni	2		50	50	50	2	50	Yes	10	small	nr	no
Italy	81560051CDFA26A2BB 02	1	Allianz Technology S.C.p.A.	10	Società per azioni	2		100	100	100	1	100	Yes	1	medium	nr	no
Italy	529900BUVMOECVUT QO64	1	Investitori SGR S.p.A.	14	Società per azioni	2	Banca d'Italia	100	100	100	1	100	Yes	4	medium	OS	no
Italy	815600B30886774E0A5 5	1	Allianz Technology S.p.A.	99	Società per azioni	2		100	100	100	1	100	Yes	10	small	nr	no
Italy	529900K9B0N5BT6948 47IT01130	2	BPS Brindisi 213 S.r.l.	99	Società a responsabilità limitata	2		100	99	100	1	99	Yes	10	small	nr	no
Italy	529900K9B0N5BT6948 47IT01140	2	BPS Mesagne 214 S.r.l.	99	Società a responsabilità limitata	2		100	99	100	1	99	Yes	10	small	nr	no

Country	Identification code of the undertaking	Type of code of the ID of the undertaking	Legal name of the undertaking	Type of under- taking	Legal form	Category (mutual/ non- mutual)	Supervisory authority	% capital share	% used for the establishment of accounting consolidated accounts	% voting rights	Level of influence	share used for the Group solvency calculation	Inclusion in the scope of Group supervision [Yes/No]	Method used and under method 1, treatment of the undertaking	Size	Regulation status	Internal model used for Group reporting
C0010	C0020	C0030	C0040	C0050	C0060	C0070	C0080	C0180	C0190	C0200	C0220	C0230	C0240	C0260	Ad	ditional informat	on
Italy	529900K9B0N5BT6948 47IT01150	2	BPS Mesagne 215 S.r.l.	99	Società a responsabilità limitata	2		100	99	100	1	99	Yes	10	small	nr	no
Italy	529900K9B0N5BT6948 47IT01160	2	BPS Brindisi 222 S.r.l.	99	Società a responsabilità limitata	2		100	99	100	1	99	Yes	10	small	nr	no
Italy	529900K9B0N5BT6948 47IT01170	2	BPS Mesagne 223 S.r.l.	99	Società a responsabilità limitata	2		100	99	100	1		Yes	10	small	nr	no
Italy	529900K9B0N5BT6948 47IT01180	2	BPS Mesagne 224 S.r.l.	99	Società a responsabilità limitata	2		100	99	100	1		Yes	10	small	nr	no
Italy	529900K9B0N5BT6948 47IT01190	2	Eurosol Invest S.r.l.	99	Società a responsabilità limitata	2		100	99	100	1	99	Yes	10	medium	nr	no
Italy	529900K9B0N5BT6948 47IT01200	2	Orsa Maggiore PV S.r.l.	99	Società a responsabilità limitata	2		100	99	100	1		Yes	10	medium	nr	no
Italy	529900K9B0N5BT6948 47IT01210	2	Orsa Minore PV S.r.l.	99	Società a responsabilità limitata	2		100	99	100	1		Yes	10	small	nr	no
Italy	529900K9B0N5BT6948 47IT01220	2	Orione PV S.r.l.	99	Società a responsabilità limitata	2		100	99	100	1	99	Yes	10	medium	nr	no
Italy	529900K9B0N5BT6948 47IT01230	2	BPS Brindisi 211 S.r.l.	99	Società a responsabilità limitata	2		100	99	100	1	99	Yes	10	small	nr	no
Italy	529900K9B0N5BT6948 47IT01240	2	BPS Mesagne 216 S.r.l.	99	Società a responsabilità limitata	2		100	99	100	1	99	Yes	10	small	nr	no
Italy	529900K9B0N5BT6948 47IT01280	2	Fondo Chiuso Allianz Infrastructure Partners I	99	Investment Fund	2		100	100	100	1	100	Yes	1	n/a	nr	no
Italy	529900K9B0N5BT6948 47IT01440	2	AllianzGo S.r.l.	99	Società a responsabilità limitata	2		100	100	100	1	100	Yes	10	small	nr	no
Italy	5299000642X9L2OUU6 92	1	RAS Antares	99	Investment Fund	2		100	100	100	1	100	Yes	1	n/a	nr	no
Italy	529900K9B0N5BT6948 47IT01610	2	Aero-Fonte S.r.l.	99	Società a responsabilità limitata	2		100	100	100	1	100	Yes	10	medium	nr	no
Italy	529900K9B0N5BT6948 47IT01630	2	Allianz Private Equity Partners Europa II	99	Investment Fund	2		92	92	92	1	92	Yes	1	n/a	nr	no
Italy	529900K9B0N5BT6948 47IT01810	2	Allianz Private Equity Partners Europa III	99	Investment Fund	2		100	100	100	1	100	Yes	1	n/a	nr	no
Italy	529900K9B0N5BT6948 47IT01820	2	AWP Contact Center Italia S.r.l.	10	Società a responsabilità limitata	2		100	100	100	1	100	Yes	1	small	nr	no
Italy	529900K9B0N5BT6948 47IT01830	2	APP Broker S.r.l.	99	Società a responsabilità limitata	2		100	100	100	1	100	Yes	10	small	nr	no
Italy	8156004C46398DF7A7 83	1	Investitori Italian Office Fund	99	Investment Fund	2		100	100	100	1	100	Yes	1	n/a	nr	no
Italy	529900MXTP1VJ4O2OI 37		A&A Centri Commerciali S.r.l.	99	Società a responsabilità limitata	2		50	50	50	2	50	Yes	10	big	nr	no
Italy	529900K9B0N5BT6948 47IT01990		Eolica Erchie S.r.l.	99	Società a responsabilità limitata	2		100	99	100	1	99	Yes	10	medium	nr	no

Appendix

Country	Identification code of the undertaking	Type of code of the ID of the undertaking	Legal name of the undertaking	Type of under- taking	Legal form	Category (mutual/ non- mutual)	Supervisory authority	% capital share	% used for the establishment of accounting consolidated accounts	% voting rights	Level of influence	Proportional share used for the Group solvency calculation	Inclusion in the scope of Group supervision [Yes/No]	Method used and under method 1, treatment of the undertaking	Size	Regulation status	Internal model used for Group reporting
C0010	C0020	C0030	C0040	C0050	C0060	C0070	C0080	C0180	C0190	C0200	C0220	C0230	C0240	C0260	Ad	ditional informati	on
Italy	529900K9B0N5BT6948 47IT02040	2	Allianz Private Equity Partners IV	99	Investment Fund	2		100	100	100	1	100	Yes	1	n/a	nr	no
Italy	529900K9B0N5BT6948 47IT02050	2	Fiumaranuova S.r.l.	99	Società a responsabilità limitata	2		50	50	50	2	50	Yes	10	big	nr	no
Italy	529900UGESEV6GHUN 018	1	Allianz S.p.A.	4	Società per azioni	2	Istituto per la Vigilanza sulle Assicurazioni	100	100	100	1	100	Yes	1	big	Sllr	yes
Italy	529900K9B0N5BT6948 47IT02070	2	Italian Shopping Centre Investment S.r.l.	99	Società a responsabilità limitata	2		50	50	50	2	50	Yes	10	medium	nr	no
Italy	529900K9B0N5BT6948 47IT02110	2	Investitori Real Estate Fund	99	Investment Fund	2		100	100	100	1	100	Yes	1	n/a	nr	no
Italy	529900K9B0N5BT6948 47IT02120	2	Residenze CYL S.p.A.	99	Società per azioni	2		33	33	33	2	33	Yes	10	big	nr	no
Italy	529900K9B0N5BT6948 47IT02160	2	Allianz Special Opportunities Alternative Fund	99	Investment Fund	2		100	99	100	1	99	Yes	1	n/a	nr	no
Italy	529900K9B0N5BT6948 47IT02350	2	Allianz Private Equity Partners V	99	Investment Fund	2		100	100	100	1	100	Yes	1	n/a	nr	no
Italy	529900K9B0N5BT6948 471T02370	2	Appia Investments S.r.l.	10	Società a responsabilità limitata	2		58	58	58	1	58	Yes	1	small	nr	no
Italy	529900K9B0N5BT6948 47IT02430	2	Kensington Fund	10	Investment Fund	2		100	100	100	1	100	Yes	1	big	nr	no
Italy	529900K9B0N5BT6948 471T02490	2	Allianz Italia 50 Special	99	Investment Fund	2		70	70	70	1	70	Yes	1	n/a	nr	no
Japan	529900K9B0N5BT6948 47JP00010	2	AWP Japan Co. Ltd.	10	Limited Company	2		100	100	100	1	100	Yes	1	small	nr	yes
Japan	5493005NRJTL4NX1VK 27	1	Allianz Fire and Marine Insurance Japan Ltd.	2	Limited Company	2	Financial Services Agency	100	100	100	1	0	Yes		medium	icor	no
Japan	529900K9B0N5BT6948 47JP00030	2	Euler Hermes Japan Services Ltd.	99	Limited Company	2		100	79	100	1	79	Yes	10	small	nr	no
Japan	353800NVWWGOB9JX QZ47	1	Allianz Global Investors Japan Co. Ltd.		Limited Company	2	Financial Services Agency	100	100	100	1	100	Yes	4	medium	OS	no
Japan	549300HRIYJIWUR34Y 94	1	Allianz Life Insurance Japan Ltd.	1	Limited Company	2	Financial Service Agency	100	100	100	1	0	Yes		medium	icor	no
Japan	35380057ACDIJMORSX 83	1	AWP Ticket Guard Small Amount & Short Term Insurance Co. Ltd.	2	Limited Company	2	Financial Services Agency	100	100	100	1	0	Yes	8	small	icor	no
Jersey	549300DXZMTQTRPSL M79	1	Quadgas Holdings Topco Limited	99	Private Limited Company	2		17	17	17	2	17	Yes	10	small	nr	no
Kenya	213800VM7LHD5QBPK 458	1	Allianz Insurance Company of Kenya Limited	2	Company Limited by	2	Insurance Regulatory Authority	100	100	100	1	0	Yes		small	icor	no
Laos	213800P6JHYFYEHGV7 41	1	Allianz General Laos Ltd.	2	Limited Company	2	Ministere des Finances	51	51	51	1	0	Yes		small	icor	no

Country	Identification code of the undertaking	Type of code of the ID of the undertaking	Legal name of the undertaking	Type of under- taking	Legal form	Category (mutual/ non- mutual)	Supervisory authority	% capital share	% used for the establishment of accounting consolidated accounts	% voting rights	Level of influence	Proportional share used for the Group solvency calculation	Inclusion in the scope of Group supervision [Yes/No]	Method used and under method 1, treatment of the undertaking	Size	Regulation status	Internal model used for Group reporting
C0010	C0020	C0030	C0040	C0050	C0060	C0070	C0080	C0180	C0190	C0200	C0220	C0230	C0240	C0260	Ado	ditional information)n
Lebanon	549300PO5O1Z7LWW ZF63	1	Allianz Mena Holding Bermuda Ltd.	10	Limited Company	2		100	100	100	1	100	Yes	1	medium	nr	yes
Lebanon	529900K9B0N5BT6948 47LB00040	2	Data Quest SAL		Société Anonyme Libanaise / Joint Stock Corporation	2		36	36	36	2	0	Yes	8	small	nr	no
Lebanon	529900K9B0N5BT6948 47LB00060	2	Société Nationale Foncière S.A.L.	10	Société Anonyme Libanaise / Joint Stock Corporation	2		66	66	66	1	0	Yes		medium	nr	no
Lebanon	529900K9B0N5BT6948 47LB00140	2	NEXtCARE Lebanon SAL	10	Société Anonyme Libanaise / Joint Stock Corporation	2		100	75	100	1	75	Yes	1	small	nr	no
Lebanon	549300XZQI3BUDVAX T40	1	Allianz SNA s.a.l.	4	Société Anonyme Libanaise / Joint Stock Corporation	2	Ministry of economy in Lebanon	100	100	100	1	0	Yes	8	medium	icor	no
Liechtenstein	5493005WW64PFITU7 G71	1	Allianz Risk Transfer AG	2	Aktiengesellschaft	2	Finanzmarktaufsicht Liechtenstein	100	100	100	1	100	Yes	1	small	SIIr	no
Luxembourg	529900K9B0N5BT6948 47FR17080	2	Allianz European Equity Dividend	99	Investment Fund	2		41	40	40	1	40	Yes	1	n/a	nr	no
Luxembourg	222100D2LWFA4RRVB B82	1	Rhea SA	2	Société Anonyme	2	Commissariat aux Assurances	100	100	100	1	100	Yes	1	small	SIIr	no
Luxembourg	5299008KOP6QNQ1W NH72	1	Allianz Life Luxembourg S.A.	1	Société Anonyme	2	Commissariat aux Assurances	100	100	100	1	100	Yes	1	medium	Sllr	no
Luxembourg	529900K9B0N5BT6948 47LU00050	2	AGF Benelux S.A.	10	Société Anonyme	2		100	100	100	1	100	Yes	1	small	nr	no
Luxembourg	222100ZUOUQNT920S U36	1	Euler Hermes Ré SA	3		2	Commissariat aux Assurances	100	79	100	1	79	Yes	1	medium	Sllr	yes
Luxembourg	529900ASH1OPT5G6G 193	1	Allianz Investments I Luxembourg S.à r.l.	10	Société à responsabilité limitée	2		100	100	100	1	100	Yes	1	small	nr	no
Luxembourg	529900K9B0N5BT6948 47LU00640	2	VertBois S.à r.l.	10	Société à responsabilité limitée	2		100	100	100	1	100	Yes	1	medium	nr	no
Luxembourg	529900AE1WSQ5GZXB F12	1	YAO NEWREP Investments S.A.	10	Société Anonyme	2		93	89	93	1	89	Yes	1	small	nr	no
Luxembourg	529900K9B0N5BT6948 47LU01220	2	IPE Tank and Rail Investment 1 S.C.A.	99	Other	2		49	49	49	2	49	Yes	10	small	nr	no
Luxembourg	5299007FSUGQCW1R8	1	Allianz Finance II Luxembourg S.à r.l.	10	Société à responsabilité limitée	2		100	100	100	1	100	Yes	1	big	nr	yes
Luxembourg	2221006QFUY6BTGSQ 144 529900K9B0N5BT6948	1	Allianz Investments III Luxembourg S.A. Allianz Investments II	10	Société Anonyme	2		100	100	100	1	100	Yes	1	big	nr	no
Luxembourg	529900K9B0N5B16948 47LU01640 529900K9B0N5BT6948	2	Luxembourg S.à r.l.	10	Société à	2		100	100	100	1	100	Yes	1	small	nr	no
Luxembourg	47LU01880	2	Allianz Digital Corporate Ventures S.à r.l.	10		2		100	100	100	1	100	Yes	1	medium	nr	no

Country	Identification code of the undertaking	Type of code of the ID of the undertaking	Legal name of the undertaking	Type of under- taking	Legal form	Category (mutual/ non- mutual)	Supervisory authority	% capital share	% used for the establishment of accounting consolidated accounts	% voting rights	Level of influence	Proportional share used for the Group solvency calculation	Inclusion in the scope of Group supervision [Yes/No]	Method used and under method 1, treatment of the undertaking	Size	Regulation status	Internal model used for Group reporting
C0010	C0020	C0030	C0040	C0050	C0060	C0070	C0080	C0180	C0190	C0200	C0220	C0230	C0240	C0260	Ad	ditional informat	tion
Luxembourg	529900K9B0N5BT6948 47LU02020	2	AZ Euro Investments II S.à r.l.	10	Société à responsabilité limitée	2		100	100	100	1	100	Yes	1	big	nr	no
Luxembourg	529900K9B0N5BT6948 47LU02110	2	PIMCO Global Advisors (Luxembourg) S.A.	15	Société Anonyme	2	Commission de Surveillance du Secteur Financier	100	96	100	1	96	Yes	4	small	OS	no
	529900K9B0N5BT6948		Allianz Société Financière		Société à												
Luxembourg	47LU02130 52990093ZNFUHOSM9	2	S.à r.l. Allianz Finance VII	10	responsabilité limitée	2		100	100	100	1	100	Yes	1	big	nr	no
Luxembourg	498	1	Luxembourg S.A.	10	Société Anonyme	2		100	100	100	1	100	Yes	1	big	nr	no
Luxembourg	529900K9B0N5BT6948 47LU02340	2	Allianz Finance VIII Luxembourg S.A.	10	Société Anonyme	2		100	100	100	1	100	Yes	1	big	nr	no
Luxembourg	222100R80LJ0KDQ8EC 35	1	AZ Euro Investments S.à r.l.	10	Société à responsabilité limitée	2		100	100	100	1	100	Yes	1	big	nr	no
Luxembourg	529900K9B0N5BT6948 47LU02630	2	Euler Hermes Luxembourg Holding S.à r.l.	10	Société à responsabilité limitée	2		100	79	100	1	79	Yes	1	big	nr	no
Luxembourg	529900K9B0N5BT6948 47LU02810	2	Allianz Hold Co Real Estate S.à r.l.	10	Société à responsabilité limitée	2		100	100	100	1	100	Yes	1	big	nr	no
Luxembourg	529900K9B0N5BT6948 47LU02870	2	Q207 S.C.S.	10	Société en commandite simple	2		94	94	94	1	94	Yes	1	medium	nr	no
Luxembourg	529900K9B0N5BT6948 47LU02880	2	Q 207 GP S.à r.l.	10	Société à responsabilité limitée	2		100	100	100	1	100	Yes	1	small	nr	no
Luxembourg	529900K9B0N5BT6948 47LU02890	2	Friederike MLP S.à r.l.	10	Société à responsabilité limitée	2		100	100	100	1	100	Yes	1	small	nr	no
Luxembourg	549300DBIWFT0RZO4 N52	1	Königinstrasse I S.à r.l.	10	Société à responsabilité limitée	2		100	100	100	1	100	Yes	1	small	nr	no
Luxembourg	529900PY7D6FGPYQP H76	1	Allianz Finance IV Luxembourg S.à r.l.	10	Société à responsabilité limitée	2		100	100	100	1	100	Yes	1	medium	nr	no
Luxembourg	529900K9B0N5BT6948 47LU03180	2	Allianz FinanzPlan 2055	99	Investment Fund	2		57	57	57	1	57	Yes	1	n/a	nr	no
Luxembourg	529900K9B0N5BT6948 47LU03270	2	Redoma S.à r.l.	10	Société à responsabilité limitée	2		100	100	100	1	100	Yes	1	medium	nr	no
Luxembourg	529900K9B0N5BT6948 47LU03310	2	Allianz Infrastructure Czech HoldCo I S.à r.l.	10	Société à responsabilité limitée	2		100	100	100	1	100	Yes	1	big	nr	no
Luxembourg	529900K9B0N5BT6948 47LU03320	2	Allianz Infrastructure Czech HoldCo II S.à r.l.	10	Société à responsabilité limitée	2		100	100	100	1	100	Yes	1	big	nr	no
Luxembourg	529900K9B0N5BT6948 47LU03390	2	Sirius S.A.	10	Société Anonyme	2		95	95	95	1	95	Yes	1	big	nr	no
Luxembourg	529900K9B0N5BT6948 47LU03560	2	European Outlet Mall Fund FCP-FIS	99	Investment Fund	2		26	26	26	2	26	Yes	10	n/a	nr	no
Luxembourg	529900K9B0N5BT6948 47LU03570	2	Allianz Infrastructure Luxembourg Holdco I S.A.	10	Société Anonyme	2		100	100	100	1	100	Yes	1	big	nr	no

Appendix

Country	Identification code of the undertaking	Type of code of the ID of the undertaking	Legal name of the undertaking	Type of under- taking	Legal form	Category (mutual/ non- mutual)	Supervisory authority	% capital share	% used for the establishment of accounting consolidated accounts	% voting rights	Level of influence	Proportional share used for the Group solvency calculation	Inclusion in the scope of Group supervision [Yes/No]	Method used and under method 1, treatment of the undertaking	Size	Regulation status	Internal model used for Group reporting
C0010	C0020	C0030	C0040	C0050	C0060	C0070	C0080	C0180	C0190	C0200	C0220	C0230	C0240	C0260	Add	litional informati	on
Luxembourg	529900K9B0N5BT6948 47LU03600	2	Allianz Infrastructure Luxembourg Holdco II S.A.	10	Société Anonyme	2		100	100	100	1	100	Yes	1	big	nr	no
Luxembourg	5299006228ACTH08JX 97	1	Allianz Infrastructure Luxembourg I S.à r.l.	10	Société à responsabilité limitée	2		100	100	100	1	100	Yes	1	big	nr	no
Luxembourg	529900K9B0N5BT6948 47LU03810	2	Allianz Euro Inflation-linked Bond	99	Investment Fund	2		50	50	50	1	50	Yes	1	n/a	nr	no
Luxembourg	529900K9B0N5BT6948 47LU03820	2	Allianz Euroland Equity SRI	99	Investment Fund	2		50	50	50	1	50	Yes	1	n/a	nr	no
Luxembourg	529900K9B0N5BT6948 47LU03950	2	Allianz Fund Investments S.A.	10	Société Anonyme	2		100	100	100	1	100	Yes	1	small	nr	no
Luxembourg	529900K9B0N5BT6948 47LU03960	2	Allianz Infrastructure Spain Holdco I S.à r.l.	10	Société à responsabilité limitée	2		100	100	100	1	100	Yes	1	medium	nr	no
Luxembourg	529900K9B0N5BT6948 47LU04070	2	Allianz Infrastructure Spain Holdco II S.à r.l.	10	Société à responsabilité limitée	2		100	100	100	1	100	Yes	1	medium	nr	no
Luxembourg	529900K9B0N5BT6948 47LU04160	2	Allianz Infrastructure Norway Holdco I S.à r.l.	10	Société à responsabilité limitée	2		100	100	100	1	100	Yes	1	big	nr	no
Luxembourg	529900K9B0N5BT6948 47LU04190	2	Caroline Berlin S.C.S.	10	Société en commandite simple	2		93	93	93	1	93	Yes	1	big	nr	no
Luxembourg	529900K9B0N5BT6948 47LU04250	2	PIMCO-World Bank Gemloc Fund	99	Investment Fund	2		100	100	100	1	100	Yes	4	n/a	nr	no
Luxembourg	529900K9B0N5BT6948 47LU04270	2	Allianz Euro Bond Strategy	99	Investment Fund	2		50	50	50	1	50	Yes	1	n/a	nr	no
Luxembourg	529900K9B0N5BT6948 47LU04310	2	Allianz Europe Conviction Equity	99	Investment Fund	2			99	99	1	99	Yes	1	n/a	nr	no
Luxembourg	529900K9B0N5BT6948 47LU04350	2	Allianz Global Emerging Markets Equity Dividend	99	Investment Fund	2		48	48	48	1	48	Yes	1	n/a	nr	no
Luxembourg	529900K9B0N5BT6948 47LU04370	2	PIMCO GP S.à r.l.	10	Société à responsabilité limitée	2		100	96	100	1	96	Yes	4	small	nr	no
Luxembourg	529900K9B0N5BT6948 47LU04410	2	Allianz EM Loans S.C.S.	10	Société en commandite simple	2		100	100	100	1	100	Yes	1	medium	nr	no
Luxembourg	549300LXHPOWTFUJ1 Q92	1	Climmolux Holding SA	10	Société Anonyme	2		100	100	100	1	100	Yes	1	medium	nr	no
Luxembourg	222100IKYJNQ1T2XFU 79	1	VGP European Logistics S.à r.l.	99	Société à responsabilité limitée	2		50	50	50	2	50	Yes	10	big	nr	no
Luxembourg	529900K9B0N5BT6948 47LU04530	2		99	Investment Fund	2		24	24	24	2	24	Yes	10	n/a	nr	no
Luxembourg	529900K9B0N5BT6948 47LU04540	2	Allianz Fund Investments 2 S.A. (Compartment)	10	Société Anonyme	2		100	100	100	1	100	Yes	1	small	nr	no
Luxembourg	529900K9B0N5BT6948 47LU04690	2	PIMCO GP II S.à r.l.	10	Société à responsabilité limitée	2		100	96	100	1	96	Yes	4	small	nr	no
Luxembourg	529900K9B0N5BT6948 47LU04750	2	IEELV GP S.à r.l.	10	Société à responsabilité limitée	2		100	100	100	1	100	Yes	4	small	nr	no

Country	Identification code of the undertaking	Type of code of the ID of the undertaking	Legal name of the undertaking	Type of under- taking	Legal form	Category (mutual/ non- mutual)	Supervisory authority	% capital share	% used for the establishment of accounting consolidated accounts	% voting rights	Level of influence	Proportional share used for the Group solvency calculation	Inclusion in the scope of Group supervision [Yes/No]	Method used and under method 1, treatment of the undertaking	Size	Regulation status	Internal model used for Group reporting
C0010	C0020	C0030	C0040	C0050	C0060	C0070	C0080	C0180	C0190	C0200	C0220	C0230	C0240	C0260	Ad	ditional informati	on
Luxembourg	549300SO8FOHM33Y9 L46	1	Allianz Strategy Select 50	99	Investment Fund	2		50	50	50	1	50	Yes	1	n/a	nr	no
Luxembourg	529900K9B0N5BT6948 47LU04830	2	The FIZZ Student Housing Fund S.C.S.	99	Société en commandite simple	2		50	50	50	2	50	Yes	10	small	nr	no
Luxembourg	529900K9B0N5BT6948 47LU04870	2	Allianz Green Bond	99	Investment Fund	2		89	89	89	1	89	Yes	1	n/a	nr	no
Luxembourg	529900K9B0N5BT6948 47LU04880	2	Allianz Short Duration Global Bond	99	Investment Fund	2		100	100	100	1	100	Yes	1	n/a	nr	no
Luxembourg	529900K9B0N5BT6948 47LU04910	2	Allianz Selection Fixed Income	99	Investment Fund	2		100	100	100	1	100	Yes	1	n/a	nr	no
Luxembourg	529900K9B0N5BT6948 47LU04920	2	Allianz Selection Alternative	99	Investment Fund	2		100	100	100	1	100	Yes	1	n/a	nr	no
Luxembourg	529900K9B0N5BT6948 47LU04940	2	Vanilla Capital Markets S.A.	10	Société Anonyme	2		100	100	100	1	100	Yes	1	small	nr	no
Luxem-bourg	529900K9B0N5BT6948 47LU04950	2	Redoma 2 S.A.	10	Société Anonyme	2		100	100	100	1	100	Yes	1	small	nr	no
Luxembourg	529900K9B0N5BT6948 47LU04990	2	Skyred Holding 6 S.à r.l.	10	Société à responsabilité limitée	2		100	100	100	1	100	Yes	1	small	nr	no
Luxembourg	529900K9B0N5BT6948 47LU05040	2	Allianz Volatility Strategy Fund	99	Investment Fund	2		42	42	42	1	42	Yes	1	n/a	nr	no
Luxembourg	529900K9B0N5BT6948 47LU05100	2	Allianz Presse Infra GP S.à r.l.	10	Société à responsabilité limitée	2		100	100	100	1	100	Yes	1	small	nr	no
Luxembourg	529900K9B0N5BT6948 47LU05120	2	Allianz Renewable Energy Fund III Lux GP S.à r.l.	10	Société à responsabilité limitée	2		100	100	100	1	100	Yes	4	small	nr	no
Luxembourg	529900K9B0N5BT6948 47LU05210	2	Allianz Presse Infra S.C.S.	10	Société en commandite simple	2		100	100	100	1	100	Yes	1	small	nr	no
Luxembourg	529900K9B0N5BT6948 47LU05250	2	Allianz Renewable Energy Fund III GP SCSp	10	Société en commandite simple	2		100	100	100	1	100	Yes	4	small	nr	no
Luxembourg	529900K9B0N5BT6948 47LU05280	2	Allianz Structured Alpha US Equity 250	99	Investment Fund	2		68	68	68	1	68	Yes	1	n/a	nr	no
Luxembourg	529900K9B0N5BT6948 47LU05310	2	Allianz Euro Core Infrastructure Debt GP S.à r.l.	10	Société à responsabilité limitée	2		100	100	100	1	100	Yes	4	small	nr	no
Luxembourg	529900K9B0N5BT6948 47LU05320	2	ERES APAC II (GP) S.à r.l.	99	Société à responsabilité limitée	2		30	30	30	2	30	Yes	10	n/a	nr	no
Luxembourg	529900K9B0N5BT6948 47LU05340	2	Allianz Global Aggregate Bond	99	Investment Fund	2		100	100	100	1	100	Yes	1	n/a	nr	no
Luxembourg	529900K9B0N5BT6948 47LU05350	2	Allianz Global Government Bond	99	Investment Fund	2		100	100	100	1	100	Yes	1	n/a	nr	no
Luxembourg	529900K9B0N5BT6948 47LU05360	2	Kohlenberg & Ruppert Premium Properties S.à r.l.	10	Société à responsabilité limitée	2		100	96	100	1	96	Yes	1	small	nr	no

Country	Identification code of the undertaking	Type of code of the ID of the undertaking	Legal name of the undertaking	Type of under- taking	Legal form	Category (mutual/ non- mutual)	Supervisory authority	% capital share	% used for the establishment of accounting consolidated accounts	% voting rights	Level of influence	Proportional share used for the Group solvency calculation	Inclusion in the scope of Group supervision [Yes/No]	Method used and under method 1, treatment of the undertaking	Size	Regulation status	Internal model used for Group reporting
C0010	C0020	C0030	C0040	C0050	C0060	C0070	C0080	C0180	C0190	C0200	C0220	C0230	C0240	C0260	Ad	ditional informat	ion
Luxembourg	529900K9B0N5BT6948 47LU05390	2	Allianz Leben Real Estate Holding I S.à r.l.	10	Société à responsabilité limitée	2		100	100	100	1	100	Yes	1	small	nr	no
Luxembourg	529900K9B0N5BT6948 47LU05400	2	Allianz Leben Real Estate Holding II S.à r.l.	10	Société à responsabilité limitée	2		100	100	100	1	100	Yes	1	small	nr	no
Luxembourg	529900K9B0N5BT6948 47LU05410	2	Allianz All China Equity	99	Investment Fund	2		46	46	46	1	46	Yes	1	n/a	nr	no
Luxembourg	529900K9B0N5BT6948 47LU05420	2	Allianz Infrastructure Luxembourg II S.A.	10	Société Anonyme	2		100	100	100	1	100	Yes	1	small	nr	no
Luxembourg	529900K9B0N5BT6948 47LU05430	2	Allianz Infrastructure Luxembourg Holdco III S.A.	10	Société Anonyme	2		100	100	100	1	100	Yes	1	small	nr	no
Luxembourg	529900K9B0N5BT6948 47LU05440	2	Allianz Infrastructure Luxembourg Holdco IV S.A.	10	Société Anonyme	2		100	100	100	1	100	Yes	1	small	nr	no
Luxembourg	529900K9B0N5BT6948 47LU05450	2		99	Société à responsabilité limitée	2		50	50	50	2	50	Yes	10	small	nr	no
Luxembourg	529900K9B0N5BT6948 47LU05460	2		99	Investment Fund	2		100	100	100	1	100	Yes	1	n/a	nr	no
Luxembourg	529900K9B0N5BT6948 47LU05470	2	Allianz IndexManagement Balance	99	Investment Fund	2		100	100	100	1	100	Yes	1	n/a	nr	no
Luxembourg	529900K9B0N5BT6948 47LU05480	2	Allianz IndexManagement Wachstum	99	Investment Fund	2		100	100	100	1	100	Yes	1	n/a	nr	no
Luxembourg	529900K9B0N5BT6948 47LU05490	2	Allianz IndexManagement Chance	99	Investment Fund	2		100	100	100	1	100	Yes	1	n/a	nr	no
Madagascar	213800ZEA6VDVG5UR D60	1	Allianz Madagascar Assurances SA	4	Stock Corporation	2	Commission Régionale de Contrôle des Assurances	100	100	100	1	0	Yes		small	icor	no
Malaysia	549300HV4GOIOIOKH O67	1	Allianz Malaysia Berhad p.l.c.	10	Limited Company	2		75	75	66	1	75	Yes	1	big	nr	yes
Malaysia	549300DVY17CGY1MO 613	1	Allianz Life Insurance Malaysia Berhad p.l.c.	1	Limited Company	2	Bank Negara Malaysia	100	75	100	1	0	Yes		big	icor	no
Malaysia	549300QQB6Z8WQXL 3J64	1	Allianz General Insurance Company (Malaysia) Berhad p.l.c.	2	Limited Company	2	Bank Negara Malaysia	100	75	100	1	0	Yes	8	big	icor	no
Malaysia	529900K9B0N5BT6948 47MY00110	2	AWP Services Sdn. Bhd.	10	Sendirian Berhad / Private Company Limited by Shares	2		100	100	100	1	100	Yes	1	small	nr	no
Mali	213800A6CVNKVRBO1 951	1	Allianz Mali Assurances SA	2	Stock Corporation	2	Commission Régionale de Contrôle des Assurances	77	77	77	1	0	Yes	8	small	icor	no
Mauritius	529900K9B0N5BT6948 47MU00030		AWP Indian Ocean LLC	10	Limited Company	2		100	100	100	1	100	Yes	1	small	nr	no
Mexico	529900K9B0N5BT6948 47MX00180		Allianz S.A. de C.V.	99	Sociedad Anonyme de Capital variable	2		100	100	100	1	0	Yes	8	small	nr	no
Mexico	529900K9B0N5BT6948 47MX00190		AWP Servicios Mexico S.A. de C.V.	10	Sociedad Anonima	2		100	100	100	1	100	Yes	1	small	nr	no
. 10/1100		L				-		100	100	100		100	100	1	Smart		

Country	Identification code of the undertaking	Type of code of the ID of the undertaking	Legal name of the undertaking	Type of under- taking	Legal form	Category (mutual/ non- mutual)	Supervisory authority	% capital share	% used for the establishment of accounting consolidated accounts	% voting rights	Level of influence	Proportional share used for the Group solvency calculation	Inclusion in the scope of Group supervision [Yes/No]	Method used and under method 1, treatment of the undertaking	Size	Regulation status	Internal model used for Group reporting
C0010	C0020	C0030	C0040	C0050	C0060	C0070	C0080	C0180	C0190	C0200	C0220	C0230	C0240	C0260	Ad	ditional information	on
Mexico	529900K9B0N5BT6948 47MX00200	2	AWP Mexico S.A. de C.V.	10	Sociedad Anonima	2		100	100	100	1	100	Yes	1	small	nr	no
Mexico	529900K9B0N5BT6948 47MX00220	2	Allianz Fóndika S.A. de C.V.	99	Sociedad Anonyme de Capital variable	2		27	27	27	2	0	Yes		small	nr	no
Mexico	549300I24TYYGCT38U9 8	1	Allianz México S.A. Compañía de Seguros	4	Sociedad Anonima	2	Comisión Nacional de Seguros y Fianzas	100	100	100	1	0	Yes		big	icor	no
Morocco	529900K9B0N5BT6948 47MA00030	2	Euler Hermes Acmar SA	2	Société Anonyme	2	Autorité de contrôle des assurances et de la prevo	55	44	55	1	0	Yes		medium	icor	no
Morocco	529900K9B0N5BT6948 47MA00070	2	Euler Hermes Acmar Services SARL	99	Société à Responsabilité Limitée	2		100	44	100	1	0	Yes		small	nr	no
Morocco	529900K9B0N5BT6948 47MA00080	2	Allianz Maroc S.A.	4	Société Anonyme	2	Autorité de contrôle des Assurances et de la prévo	99	99	99	1	0	Yes		medium	icor	no
Morocco	529900K9B0N5BT6948 47MA00090	2	Marofinac S.à r.l.	10	Société à Responsabilité Limitée	2		100	100	100	1	100	Yes	1	small	nr	yes
Netherlands	529900K9B0N5BT6948 47NL00030	2	Havelaar & van Stolk B.V.	99	Besloten Venootschap met beperkte Aanspakelijkheid	2		100	100	100	1	100	Yes	10	medium	nr	no
Netherlands	724500P01O2EB9B453 25	1	Allianz Nederland Groep N.V.	5	Naamloze Venootschap	2		100	100	100	1	100	Yes	1	big	nr	yes
Netherlands	7245004MMDFDONX3 5847	1	Allianz Nederland Levensverzekering N.V.	1	Naamloze Venootschap	2	De Nederlandsche Bank	100	100	100	1	100	Yes	1	big	SIIr	no
Netherlands	529900K9B0N5BT6948 47NL00220	2	Allianz Vermogen B.V.	99	Besloten Venootschap met beperkte Aanspakelijkheid	2		100	100	100	1	100	Yes	10	small	nr	no
Netherlands	724500YZOJBL4LZXRO 51	1	Beleggingsmaatschappij Willemsbruggen B.V.	10	Besloten Venootschap met beperkte Aanspakelijkheid	2		100	100	100	1	100	Yes	1	medium	nr	no
Netherlands	529900EO37QGS7QP0 F54	1	Allianz Europe Ltd.	5	Besloten Venootschap met beperkte Aanspakelijkheid	2		100	100	100	1	100	Yes	1	big	nr	yes
Netherlands	724500679Y7DRZZNU V33	1	AWP Services NL B.V.	10	Besloten Venootschap met beperkte Aanspakelijkheid	2		100	100	100	1	100	Yes	1	medium	nr	no
Netherlands	529900K9B0N5BT6948 47NL00480	2	Helviass Verzekeringen B.V.	99	Besloten Venootschap met beperkte Aanspakelijkheid	2		100	100	100	1	100	Yes	10	small	nr	no
Netherlands	529900C9NVPTCPDI1D 65	1	Allianz Finance II B.V.	10	Besloten Venootschap met beperkte Aanspakelijkheid	2		100	100	100	1	100	Yes	1	medium	nr	no
Netherlands	529900K9B0N5BT6948 47NL01340	2	Société Foncière Européenne B.V.	10	Besloten Venootschap met beperkte Aanspakelijkheid	2		100	100	100	1	100	Yes	1	big	nr	no

Country	Identification code of the undertaking	Type of code of the ID of the undertaking	Legal name of the undertaking	Type of under- taking	Legal form	Category (mutual/ non- mutual)	Supervisory authority	% capital share	% used for the establishment of accounting consolidated accounts	% voting rights	Level of	Proportional share used for the Group solvency calculation	Inclusion in the scope of Group supervision [Yes/No]	Method used and under method 1, treatment of the undertaking	Size	Regulation status	Internal model used for Group reporting
C0010	C0020	C0030	C0040	C0050	C0060	C0070	C0080	C0180	C0190	C0200	C0220	C0230	C0240	C0260	Ad	ditional informat	ion
Netherlands	529900K9B0N5BT6948 47NL01480	2	Allianz Europa Aandelen Fonds	99	Investment Fund	2		95	95	95	1	95	Yes	1	n/a	nr	no
Netherlands	529900K9B0N5BT6948 47NL01490	2	Allianz Pacific Aandelen Fonds	99	Investment Fund	2		95	95	95	1	95	Yes	1	n/a	nr	no
Netherlands	529900K9B0N5BT6948 47NL01500	2	Allianz Amerika Aandelen Fonds	99	Investment Fund	2		95	95	95	1	95	Yes	1	n/a	nr	no
Netherlands	529900K9B0N5BT6948 47NL01590	2	Allianz Combinatie Fonds	99	Investment Fund	2		94	94	94	1	94	Yes	1	n/a	nr	no
Netherlands	529900K9B0N5BT6948 47NL01720	2	Allianz Selectie Fonds	99	Investment Fund	2		100	100	100	1	100	Yes	1	n/a	nr	no
Netherlands	529900M8TVTTX7SHJT 45	1	Allianz Europa Obligatie Fonds	99	Investment Fund	2		91	91	91	1	91	Yes	1	n/a	nr	no
Netherlands	529900PVKWU48UKG OC87	1	Allianz Europe B.V.	5	Besloten Venootschap met beperkte Aanspakelijkheid	2		100	100	100	1	100	Yes	1	big	nr	yes
Netherlands	5299000TG8YATYNK8P 87	1	Allianz Finance III B.V.	10	Besloten Venootschap met beperkte Aanspakelijkheid	2		100	100	100	1	100	Yes	1	small	nr	no
Netherlands	529900K9B0N5BT6948 47NL01900	2	AZ Jupiter 4 B.V.	10	Besloten Venootschap met beperkte Aanspakelijkheid	2		100	100	100	1	100	Yes	1	medium	nr	no
Netherlands	529900K9B0N5BT6948 47NL01910	2	AZ Jupiter 10 B.V.	10	Besloten Venootschap met beperkte Aanspakelijkheid	2		100	100	100	1	100	Yes	1	big	nr	no
Netherlands	529900K9B0N5BT6948 47NL01960	2	Allianz Carbon Investments B.V.	99	Besloten Venootschap met beperkte Aanspakelijkheid	2		100	100	100	1	100	Yes	10	medium	nr	no
Netherlands	529900K9B0N5BT6948 47NL01970	2	Allianz South America Holding B.V.	10	Besloten Venootschap met beperkte Aanspakelijkheid	2		100	100	100	1	100	Yes	1	big	nr	yes
Netherlands	529900K9B0N5BT6948 47NL02020	2	AZ Jupiter 8 B.V.	10	Besloten Venootschap met beperkte Aanspakelijkheid	2		100	100	100	1	100	Yes	1	big	nr	no
Netherlands	529900K9B0N5BT6948 47NL02030	2	AZ Jupiter 9 B.V.	10	Besloten Venootschap met beperkte Aanspakelijkheid	2		100	100	100	1	100	Yes	1	big	nr	no
Netherlands	529900K9B0N5BT6948 47NL02110	2	Euler Hermes Services B.V.	99	Besloten Venootschap met beperkte Aanspakelijkheid	2		100	79	100	1	79	Yes	10	small	nr	no
Netherlands	529900K9B0N5BT6948 47NL02120	2	Allianz Technology B.V.	99	Besloten Venootschap met beperkte Aanspakelijkheid	2		100	100	100	1	100	Yes	10	small	nr	no
Netherlands	529900K9B0N5BT6948 47NL02130	2	Arges Investments I N.V.	10	Naamloze Venootschap	2		100	100	100	1	100	Yes	1	big	nr	no

Country	Identification code of the undertaking	Type of code of the ID of the undertaking	Legal name of the undertaking	Type of under- taking	Legal form	Category (mutual/ non- mutual)	Supervisory authority	% capital share	% used for the establishment of accounting consolidated accounts	% voting rights	Level of influence	Proportional share used for the Group solvency calculation	Inclusion in the scope of Group supervision [Yes/No]	Method used and under method 1, treatment of the undertaking	Size	Regulation status	Internal model used for Group reporting
C0010	C0020	C0030	C0040	C0050	C0060	C0070	C0080	C0180	C0190	C0200	C0220	C0230	C0240	C0260	Ad	ditional informati	on
Netherlands	529900K9B0N5BT6948 47NL02140	2	Arges Investments II N.V.	10	Naamloze Venootschap	2		100	100	100	1	100	Yes	1	big	nr	no
Netherlands	529900K9B0N5BT6948 47NL02210	2	Helios Silesia Holding B.V.	99	Besloten Venootschap met beperkte Aanspakelijkheid	2		45	45	45	2	45	Yes	10	medium	nr	no
Netherlands	529900K9B0N5BT6948 47NL02240	2	Allianz Groen Rente Fonds	99	Investment Fund	2		100	100	100	1	100	Yes	1	n/a	nr	no
Netherlands	529900K9B0N5BT6948 47NL02250	2	Allianz Defensief Mix Fonds	99	Investment Fund	2		100	100	100	1	100	Yes	1	n/a	nr	no
Netherlands	529900K9B0N5BT6948 47NL02260	2	Allianz Garantie Fonds 3%	99	Investment Fund	2		100	100	100	1	100	Yes	1	n/a	nr	no
Netherlands	529900K9B0N5BT6948 47NL02270	2	Allianz Offensief Mix Fonds	99	Investment Fund	2		100	100	100	1	100	Yes	1	n/a	nr	no
Netherlands	529900K9B0N5BT6948 47NL02280	2	Allianz Geldmarkt Fonds	99	Investment Fund	2		92	92	92	1	92	Yes	1	n/a	nr	no
Netherlands	529900K9B0N5BT6948 47NL02290	2	Allianz Garantie Fonds 4,75%	99	Investment Fund	2		100	100	100	1	100	Yes	1	n/a	nr	no
Netherlands	529900K9B0N5BT6948 47NL02300	2	Allianz Duurzaam Wereld Aandelen Fonds	99	Investment Fund	2		59	59	59	1	59	Yes	1	n/a	nr	no
Netherlands	529900K9B0N5BT6948 47NL02310	2	Allianz Garantiefonds 3,35%	99	Investment Fund	2		100	100	100	1	100	Yes	1	n/a	nr	no
Netherlands	529900K9B0N5BT6948 47NL02320	2	Allianz Garantiefonds 5%	99	Investment Fund	2		100	100	100	1	100	Yes	1	n/a	nr	no
Netherlands	529900K9B0N5BT6948 47NL02360	2	Allianz Technology International B.V.	10	Besloten Venootschap met beperkte Aanspakelijkheid	2		100	100	100	1	100	Yes	1	medium	nr	no
Netherlands	529900K9B0N5BT6948 47NL02370	2	Allianz Langlopend Obligatie Fonds	99	Investment Fund	2		100	100	100	1	100	Yes	1	n/a	nr	no
Netherlands	529900K9B0N5BT6948 47NL02400	2	AZOA C.V.	10	Commanditaire Vennootschap	2		100	100	100	1	100	Yes	1	small	nr	no
Netherlands	529900K9B0N5BT6948 47NL02410	2	Allianz Fund Administration and Management B.V.	99	Besloten Venootschap met beperkte Aanspakelijkheid	2		100	100	100	1	100	Yes	10	small	nr	no
Netherlands	529900K9B0N5BT6948 47NL02420	2	AGCS International Holding B.V.	5	Besloten Venootschap met beperkte Aanspakelijkheid	2		100	100	100	1	100	Yes	1	big	nr	yes
Netherlands	529900K9B0N5BT6948 47NL02430	2	AZ Jupiter 11 B.V.	10	Besloten Venootschap met beperkte Aanspakelijkheid	2		98	98	98	1	98	Yes	1	small	nr	no
Netherlands	529900K9B0N5BT6948 47US04460	2	Tihama Investments B.V.	99	Limited Liability Company	2		100	100	100	1	100	Yes	10	small	nr	no
New Zealand	529900K9B0N5BT6948 47NZ00010	2	Allianz New Zealand Limited	10	Limited Company	2		100	100	100	1	100	Yes	1	medium	nr	no

Country	Identification code of the undertaking	Type of code of the ID of the undertaking	Legal name of the undertaking	Type of under- taking	Legal form	Category (mutual/ non- mutual)	Supervisory authority	% capital share	% used for the establishment of accounting consolidated accounts	% voting rights	Level of	Proportional share used for the Group solvency calculation	Inclusion in the scope of Group supervision [Yes/No]	Method used and under method 1, treatment of the undertaking	Size	Regulation status	Internal model used for Group reporting
C0010	C0020	C0030	C0040	C0050	C0060	C0070	C0080	C0180	C0190	C0200	C0220	C0230	C0240	C0260	Ado	ditional informati	on
New Zealand	529900K9B0N5BT6948 47NZ00060	2	Euler Hermes New Zealand Limited	99	Limited Company	2		100	79	100	1	79	Yes	10	small	nr	no
New Zealand	529900K9B0N5BT6948 47NZ00070	2	Primacy Underwriting Management Limited	10	Limited Company	2		100	100	100	1	100	Yes	1	small	nr	no
New Zealand	529900K9B0N5BT6948 47NZ00080	2	AWP Services New Zealand Limited	10	Limited Company	2		100	100	100	1	100	Yes	1	small	nr	no
Norway	529900K9B0N5BT6948 47NO00040	2	Silex Gas Norway AS	10	Aksjeselskap	2		100	100	100	1	100	Yes	1	medium	nr	no
Norway	529900K9B0N5BT6948 47NO00050	2	Silex Gas Management AS	99	Aksjeselskap	2		100	100	100	1	100	Yes	10	small	nr	no
Norway	529900K9B0N5BT6948 47NO00070	2	Solveig Gas Holdco AS	99	Aksjeselskap	2		30	30	30	2	30	Yes	10	big	nr	no
Pakistan	529900K9B0N5BT6948 47PK00010	2	Allianz EFU Health Insurance Ltd.	2	Limited Company	2	Securities & Exchange Commission of Pakistan	49		49	2	0	Yes		medium	icor	no
Philippines	635400U6BA5THFP3YP 08	1	Allianz PNB Life Insurance Inc.	1	Limited Company	2	Komisyon ng Seguro	51	51	51	1	0	Yes		medium	icor	no
Poland	2594008JMBHNZZSM8 E18	1	TU Allianz Zycie Polska S.A.	1	Spólka akcyjna	2	Komisja Nadzoru Finansowego	100	100	100	1	100	Yes	1	big	SIIr	no
Poland	259400MDL4OD6BLVI B72	1	TU Allianz Polska S.A.	2	Spólka akcyjna	2	Komisja Nadzoru Finansowego	100	100	100	1	100	Yes	1	big	SIIr	no
Poland	2594005BC57785PNUX 25	1	AWP Polska Sp. z o.o.	10	Spólka z ograniczona odpowiedzialnoscia	2		100	100	100	1	100	Yes	1	small	nr	no
Poland	259400GYKYKIQO2AY 336	1	PTE Allianz Polska S.A.	9	Spólka akcyjna	2	Komisja Nadzoru Finansowego	100	100	100	1	100	Yes	4	medium	OS	no
Poland	529900K9B0N5BT6948 47PL00070	2	Allianz Polska Services Sp. z o.o.	99	Spólka z ograniczona odpowiedzialnoscia	2		100	100	100	1	100	Yes	10	medium	nr	no
Poland	259400UNFL1GUH63D E55	1	Towarzystwo Ubezpieczen Euler Hermes S.A.	2	Spólka akcyjna	2	Komisja Nadzoru Finansowego	100	79	100	1	79	Yes	1	medium	SIIr	no
Poland	259400D3F1EJJYRDQ0 46	1	TFI Allianz Polska S.A.	8	Spólka akcyjna	2	Komisja Nadzoru Finansowego	100	100	100	1	100	Yes	4	medium	OS	no
Poland	529900K9B0N5BT6948 47PL00260	2	Allianz Edukacja S.A.	99	Spólka akcyjna	2		100	100	100	1	100	Yes	10	small	nr	no
Poland	529900K9B0N5BT6948 47PL00340	2	Euler Hermes Collections Sp. z o.o.	99	Spólka z ograniczona odpowiedzialnoscia	2		100	79	100	1	79	Yes	10	medium	nr	no
Poland	529900K9B0N5BT6948 47PL00350	2	Euler Hermes, Mierzejewska- Kancelaria Prawna Sp.k	99	Spólka komandytowa	2		100	79	100	1	79	Yes	10	small	nr	no
Poland	259400NJO40T4PQT4I 27	1	Calobra Investments Sp. z o.o.	10	Spólka z ograniczona odpowiedzialnoscia	2		100	100	100	1	100	Yes	1	big	nr	no
Poland	259400ABLF2IY85ECG8 8	1	WFC Investments Sp. z o.o.	10	Spólka z ograniczona odpowiedzialnoscia	2		88	88	88	1	88	Yes	1	big	nr	no

Country	Identification code of the undertaking	Type of code of the ID of the undertaking	Legal name of the undertaking	Type of under- taking	Legal form	Category (mutual/ non- mutual)	Supervisory authority	% capital share	% used for the establishment of accounting consolidated accounts	% voting rights	Level of influence	Proportional share used for the Group solvency calculation	Inclusion in the scope of Group supervision [Yes/No]	Method used and under method 1, treatment of the undertaking	Size	Regulation status	Internal model used for Group reporting
C0010	C0020	C0030	C0040	C0050	C0060	C0070	C0080	C0180	C0190	C0200	C0220	C0230	C0240	C0260	Ado	litional informati	on
Poland	529900K9B0N5BT6948 47PL00440	2	Biuro Informacji Gospodarczej Euler Hermes S.A.	99	Spólka akcyjna	2		100	79	100	1	79	Yes	10	small	nr	no
Portugal	529900K9B0N5BT6948 47PT00030	2	AZWP Services Portugal Lda.	10	Sociedade por Quotas de Responsabilidade Limitada	2		100	100	100	1	100	Yes	1	small	nr	no
Portugal	529900LP62SEK9MXD B79	1	Companhia de Seguros Allianz Portugal S.A.	4	Sociedade Anónima	2	Autoridade de Supervisão de Seguros e Fundos de Pe	65	65	65	1	65	Yes	1	big	SIIr	no
Portugal	5299000X6LJCR7K03Z6 1	1	Allianz Sociedade Gestora de Fundos de Pensões S.A.	9	Sociedade Anónima	2	Autoridade de Supervisão de Seguros e Fundos de Pe	89	57	89	1	57	Yes	4	small	OS	no
Portugal	213800UN9ZM2TR34V B16	1	Companhia de Seguro de Créditos S.A.	2	Sociedade Anónima	2	Autoridade de Supervisão de Seguros e Fundos de Pe	50	40	50	2	40	Yes	3	medium	SIIr	no
Republic of the Congo	2138007ARLXM756BL8 12	1	Allianz Congo Assurances SA	2	Stock Corporation	2	Commission Régionale de Contrôle des Assurances	100	95	100	1	0	Yes	8	small	icor	no
Romania	529900K9B0N5BT6948 47RO00060	2	Asit Services S.R.L.	10	Societatea cu raspundere limitata	2		100	52	100	1	52	Yes	1	medium	nr	no
Romania	529900K9B0N5BT6948 47RO00070	2	Euler Hermes Services Romania S.R.L.	99	Societatea cu raspundere limitata	2		100	79	100	1	79	Yes	10	small	nr	no
Romania	213800EMXABRC8G7O 674	1	Allianz Tiriac Pensii Private Societate de administrare a fondurilor de pensii private S.A.	9	Other	2	Autoritatea de supraveghere financiara	100	52	100	1	52	Yes	4	medium	OS	no
Romania	529900XKNXM9MBH8 GS45	1	Allianz Tiriac Asigurari SA	4	Sociatatea pe actiuni	2	Autoritatea de supraveghere financiara	52	52	52	1	52	Yes	1	big	SIIr	no
Romania	529900K9B0N5BT6948 47RO00140	2	Delgaz Grid S.A.	99	Sociatatea pe actiuni	2		30	29	30	2	29	Yes	10	big	nr	no
Russian Federation	2534000YUUCLHEAR44 61	1	JSC Insurance Company Allianz	2	Akcionernoe Obscestvo	2	The Central Bank of the Russian Federation	100	100	100	1	0	Yes		big	icor	no
Russian Federation	253400479KCK8EEX2P 07	1	Allianz Life Insurance Company Ltd.	1	Limited Liability Company	2	The Central Bank of the Russian Federation	100	100	100	1	0	Yes		medium	icor	no
Russian Federation	529900K9B0N5BT6948 47RU00120	2	LLC "Risk Audit"	99	Limited Liability Company	2		100	100	100	1	0	Yes		small	nr	no
Russian Federation	529900K9B0N5BT6948 47RU00320	2	AWP RUS LLC	10	Obschestvo s Ogranichennoj Otvetstvennosťju / LLC	2		100	100	100	1	100	Yes	1	small	nr	no
Russian Federation	2534007R74ARZT06T4 19	1	Insurance CJSC "Medexpress"	2	Akcionernoe Obscestvo	2	The Central Bank of the Russian Federation	100	100	100	1	0	Yes		medium	icor	no
Russian Federation	529900K9B0N5BT6948 47RU00430	2	LLC "Medexpress-service"	99	Limited Liability Company	2		100	100	100	1	0	Yes	8	small	nr	no

Country	Identification code of the undertaking	Type of code of the ID of the undertaking	Legal name of the undertaking	Type of under- taking	Legal form	Category (mutual/ non- mutual)	Supervisory authority	% capital share	% used for the establishment of accounting consolidated accounts	% voting rights	Level of influence	Proportional share used for the Group solvency calculation	Inclusion in the scope of Group supervision [Yes/No]	Method used and under method 1, treatment of the undertaking	Size	Regulation status	Internal model used for Group reporting
C0010	C0020	C0030	C0040	C0050	C0060	C0070	C0080	C0180	C0190	C0200	C0220	C0230	C0240	C0260	Ad	ditional informati	on
Russian Federation	529900K9B0N5BT6948 47RU00570	2	000 Euler Hermes Credit Management	99	Obschestvo s Ogranichennoj Otvetstvennosťju / LLC	2		100	79	100	1	79	Yes	10	small	nr	no
Russian Federation	529900K9B0N5BT6948 47RU00590	2	LLC "Progress-Med"	99	Limited Liability Company	2		100	100	100	1	0	Yes	8	small	nr	no
Russian Federation	2534003UGJXRUYAHM 394	1	LLC "IC Euler Hermes Ru"	2	Limited Liability Company	2	Russian Federal Service for Insurance Supervision	100	79	100	1	0	Yes	8	medium	icor	no
Saudi Arabia	529900PYR67TISPKXL 45	1	Allianz Saudi Fransi Cooperative Insurance Company	4	Other	2	Saudi Arabian Monetary Agency	33	32	33	2	0	Yes		medium	icor	no
Saudi Arabia	529900K9B0N5BT6948 47SA00020	2	Saudi NEXtCARE LLC	10	Limited Liability Company	2		52	39	52	1	39	Yes	1	small	nr	no
Senegal	2138007V5IYMQJ24M X05	1	Allianz Sénégal Assurances Vie SA	1	Limited Company	2	Commission Régionale de Contrôle des Assurances	97	97	97	1	0	Yes		small	icor	no
Senegal	2138009THIIGCINTDD0		Allianz Sénégal Assurances SA		Limited Company	2	Commission Régionale de Contrôle des Assurances				1	0	Yes	8	small	icor	no
Senegal	529900K9B0N5BT6948 47SN00050		Office Sénégalais de Conseils en Assurance SARL		Other	2		100	83	100	1	0	Yes	8	small	nr	no
Senegal	529900K9B0N5BT6948 47SN00060		Etablissements J. Moneger SA	99	Other	2		100	86	100	1	0	Yes		small	nr	no
Singapore	549300JX6BNKEHZFQ E44	1	PIMCO Asia Pte Ltd.	8	Private Limited Company	2	Monetary Authority of Singapore	100	96	100	1	96	Yes	4	medium	OS	no
Singapore	213800SI5YL4MR6OM M76	1	Allianz Global Investors Singapore Ltd.	8	Private Limited Company	2	Monetary Authority of Singapore	100	100	100	1	100	Yes	4	medium	OS	no
Singapore	529900UD16SFBWEI72 98	1	AWP Services Singapore Pte. Ltd.	10	Private Limited Company	2		100	100	100	1	100	Yes	1	small	nr	no
Singapore	529900TR00UOR38YIA 65	1	Euler Hermes Singapore Services Pte. Ltd.	99	Private Limited Company	2		100	79	100	1	79	Yes	10	medium	nr	no
Singapore	549300HQ787MZMRQI F72	1	AIM Singapore Pte Ltd.	99	Private Limited Company	2		100	100	100	1	100	Yes	10	small	nr	no
Singapore	529900K9B0N5BT6948 47SG00350	2	Rogge Global Partners Asia Pte. Ltd.	8	Private Limited Company	2		100	100	100	1	100	Yes	4	small	OS	no
Singapore	529900K9B0N5BT6948 47SG00360	2	Allianz SGD Income Fund	99	Investment Fund	2		92	92	92	1	92	Yes	1	n/a	nr	no
Singapore	529900K9B0N5BT6948 47SG00380	2	VISION (III) Pte Ltd.	99	Private Limited Company	2		30	30	30	2	30	Yes	10	small	nr	no
Singapore	529900K9B0N5BT6948 47SG00400	2	Redwood Japan Logistics Fund II LP	99	Limited Partnership	2		24	24	24	2	24	Yes	10	n/a	nr	no
Slovakia	529900K9B0N5BT6948 47SK00210	2	Euler Hermes Services Slovensko s.r.o.	99	Spolecnost s rucením omezeným	2		100	79	100	1	79	Yes	10	small	nr	no

Country	Identification code of the undertaking	Type of code of the ID of the undertaking	Legal name of the undertaking	Type of under- taking	Legal form	Category (mutual/ non- mutual)	Supervisory authority	% capital share	% used for the establishment of accounting consolidated accounts	% voting rights	Level of	Proportional share used for the Group solvency calculation	Inclusion in the scope of Group supervision [Yes/No]	Method used and under method 1, treatment of the undertaking	Size	Regulation status	Internal model used for Group reporting
C0010	C0020	C0030	C0040	C0050	C0060	C0070	C0080	C0180	C0190	C0200	C0220	C0230	C0240	C0260	Ad	ditional informati	on
Slovakia	315700E4XHLQFBNVJ U62	1	Allianz-Slovenská DSS a.s.	9	Akciová spolecnost	2	Národná banka Slovenska	100	100	100	1	100	Yes	4	medium	05	no
Slovakia	097900BGCK00000391 08	1	Allianz business services s.r.o.	99	Spolecnost s rucením omezeným	2		100	100	100	1	100	Yes	10	small	nr	no
Slovakia	529900K9B0N5BT6948 47SK00340	2	Euromarkt Center d.o.o.	99	Spolecnost s rucením omezeným	2		50	50	50	2	50	Yes	10	medium	nr	no
Slovakia	315700200000000163 2	1	Allianz-Slovenská poisťovna a.s.	4	Akciová spolecnost	2	Národná banka Slovenska	100	100	100	1	100	Yes	1	big	Sllr	no
Slovakia	529900K9B0N5BT6948 47SK00360	2	Central Shopping Center a.s.	10	Akciová spolecnost	2		100	100	100	1	100	Yes	1	medium	nr	no
South Africa	529900K9B0N5BT6948 47ZA00120	2	Allianz Global Corporate & Specialty of Africa (Proprietary) Ltd.	10	Public Company limited by shares	2		100	100	100	1	100	Yes	1	medium	nr	yes
South Africa	37890017F571C426B15 8	1	Allianz Global Corporate & Specialty South Africa Ltd.	2	Public Company limited by shares	2	National Credit Regulator	100	100	100	1	0	Yes	8	medium	icor	no
South Africa	529900K9B0N5BT6948 47ZA00140	2	Euler Hermes Services South Africa Ltd.	99	Public Company limited by shares	2		100	79	100	1	79	Yes	10	small	nr	no
South Korea	529900K9B0N5BT6948 47KR00110	2	Euler Hermes Korea Non-life Broker Company Limited	99	Limited Company	2		100	79	100	1	79	Yes	10	small	nr	no
Spain	52990082KWJC71YLF3 43	1	Fénix Directo Compañía de Seguros y Reaseguros S.A.	2	Sociedad Anónima	2	Dirección General de Seguros y Fondos de Pensiones	100	100	100	1	100	Yes	1	medium	Sllr	no
Spain	529900K9B0N5BT6948 47ES00050	2	AWP Assistance Service España S.A.	10	Sociedad Anónima	2		100	100	100	1	100	Yes	1	small	nr	no
Spain	529900K5IMPN3IEME6 61	1	Allianz Popular Vida Compañía de Seguros y Reaseguros S.A.	1	Sociedad Anónima	2	Dirección General de Seguros y Fondos de Pensiones	100	60	100	1	60	Yes	1	big	Sllr	no
Spain	529900K9B0N5BT6948 47ES00180	2	Allianz Sociedad Anónima A.S. Agencia de Seguros	10	Sociedad Anónima	2		100	100	100	1	100	Yes	1	small	nr	no
Spain	549300EBGMHWVUL8 UL69	1	Allianz Popular Pensiones EGFP S.A.	9	Sociedad Anónima	2	Dirección General de Seguros y Fondos de Pensiones	100	60	100	1	60	Yes	4	medium	OS	no
Spain	549300PSDAB5620IEE1 6	1	Allianz Popular Asset Management SGIIC S.A.	8	Sociedad Anónima	2	Comisión Nacional del Mercado de Valores	100	60	100	1	60	Yes	4	medium	OS	no
Spain	529900K9B0N5BT6948 47ES00740	2	Neoasistencia Manoteras S.L.	10	Sociedad de Responsabilidad Limitada	2		100	100	100	1	100	Yes	1	small	nr	no
Spain	529900K9B0N5BT6948 47ES00750	2	Atenction Integral a la Dependencia S.L.	99	Sociedad de Responsabilidad Limitada	2		50	50	50	2	50	Yes	10	small	nr	no
Spain	529900K9B0N5BT6948 47ES00770	2	Allianz Popular S.L.	7	Sociedad de Responsabilidad Limitada	2		60	60	60	1	60	Yes	1	big	nr	yes

Appendix

Country	Identification code of the undertaking	Type of code of the ID of the undertaking	Legal name of the undertaking	Type of under- taking	Legal form	Category (mutual/ non- mutual)	Supervisory authority	% capital share	% used for the establishment of accounting consolidated accounts	% voting rights	Level of influence	Proportional share used for the Group solvency calculation	Inclusion in the scope of Group supervision [Yes/No]	Method used and under method 1, treatment of the undertaking	Size	Regulation status	Internal model used for Group reporting
C0010	C0020	C0030	C0040	C0050	C0060	C0070	C0080	C0180	C0190	C0200	C0220	C0230	C0240	C0260	Ado	ditional informat	on
Spain	959800LM5VB6ST5FT3 48	1	Solunion Compañía Internacional de Seguros y Reaseguros SA	2	Sociedad Anónima	2	Dirección General de Seguros y Fondos de Pensiones	50	40	50	2	40	Yes	3	big	Sllr	no
Spain	529900E0961XXFO5Z2 92	1	Allianz Compañía de Seguros y Reaseguros S.A.	4	Sociedad Anónima	2	Dirección General de Seguros y Fondos de Pensiones	100	100	100	1	100	Yes	1	big	SIIr	no
Spain	529900K9B0N5BT6948 47ES00870	2	Queenspoint S.L.	99	Sociedad de Responsabilidad Limitada	2		50	50	50	2	50	Yes	10	big	nr	no
Spain	529900VGY0TXJIYVBT 39	1	Allianz Technology S.L.	99	Sociedad de Responsabilidad Limitada	2		100	100	100	1	100	Yes	10	medium	nr	no
Sri Lanka	549300SLEP8AWDRM NW17	1	Allianz Insurance Lanka Limited	2	Limited Company	2	Insurance Board of Sri Lanka	100	100	100	1	0	Yes	8	medium	icor	no
Sri Lanka	549300PW0UOTOKNS VO97	1	Allianz Life Insurance Lanka Ltd.	1	Limited Company	2	Insurance Board of Sri Lanka	100	100	100	1	0	Yes		small	icor	no
Sweden	529900K9B0N5BT6948 47SE00150	2	Areim Fastigheter 2 AB	99	Privata Aktiebolag	2		23	23	23	2	23	Yes	10	medium	nr	no
Sweden	529900K9B0N5BT6948 47SE00160	2	Euler Hermes Service AB	99	Privata Aktiebolag	2		100	79	100	1		Yes	10	medium	nr	no
Sweden	743700PHMO4DJS4AD 072	1	NRF (Finland) AB	99	Privata Aktiebolag	2		50	50	50	2	50	Yes	10	big	nr	no
Sweden	549300OFE7C5ZWRN N116	1	Maevaara Vind 2 AB	99	Privata Aktiebolag	2		100	99	100	1	99	Yes	10	medium	nr	no
Sweden	549300D6DXPIOOEJIK 36	1	Maevaara Vind AB	99	Privata Aktiebolag	2		100	99	100	1	99	Yes	10	small	nr	no
Sweden	529900K9B0N5BT6948 47SE00210	2	Sättravallen Wind Power AB	99	Privata Aktiebolag	2		100	99	100	1	99	Yes	10	medium	nr	no
Sweden	529900K9B0N5BT6948 47SE00220	2	Järvsö Sörby Vindkraft AB	99	Privata Aktiebolag	2		100	99	100	1	99	Yes	10	medium	nr	no
Sweden	529900K9B0N5BT6948 47SE00240 529900K9B0N5BT6948	2	Brobacken Nät AB	99	Privata Aktiebolag	2		100	99	100	1	99	Yes	10	small	nr	no
Sweden	47SE00250 529900K9B0N5BT6948	2	Mombyasen Wind Farm AB	99	Privata Aktiebolag	2		100	99	100	1	99	Yes	10	small	nr	no
Sweden	47SE00260 529900K9B0N5BT6948	2	Areim Fastigheter 3 AB	99	Privata Aktiebolag	2		26	26	26	2	26	Yes	10	medium	nr	no
Sweden	47SE00270 529900HTG21VUCKUS	2	Milvik AB Allianz Suisse Versicherungs-	99	Aktiebolag	2	Eidgenössische	33	33	33	2	33	Yes	10	small	nr	no
Switzerland	U16	1	Allianz Suisse Versicherungs- Gesellschaft AG CAP Rechtsschutz-	2	Aktiengesellschaft	2	Finanzmarktaufsicht	100	100	100	1	100	Yes	1	big	icor	yes
Switzerland	529900JCO0G42Q4RX W52	1	Versicherungsgesellschaft	2	Aktiengesellschaft	2	Eidgenössische Finanzmarktaufsicht	100	100	100	1	100	Yes	1	medium	icor	no

Country	Identification code of the undertaking	Type of code of the ID of the undertaking	Legal name of the undertaking	Type of under- taking	Legal form	Category (mutual/ non- mutual)	Supervisory authority	% capital share	% used for the establishment of accounting consolidated accounts	% voting rights	Level of influence	Proportional share used for the Group solvency calculation	Inclusion in the scope of Group supervision [Yes/No]	Method used and under method 1, treatment of the undertaking	Size	Regulation status	Internal model used for Group reporting
C0010	C0020	C0030	C0040	C0050	C0060	C0070	C0080	C0180	C0190	C0200	C0220	C0230	C0240	C0260	Ad	ditional informat	on
Switzerland	529900J9ZH2YN87MPE 59	1	Allianz Suisse Lebensversicherungs- Gesellschaft AG	1	Aktiengesellschaft	2	Eidgenössische Finanzmarktaufsicht	100	100	100	1	100	Yes	1	big	icor	yes
Switzerland	529900K9B0N5BT6948 47CH00160	2	Allianz Suisse Immobilien AG	99	Aktiengesellschaft	2		100	100	100	1	100	Yes	10	small	nr	no
Switzerland	529900K9B0N5BT6948 47CH00180	2	Gesellschaft für Vorsorgeberatung AG	99	Aktiengesellschaft	2		100	100	100	1	100	Yes	10	small	nr	no
Switzerland	529900K9B0N5BT6948 47CH00220	2	Euler Hermes Services Schweiz AG	99	Aktiengesellschaft	2		100	79	100	1	79	Yes	10	medium	nr	no
Switzerland	529900K9B0N5BT6948 47CH00690	2	Quality 1 AG	99	Aktiengesellschaft	2		100	100	100	1	100	Yes	10	small	nr	no
Switzerland	5299006NV9SQA4XFT B22	1	Euler Hermes Reinsurance AG	3	Aktiengesellschaft	2	Eidgenössische Finanzmarktaufsicht	100	79	100	1	79	Yes	1	big	icor	yes
	529900K9B0N5BT6948																
Switzerland	47CH00980	2	Medi24 AG	10	Aktiengesellschaft	2		100	100	100	1	100	Yes	1	small	nr	no
Switzerland	529900K9B0N5BT6948 47CH01110	2	PIMCO (Schweiz) GmbH	8	Limited liability company	2	Swiss Financial Market Supervisory Authority	100	96	100	1	96	Yes	4	medium	05	no
Switzerland	529900K9B0N5BT6948 47CH01160	2	Allianz Technology AG	99	Aktiengesellschaft	2		100	100	100	1	100	Yes	10	medium	nr	no
Switzerland	529900K9B0N5BT6948 47CH01170	2	ELVIA elnvest AG	99	Aktiengesellschaft	2		100	100	100	1	100	Yes	10	small	nr	no
Switzerland	549300HHHNE56IHKY3 26	1	Allianz Global Investors Schweiz AG	8	Aktiengesellschaft	2	Eidgenössische Finanzmarktaufsicht	100	100	100	1	100	Yes	4	small	OS	no
Taiwan	549300VJFFSY2WDH3 287	1	Allianz Taiwan Life Insurance Co. Ltd.	1	Limited Company	2	Financial Supervisory Commission- Insurance Bureau	100	100	100	1	100	Yes	1	big	icor	no
Taiwan	5493000P8ESLON2JN P22	1	Allianz Global Investors Taiwan Ltd.	8	Limited Company	2	Financial Supervisory Commission	100	100	100	1	100	Yes	4	medium	05	no
Taiwan	529900K9B0N5BT6948 47TW00130	2	Euler Hermes Taiwan Services Limited	99	Limited Company	2		100	79	100	1	79	Yes	10	small	nr	no
Thailand	529900K9B0N5BT6948 47NL00660	2	BSMC (Thailand) Limited	10	Other	2		100	69	100	1	69	Yes	1	small	nr	yes
Thailand	213800V9BW918HBES H84	1	Allianz C.P. General Insurance Co. Ltd.	2	Limited Company	2	Office of Insurance Commission	100	77	100	1	0	Yes	8	medium	icor	no
Thailand	529900K9B0N5BT6948 47TH00090	2	AGA Services (Thailand) Co. Ltd.	10	Limited Company	2		98	82	98	1	82	Yes	1	small	nr	no
Thailand	5299000VHRS2VTQSY M59	1	Allianz Ayudhya Assurance Public Company Limited	1	Limited Company	2	Office of Insurance Commission	63	51	63	1	0	Yes	8	big	icor	no
Thailand	529900K9B0N5BT6948 47TH00150	2	CPRN Thailand Ltd.	10	Limited Company	2		100	69	100	1	69	Yes	1	medium	nr	yes
Thailand	529900K9B0N5BT6948 47TH00160	2	JCR Intertrade Ltd.	10	Limited Company	2		40	40	95	1	40	Yes	1	small	nr	yes

Country	Identification code of the undertaking	Type of code of the ID of the undertaking	Legal name of the undertaking	Type of under- taking	Legal form	Category (mutual/ non- mutual)	Supervisory authority	% capital share	% used for the establishment of accounting consolidated accounts	% voting rights	Level of influence	Proportional share used for the Group solvency calculation	Inclusion in the scope of Group supervision [Yes/No]	Method used and under method 1, treatment of the undertaking	Size	Regulation status	Internal model used for Group reporting
C0010	C0020	C0030	C0040	C0050	C0060	C0070	C0080	C0180	C0190	C0200	C0220	C0230	C0240	C0260	Ade	ditional informati	on
Thailand	529900K9B0N5BT6948 47TH00180	2	AGA Insurance Broker (Thailand) Co. Ltd.	10	Limited Company	2		100	82	100	1	82	Yes	1	small	nr	no
Thailand	529900K9B0N5BT6948 47TH00190	2	SOFE One Ltd.	10	Limited Company	2		100		100	1	69	Yes	1	small	nr	yes
Thailand	529900K9B0N5BT6948 47TH00200	2	SOFE Two Ltd.	10	Limited Company	2		100	69	100	1	69	Yes	1	small	nr	yes
Thailand	529900K9B0N5BT6948 47TH00210	2	Allianz Technology (Thailand) Co.,Ltd	99	Limited Company	2		100	100	100	1	100	Yes	10	medium	nr	no
Togo	2138001PRWAGS37ISA 11	1	Allianz Togo Assurances SA	2	Other	2	Commission Régionale de Contrôle des Assurances	98	98	98	1	0	Yes		small	icor	no
Tunisia	529900K9B0N5BT6948 47TN00030	2	NEXtCARE Tunisie LLC	10	Société á Responsabilité Limité	2		100	75	100	1	75	Yes	1	small	nr	no
Tunisia	529900K9B0N5BT6948 47TN00040	2	Euler Hermes Services Tunisia S.à r.l.	99	Société á Responsabilité Limité	2		100	44	100	1	0	Yes		small	nr	no
Turkey	529900K9B0N5BT6948 47TR00010	2	AGA Servis Hizmetleri A.S.	10	Anonim Sirket	2		97		97	1	97	Yes	1	small	nr	no
Turkey	7890006U2TVGMCPE3 F49	1	Allianz Sigorta A.S.	2	Anonim Sirket	2	Ministry of Finance of Turkey	96	96	96	1	96	Yes	1	big	icor	no
Turkey	789000FO6JJW530ANZ 83	1	Allianz Hayat ve Emeklilik A.S.	1	Anonim Sirket	2	Ministry of Finance of Turkey	89	89		1	89	Yes	1	medium	icor	no
Turkey	7890001UQ9RSXH9UQ 077	1	Magdeburger Sigorta A.S.	2	Anonim Sirket	2	Ministry of Finance of Turkey	100	95	100	1	0	Yes	8	small	icor	no
Turkey	529900SIE4S7C505KB3 8	1	Euler Hermes Risk Yönetimi A.S.	99	Anonim Sirket	2		100	79	100	1	0	Yes		small	nr	no
Turkey	789000X9VYT4J87PY7 60	1	Euler Hermes Sigorta A.S.	2	Anonim Sirket	2	Ministry of Finance of Turkey	100	79	100	1	0	Yes	8	medium	icor	no
Turkey	529900K9B0N5BT6948 47TR00130	2	AGA Sigorta Aracilik Hizmetleri LS	10	Limited Sirket	2		100	97	100	1	97	Yes	1	small	nr	no
Turkey	7890006STW44872PW Z62	1	Allianz Yasam ve Emeklilik A.S.	1	Anonim Sirket	2	Ministry of Finance of Turkey	80	77	80	1	77	Yes	1	big	icor	no
Turkey	529900K9B0N5BT6948 47TR00160	2	Beykoz Gayrimenkul Yatirim Insaat Turizm Sanayi ve Ticaret A.S.	10	Anonim Sirket	2		100	96	100	1	96	Yes	1	big	nr	no
Ukraine	529900K9B0N5BT6948 47RU00290	2	Allianz Ukraine LLC	2	Tovarystvo zObmezhenoju Bidpovidal'nistju	2	The National Commission for State Regulation of Fi	100	100	100	1	0	Yes	8	small	icor	no
Ukraine	529900K9B0N5BT6948 47RU00360	2	SLC "Allianz Life Ukraine"	1	Tovarystvo zObmezhenoju Bidpovidal'nistju	2	The National Commission for State Regulation of Fi	100	100	100	1	0	Yes	8	small	icor	no
United Arab Emirates	529900K9B0N5BT6948 47AE00050	2	Euler Hermes Services G.C.C. Limited	99	Limited Company	2		100	79	100	1	79	Yes	10	small	nr	no

Country	Identification code of the undertaking	Type of code of the ID of the undertaking	Legal name of the undertaking	Type of under- taking	Legal form	Category (mutual/ non- mutual)	Supervisory authority	% capital share	% used for the establishment of accounting consolidated accounts	% voting rights	Level of influence	Proportional share used for the Group solvency calculation	Inclusion in the scope of Group supervision [Yes/No]	Method used and under method 1, treatment of the undertaking	Size	Regulation status	Internal model used for Group reporting
C0010	C0020	C0030	C0040	C0050	C0060	C0070	C0080	C0180	C0190	C0200	C0220	C0230	C0240	C0260	Ad	ditional informati	on
United Arab Emirates	529900K9B0N5BT6948 47LB00150	2	NEXtCARE Claims Management LLC	10	Limited Liability Company	2		100	75	100	1	75	Yes	1	medium	nr	no
United Kingdom	529900K9B0N5BT6948 47FR01720	2	Allianz Services (UK) Limited	10	Private Limited Company	2		100	100	100	1	100	Yes	1	medium	nr	no
United Kingdom	213800HV8AGRPYB9C V68	1	AGF Holdings (UK) Limited	5	Private Limited Company	2		100	100	100	1	100	Yes	1	medium	nr	no
United Kingdom	213800WE3B9FEUEUZ S62	1	AGF Pension Trustees Ltd.	99	Private Limited Company	2		100	100	100	1	100	Yes	10	small	nr	no
United Kingdom	529900K9B0N5BT6948 47GB00160	2	AWP Assistance UK Ltd.	10	Private Limited Company	2		100	100	100	1	100	Yes	1	medium	nr	no
United Kingdom	213800UHGR8BPHS6R Q67	1	Allianz (UK) Limited	5	Private Limited Company	2		100	100	100	1	100	Yes	1	big	nr	yes
United Kingdom	213800RTX5OTITEGRN 53	1	British Reserve Insurance Co. Ltd.	2	Private Limited Company	2	Prudential Regulation Authority	100	100	100	1	100	Yes	1	medium	SIIr	no
United Kingdom	21380085YCS84NAV69 81	1	Three Pillars Business Solutions Limited	99	Private Limited Company	2		100	100	100	1	100	Yes	10	medium	nr	no
United Kingdom	213800J94FYVPARZPJ 51	1	Trafalgar Insurance Public Limited Company	2	Private Limited Company	2	Prudential Regulation Authority	100	100	100	1	100	Yes	1	medium	Sllr	no
United Kingdom	213800L7M9UC5STAN H88		Allianz Equity Investments		Private Limited Company	2		100	100	100	1	100	Yes	1	big	nr	no
United Kingdom	213800MMPMNKCVTR 4375	1	Allianz Pension Fund Trustees Ltd.	99	Private Limited Company	2		100	100	100	1	100	Yes	10	small	nr	no
United Kingdom	213800RCUHURMG5EF J51		Pet Plan Ltd.		Private Limited Company	2		100	100	100	1	100	Yes	10	big	nr	no
United Kingdom	213800QXY6G66CQVB 770		Allianz Insurance plc	2	Public Limited	2	Prudential Regulation Authority	100	100	100	1	100	Yes	1	big	Sllr	yes
United Kingdom	213800JTRBZGYXISRZ 85		The MI Group Limited	99	Private Limited Company	2		99	99	99	1	99	Yes	10	small	nr	no
United Kingdom	2138003D1V6K5PYO87 04	1	Allianz International Ltd.	99	Private Limited Company	2		100	100	100	1	100	Yes	10	small	nr	no
United Kingdom	529900K9B0N5BT6948 47GB00550	2	Allianz Northern Ireland Limited	99	Private Limited Company	2		100	100	100	1	100	Yes	10	small	nr	no
United Kingdom	549300GHCCJWKY72R 127	1	PIMCO Europe Ltd.		Private Limited Company	2	Financial Conduct Authority	100	96	100	1	96	Yes	4	big	05	no
United Kingdom	213800RNA78IJUC16I1 7	1	Allianz Management Services Limited	10	Private Limited Company	2		100	100	100	1	100	Yes	1	small	nr	yes
United Kingdom	529900K9B0N5BT6948 47GB02820		Allianz Marine (UK) Ltd.		Private Limited Company	2		100	100	100	1	100	Yes	1	medium	nr	no
United Kingdom	529900K9B0N5BT6948 47GB03000	2	Allianz Private Equity UK Holdings Limited	10	Private Limited Company	2		100	100	100	1	100	Yes	1	small	nr	yes
United Kingdom	529900K9B0N5BT6948 47GB03170	2	Allianz Specialised Investments Limited	99	Private Limited Company	2		100	100	100	1	100	Yes	10	small	nr	no

Country	Identification code of the undertaking	Type of code of the ID of the undertaking	Legal name of the undertaking	Type of under- taking	Legal form	Category (mutual/ non- mutual)	Supervisory authority	% capital share	% used for the establishment of accounting consolidated accounts	% voting rights	Level of influence	Proportional share used for the Group solvency calculation	Inclusion in the scope of Group supervision [Yes/No]	Method used and under method 1, treatment of the undertaking	Size	Regulation status	Internal model used for Group reporting
C0010	C0020	C0030	C0040	C0050	C0060	C0070	C0080	C0180	C0190	C0200	C0220	C0230	C0240	C0260	Add	ditional informat	ion
United Kingdom	529900K9B0N5BT6948 47GB03430	2	Allianz Risk Transfer (UK) Limited	99	Private Limited Company	2		100	100	100	1	100	Yes	10	small	nr	no
United Kingdom	2138002DP8WVDVTXR 548	1	Allianz Business Services Limited	99	Private Limited Company	2		100	100	100	1	100	Yes	10	small	nr	no
United Kingdom	21380039ET3UD11RBS 65	1	Allianz Holdings plc	5	Public Limited Company	2		100	100	100	1	100	Yes	1	big	nr	yes
United Kingdom	213800GEVVCUAFNVE T58	1	Allianz Engineering Inspection Services Limited	10	Private Limited Company	2		100	100	100	1	100	Yes	1	medium	nr	no
United Kingdom	213800ZXNHYS9YGMS 961	1	Home & Legacy Insurance Services Limited	10	Private Limited Company	2		100	100	100	1	100	Yes	1	medium	nr	no
United Kingdom	529900K9B0N5BT6948 47GB04460	2	Delta Technical Services Ltd.	10	Private Limited Company	2		100	100	100	1	100	Yes	1	medium	nr	no
United Kingdom	529900K9B0N5BT6948 47GB04860	2	UK Outlet Mall Partnership LP	99	Limited Partnership (obsolete)	2		20	19	19	2	19	Yes	10	big	nr	no
United Kingdom	529900K9B0N5BT6948 47GB04910	2	Allianz Renewable Energy Fund Management 1 Ltd.	99	Private Limited Company	2		100	100	100	1	100	Yes	10	small	nr	no
United Kingdom	529900K9B0N5BT6948 47GB04930	2	Allianz Renewable Energy Partners IV Limited	99	Private Limited Company	2		99	99	99	1	99	Yes	10	big	nr	no
United Kingdom	529900K9B0N5BT6948 47GB05030	2	Allianz Renewable Energy Partners V plc.	10	Public Limited Company	2		100	100	100	1	100	Yes	1	big	nr	no
United Kingdom	529900K9B0N5BT6948 47GB05090	2	Allianz Renewable Energy Partners III LP	99	Limited Partnership	2		99	99	99	1	99	Yes	10	big	nr	no
United Kingdom	529900YFJCLKSS39VM 62	1	Euler Hermes Services UK Limited	99	Private Limited Company	2		100	79	100	1	79	Yes	10	small	nr	no
United Kingdom	529900K9B0N5BT6948 47GB05260	2	Allianz Renewable Energy Partners I LP	99	Limited Partnership	2		100	100	100	1	100	Yes	10	big	nr	no
United Kingdom	529900K9B0N5BT6948 47GB05270	2	Allianz Renewable Energy Partners II Limited	99	Private Limited Company	2		100	100	100	1	100	Yes	10	big	nr	no
United Kingdom	529900K9B0N5BT6948 47GB05340	2	Allianz UK Infrastructure Debt GP Limited	10	Public Limited Company	2		100	100	100	1	100	Yes	4	small	nr	no
United Kingdom	529900K9B0N5BT6948 47GB05350	2	Porterbrook Holdings I Limited	99	Private Limited Company	2		30	30	30	2	30	Yes	10	big	nr	no
United Kingdom	529900K9B0N5BT6948 47GB05370	2	Corn Investment Ltd.	10	Private Limited Company	2		100	100	100	1	100	Yes	1	small	nr	no
United Kingdom	213800UKLJ4OWNE65 Y83	1	Allianz Properties Limited	10	Private Limited Company	2		100	100	100	1	100	Yes	1	big	nr	no
United Kingdom	529900K9B0N5BT6948 47GB05420	2	RMPA Holdings Limited	99	Private Limited Company	2		56	56	56	2	56	Yes	10	small	nr	no
United Kingdom	529900K9B0N5BT6948 47GB05440	2	Allianz Renewable Energy Partners VI Limited	99	Private Limited Company	2		100	100	100	1	100	Yes	10	big	nr	no
United Kingdom	529900K9B0N5BT6948 47GB05550	2	Bazalgette Equity Ltd.	99	Private Limited Company	2		34	34	25	2	34	Yes	10	big	nr	no

Country	Identification code of the undertaking	Type of code of the ID of the undertaking	Legal name of the undertaking	Type of under- taking	Legal form	Category (mutual/ non- mutual)	Supervisory authority	% capital share	% used for the establishment of accounting consolidated accounts	% voting rights	Level of influence	Proportional share used for the Group solvency calculation	Inclusion in the scope of Group supervision [Yes/No]	Method used and under method 1, treatment of the undertaking	Size	Regulation status	Internal model used for Group reporting
C0010	C0020	C0030	C0040	C0050	C0060	C0070	C0080	C0180	C0190	C0200	C0220	C0230	C0240	C0260	Add	ditional informati	on
United Kingdom	529900K9B0N5BT6948 47GB05560	2	Allianz Renewable Energy Partners VIII Limited	10	Private Limited Company	2		100	100	100	1	100	Yes	1	big	nr	no
United Kingdom	529900K9B0N5BT6948 47GB05640	2	Allianz Renewable Energy Partners VII LP	99	Limited Partnership	2		100	100	100	1	100	Yes	10	small	nr	no
United Kingdom	549300BO1K8100L0QX 23	1	Rogge Alternative Investment Company Ltd.	15	Private Limited Company	2		100	100	100	1	100	Yes	4	small	05	no
United Kingdom	549300EDNCDDGAQU T860	1	Tokio Marine Rogge Asset Management Ltd.		Private Limited Company	2		50	50	50	2	50	Yes	4	small	05	no
United Kingdom	529900K9B0N5BT6948 47GB05760	2	Daiwater Investment Limited	99	Private Limited Company	2		37	37	34	2	37	Yes	10	small	nr	no
United Kingdom	529900K9B0N5BT6948 47GB05770	2	Allianz UK Infrastructure Debt GP 2 Limited	10	Private Limited Company	2		100	100	100	1	100	Yes	4	small	nr	no
United Kingdom	21380092XCNGK4CL2 M64	1	Vet Envoy Limited	99	Private Limited Company	2		100	100	100	1	100	Yes	10	small	nr	no
United Kingdom	529900CKRZ0TEMVC8 C75	1	Allianz Global AC Equity Insights Fund	99	Investment Fund	2		89		89	1	89	Yes	1	n/a	nr	no
United Kingdom	529900K9B0N5BT6948 47GB05800	2	Liverpool Victoria General Insurance Group Limited	5	Private Limited Company	2		49	49	49	2	49	Yes	3	big	nr	no
United Kingdom	529900K9B0N5BT6948 47GB05820	2	Allianz Global Investors Holdings Ltd	8	Private Limited Company	2		100	100	100	1	100	Yes	4	small	OS	no
USA	61CF7K34JWL1YFRK5 K35	1	Allianz Global Risks US Insurance Company Corp.	2	Corporation	2	Illinois Department of Insurance	100	100	100	1	100	Yes	1	big	icor	yes
USA	5493007EWYVGY8V47 255	1	AZOA Services Corporation	10	Corporation	2		100	100	100	1	100	Yes	1	medium	nr	no
USA	5493005VGZNHB8BK4 N72	1	Allianz Underwriters Insurance Company Corp.	2	Corporation	2	Illinois Department of Insurance	100	100	100	1	100	Yes	1	medium	icor	yes
USA	CR3TN27MQO0KEN1R GZ54	1	Allianz Life Insurance Company of New York	1	Corporation	2	New York State Department of Financial Services	100	100	100	1	100	Yes	7	big	icor	no
USA	X03S5CZSJNFLUBTNE8 49	1	Jefferson Insurance Company Corp.	2	Corporation	2	New York Department of Financial Services	100	100	100	1	100	Yes	1	medium	icor	no
USA	DKBD555YIJCQ30PMH F22	1	Allianz Life Insurance Company of North America	1	Corporation	2	Commerce Department of the State of Minnesota	100	100	100	1	100	Yes	7	big	icor	no
USA	529900K9B0N5BT6948 47US00110	2	Allianz Risk Consultants Inc.	10	Corporation	2		100	100	100	1	100	Yes	1	small	nr	no
USA	529900K9B0N5BT6948 47US00130	2	Allianz Life Financial Services LLC	10	Limited Liability Company	2		100	100	100	1	100	Yes	7	medium	nr	no
USA	529900K9B0N5BT6948 47US00190	2	Allianz Individual Insurance Group LLC	10	Limited Liability Company	2		100	100	100	1	100	Yes	7	big	nr	no
USA	529900K9B0N5BT6948 47US00200	2	AZL PF Investments Inc.	10	Corporation	2		100	100	100	1	100	Yes	7	big	nr	no

Country	Identification code of the undertaking	Type of code of the ID of the undertaking	Legal name of the undertaking	Type of under- taking	Legal form	Category (mutual/ non- mutual)	Supervisory authority	% capital share	% used for the establishment of accounting consolidated accounts	% voting rights	Level of influence	Proportional share used for the Group solvency calculation	Inclusion in the scope of Group supervision [Yes/No]	Method used and under method 1, treatment of the undertaking	Size	Regulation status	Internal model used for Group reporting
C0010	C0020	C0030	C0040	C0050	C0060	C0070	C0080	C0180	C0190	C0200	C0220	C0230	C0240	C0260	Ado	ditional informat	on
USA	529900K9B0N5BT6948 47US00240	2	Allianz of America Inc.	10	Corporation	2		100	100	100	1	100	Yes	1	big	nr	yes
USA	529900MZO2VQ5616L 328	1	Euler Hermes North America Insurance Company Inc.	2	Corporation	2	Maryland Insurance Agency for United States	100	79	100	1	79	Yes	1	big	icor	yes
USA	529900K9B0N5BT6948 47US00270	2	Euler Hermes Services North America LLC	10	Limited Liability Company	2		100	79	100	1	79	Yes	1	medium	nr	no
USA	549300MJDPMC7HPTB X05	1	Fireman's Fund Indemnity Corporation	2	Corporation	2	New Jersey Department of Insurance	100	100	100	1	100	Yes	1	medium	icor	yes
USA	529900K9B0N5BT6948 47US00350	2	Fireman's Fund Financial Services LLC	10	Limited Liability Company	2		100	100	100	1	100	Yes	1	small	nr	no
USA	549300LWU0NVLTDF8 786	1	National Surety Corporation	2	Corporation	2	Illinois Department of Insurance	100	100	100	1	100	Yes	1	medium	icor	yes
USA	5493009PNAH6ONI2H 767	1	The American Insurance Company Corp.	2	Corporation	2	Ohio Department of Insurance	100	100	100	1	100	Yes	1	medium	icor	yes
USA	549300TE1FFK7EDNW S61	1	Interstate Fire & Casualty Company	2	Corporation	2	Illinois Department of Insurance	100	100	100	1	100	Yes	1	medium	icor	yes
USA	549300KD06L10PWZIU 69	1	Chicago Insurance Company Corp.	2	Corporation	2	Illinois Department of Insurance	100	100	100	1	100	Yes	1	medium	icor	yes
USA	549300L2PWCTZNJPSI 09	1	American Automobile Insurance Company Corp.	2	Corporation	2	Missouri Department of Insurance	100	100	100	1	100	Yes	1	medium	icor	yes
USA	5493002G05NTJT3UJW 12	1	Associated Indemnity Corporation	2	Corporation	2	California Department of Insurance	100	100	100	1	100	Yes	1	medium	icor	yes
USA	5493006LPT4UXYYQ1P 77	1	Fireman's Fund Insurance Company of Hawaii Inc.	2	Corporation	2	Hawaii Department of Insurance	100	100	100	1	100	Yes	1	medium	icor	yes
USA	529900K9B0N5BT6948 47US00700	2	Wm. H McGee & Co. Inc.	10	Corporation	2		100	100	100	1	100	Yes	1	small	nr	no
USA	0JJ27TIZIU2LZJ1JYM80	1	Fireman's Fund Insurance Company Corp.	2	Corporation	2	California Department of Insurance	100	100	100	1	100	Yes	1	big	icor	yes
USA	529900K9B0N5BT6948 47US00840	2	Ann Arbor Annuity Exchange Inc.	10	Corporation	2		100	100	100	1	100	Yes	7	medium	nr	no
USA	549300SC8ZD5MU1TC 314	1	Allianz Risk Transfer Inc.	10	Corporation	2		100	100	100	1	100	Yes	1	medium	nr	yes
USA	529900K9B0N5BT6948 47US00930	2	Euler Hermes Excess North America LLC	10	Limited Liability Company	2		100	79	100	1	79	Yes	1	small	nr	no
USA	529900K9B0N5BT6948 47US01050	2	PIMCO Global Advisors (Resources) LLC	8	Limited Liability Company	2		100	96	100	1	96	Yes	4	small	05	no
USA	529900K9B0N5BT6948 47US01060	2	PIMCO Global Advisors LLC	8	Limited Liability Company	2		100	96	100	1	96	Yes	4	big	OS	no
USA	549300SP22LYR965RW 31	1	Allianz Global Investors Distributors LLC	8	Limited Liability Company	2	Financial Industry Regulatory Authority	100	100	100	1	100	Yes	4	medium	OS	no
USA	529900K9B0N5BT6948 47US01180	2	StocksPLUS Management Inc.	10	Corporation	2		100	96	100	1	96	Yes	4	small	nr	no

Country	Identification code of the undertaking	Type of code of the ID of the undertaking	Legal name of the undertaking	Type of under- taking	Legal form	Category (mutual/ non- mutual)	Supervisory authority	% capital share	% used for the establishment of accounting consolidated accounts	% voting rights	Level of influence	Proportional share used for the Group solvency calculation	Inclusion in the scope of Group supervision [Yes/No]	Method used and under method 1, treatment of the undertaking	Size	Regulation status	Internal model used for Group reporting
C0010	C0020	C0030	C0040	C0050	C0060	C0070	C0080	C0180	C0190	C0200	C0220	C0230	C0240	C0260	Ad	ditional informati	on
USA	549300KGPYQZXGMY YN38	1	Pacific Investment Management Company LLC	8	Limited Liability Company	2	U.S. Securities and Exchange Commission	96	96	96	1	96	Yes	4	big	OS	no
USA	549300N3PGSSX2VM0 205	1	Allianz Asset Management of America L.P.		Limited Partnership	2		100	100	100	1	100	Yes	4	big	05	no
USA	529900K9B0N5BT6948 47US01360	2	AWP USA Inc.	10	Corporation	2		100	100	100	1	100	Yes	1	medium	nr	no
USA	3S4XSTHSUETGJWUU M780	1	PIMCO Investments LLC		Limited Liability Company	2	Financial Industry Regulatory Authority	100	96	100	1	96	Yes	4	medium	05	no
USA	549300H47NU55TTUW M60	1	Fusion Company Inc.	99	Corporation	2		100	100	100	1	100	Yes	10	medium	nr	no
USA	549300XUTL4B8IUPJ53 3	1	AGA Service Company Corp.	10	Corporation	2		100	100	100	1	100	Yes	1	medium	nr	no
USA	V6XMZ2UOA6YPNW3 SGL27	1	Allianz Annuity Company of Missouri	1	Corporation	2	Department of Insurance, Financial Institutions, a	100	100	100	1	100	Yes	7	small	icor	no
USA	549300N7SPGY7D0EV A06	1	Allianz Investment Management LLC		Limited Liability Company	2	United States Securities and Exchange Commission	100	100	100	1	100	Yes	7	medium	OS	no
USA	549300SXSMIWPO7LS V75	1	Allianz Asset Management of America LLC	8	Limited Liability Company	2		100	100	100	1	100	Yes	4	big	05	no
USA	549300QJHGSKBIX1VE 40	1	Allianz Global Investors U.S. LLC		Limited Liability Company	2	U.S. Securities and Exchange Commission	100	100	100	1	100	Yes	4	medium	OS	no
USA	549300PK5BX4Z331V2 81	1	Allianz Global Investors U.S. Holdings LLC		Limited Liability Company	2		100	100	100	1	100	Yes	4	big	OS	no
USA	549300LX561OW737I4 85	1	Allianz Finance Corporation	10	Corporation	2		100	100	100	1	100	Yes	1	small	nr	no
USA	529900K9B0N5BT6948 47US02770	2	AZ Vers US Private REIT GP LLC	10	Limited Liability Company	2		100	100	100	1	100	Yes	1	small	nr	no
USA	529900K9B0N5BT6948 47US02780	2	AZ Vers US Private REIT LP	10	Limited Partnership	2		100	100	100	1	100	Yes	1	medium	nr	no
USA	529900K9B0N5BT6948 47US02790	2	APKV US Private REIT GP LLC	10	Limited Liability Company	2		100	100	100	1	100	Yes	1	small	nr	no
USA	529900K9B0N5BT6948 47US02800	2	APKV US Private REIT LP	10	Limited Partnership	2		100	100	100	1	100	Yes	1	big	nr	no
USA	529900K9B0N5BT6948 47US02810	2	Douglas Emmett Partnership X LP	99	Limited Partnership	2		29	29	29	2	29	Yes	10	medium	nr	no
USA	529900K9B0N5BT6948 47US02860	2	Archstone Multifamily Partners AC JV LP	99	Limited Partnership	2		40	40	40	2	40	Yes	10	medium	nr	no
USA	529900K9B0N5BT6948 47US02990	2	American Financial Marketing Inc.	10	Corporation	2		100	100	100	1	100	Yes	7	medium	nr	no
USA	529900K9B0N5BT6948 47US03000	2	The Annuity Store Financial & Insurance Services LLC	10	Limited Liability Company	2		100	100	100	1	100	Yes	7	medium	nr	no
USA	529900K9B0N5BT6948 47US03220	2	GamePlan Financial Marketing LLC	10	Limited Liability Company	2		100	100	100	1	100	Yes	7	big	nr	no

Country	Identification code of the undertaking	Type of code of the ID of the undertaking	Legal name of the undertaking	Type of under- taking	Legal form	Category (mutual/ non- mutual)	Supervisory authority	% capital share	% used for the establishment of accounting consolidated accounts	% voting rights	Level of influence	Proportional share used for the Group solvency calculation	Inclusion in the scope of Group supervision [Yes/No]	Method used and under method 1, treatment of the undertaking	Size	Regulation status	Internal model used for Group reporting
C0010	C0020	C0030	C0040	C0050	C0060	C0070	C0080	C0180	C0190	C0200	C0220	C0230	C0240	C0260	Ade	ditional informat	ion
USA	529900K9B0N5BT6948 47US03290	2	Allianz Asset Management of America Holdings Inc.	8	Corporation	2		100	100	100	1	100	Yes	4	small	05	no
USA	529900K9B0N5BT6948 47US03300	2	Allianz Capital Partners of America Inc.	99	Corporation	2		100	100	100	1	100	Yes	10	small	nr	no
USA	529900K9B0N5BT6948 47US03730	2	Knightsbridge Allianz LP	99	Limited Partnership	2		100	100	100	1	100	Yes	10	n/a	nr	no
USA	529900K9B0N5BT6948 47US04160	2	PIMCO Global Holdings LLC		Limited Liability Company	2		100	96	100	1	96	Yes	4	medium	OS	no
USA	529900K9B0N5BT6948 47US04690	2	Questar Capital Corporation	10	Corporation	2		100	100	100	1	100	Yes	7	medium	nr	no
USA	529900K9B0N5BT6948 47US05120	2	Yorktown Financial Companies Inc.	10	Corporation	2		100	100	100	1	100	Yes	7	big	nr	no
USA	549300SOD3H1VN979 O52	1	Questar Asset Management Inc.	8	Corporation	2	United States Securities and Exchange Commission	100	100	100	1	100	Yes	7	small	OS	no
USA	529900K9B0N5BT6948 47US05290	2	Questar Agency Inc.	10	Corporation	2		100	100	100	1	100	Yes	7	small	nr	no
USA	529900K9B0N5BT6948 47US05540	2	Allianz Aviation Managers LLC	10	Limited Liability Company	2		100	100	100	1	100	Yes	1	small	nr	no
USA	529900K9B0N5BT6948 47US05560	2	EF Solutions LLC	10	Limited Liability Company	2		100	100	100	1	100	Yes	1	small	nr	no
USA	529900K9B0N5BT6948 47US06180	2	Euler Hermes Collections North America Company	99	Other	2		100		100	1		Yes	10	small	nr	no
USA	529900K9B0N5BT6948 47US06190	2	PFP Holdings Inc.	10	Corporation	2		100	100	100	1	100	Yes	1	big	nr	no
USA	529900K9B0N5BT6948 47US06300	2	Allianz US Investment GP LLC	10	Limited Liability Company	2		100	100	100	1	100	Yes	1	small	nr	no
USA	529900K9B0N5BT6948 47US06310	2	Allianz US Investment LP	10	Limited Partnership	2		100	100	100	1	100	Yes	1	big	nr	no
USA	529900K9B0N5BT6948 47US06320	2	PGREF V 1301 Sixth Investors I LLC	10	Limited Liability Company	2		100	100	100	1	100	Yes	1	small	nr	no
USA	529900K9B0N5BT6948 47US06330	2	PGREF V 1301 Sixth Investors I LP	10	Limited Partnership	2		100	100	100	1	100	Yes	1	small	nr	no
USA	529900K9B0N5BT6948 47US06340	2	Allianz Asset Management U.S. Holding II LLC	8	Limited Liability Company	2		100	100	100	1	100	Yes	4	big	05	no
USA	549300KSF8OUNBMC6 X61	1	AGCS Marine Insurance Company	2	Corporation	2	Illinois Department of Insurance	100	100	100	1	100	Yes	1	big	icor	yes
USA	529900K9B0N5BT6948 47US06420	2	Allianz US Private REIT GP LLC	10	Limited Liability Company	2		100	100	100	1	100	Yes	1	small	nr	no
USA	529900K9B0N5BT6948 47US06430	2	Allianz US Private REIT LP	10	Limited Partnership	2		100	100	100	1	100	Yes	1	big	nr	no
USA	529900K9B0N5BT6948 47US06440	2	Allianz One Beacon GP LLC	10	Limited Liability Company	2		100	100	100	1	100	Yes	1	small	nr	no

Country C0010	Identification code of the undertaking C0020	Type of code of the ID of the undertaking C0030	Legal name of the undertaking C0040	Type of under- taking C0050	Legal form C0060	Category (mutual/ non- mutual) C0070	Supervisory authority	% capital share C0180	% used for the establishment of accounting consolidated accounts C0190	% voting rights C0200	Level of influence C0220	Proportional share used for the Group solvency calculation C0230	Inclusion in the scope of Group supervision [Yes/No] C0240	Method used and under method 1, treatment of the undertaking C0260	Size	Regulation status ditional informat	Internal model used for Group reporting
	529900K9B0N5BT6948				0000										Au		
USA	47US06450 529900K9B0N5BT6948	2	Allianz One Beacon LP	10	Limited Partnership	2		100	100	100	1	100	Yes	1	small	nr	no
USA	47US06500	2	Chicago Parking Meters LLC	99	Limited Liability Company	2		50	25	50	2	25	Yes	10	big	nr	no
USA	549300E697BTBRK2C1 59	1	Allianz Life Insurance Company of Missouri	1	Corporation	2	Department of Insurance, Financial Institutions, a	100	100	100	1	100	Yes	7	big	icor	no
USA	588D99A5K87IUTRESQ 38	1	Dresdner Kleinwort Pfandbriefe Investments II Inc.	10	Corporation	2		100	100	100	1	100	Yes	7	big	nr	no
USA	529900K9B0N5BT6948 47US06730	2	Wildlife Works Carbon LLC	99	Limited Liability Company	2		10	10	10	2	10	Yes	10	medium	nr	no
USA	529900K9B0N5BT6948 47US06740	2	Archstone Multifamily Partners AC LP	99	Limited Partnership	2		29	29	29	2	29	Yes	10	big	nr	no
USA	529900K9B0N5BT6948 47US06840	2	Deeside Investments Inc.	99	Corporation	2		50	50	50	1	50	Yes	10	medium	nr	no
USA	549300YEW3JYOG91O S74	1	Allianz Real Estate of America LLC	99	Limited Liability Company	2		100	100	100	1	100	Yes	10	small	nr	no
USA	529900K9B0N5BT6948 47US06860	2	Four Oaks Place LP	99	Limited Partnership	2		49	49	49	2	49	Yes	10	big	nr	no
USA	529900K9B0N5BT6948 47US06870	2	PGA Global Services LLC	8	Limited Liability Company	2		100	96	100	1	96	Yes	4	medium	05	no
USA	529900K9B0N5BT6948 47US06890	2	Euler Hermes North America Holding Inc.	10	Corporation	2		100	79	100	1	79	Yes	1	big	nr	yes
USA	529900K9B0N5BT6948 47US06900	2	Allianz Fund Investments Inc.	10	Corporation	2		100	100	100	1	100	Yes	7	big	nr	no
USA	549300VMWA5T1ZC4B 481	1	Allianz Technology of America Inc.	10	Corporation	2		100	100	100	1	100	Yes	1	medium	nr	no
USA	529900K9B0N5BT6948 47US07060	2	AZ Real Estate GP LLC	10	Limited Liability Company	2		100	100	100	1	100	Yes	1	small	nr	no
USA	529900K9B0N5BT6948 47US07070	2	490 Fulton JV LP	10	Limited Partnership	2		97	97	97	1	97	Yes	1	small	nr	no
USA	529900K9B0N5BT6948 47US07110	2	490 Fulton REIT LP	10	Limited Partnership	2		100	97	100	1	97	Yes	1	small	nr	no
USA	529900K9B0N5BT6948 47US07120	2	490 Lower Unit GP LLC	10	Limited Liability Company	2		100		100	1		Yes	1	small	nr	no
USA	529900K9B0N5BT6948 47US07130	2	490 Lower Unit LP	10	Limited Partnership	2		100	97	100	1	97	Yes	1	big	nr	no
USA	529900K9B0N5BT6948 47US07140	2	PIMCO GP I LLC	10	Limited Liability Company	2		100	96	100	1	96	Yes	4	small	nr	no
USA	529900K9B0N5BT6948 47US07150	2	PIMCO GP III LLC	10	Limited Liability Company	2		100	96	100	1	96	Yes	4	small	nr	no

Solvency II SFCR 2017 - Allianz Group

Country	Identification code of the undertaking	Type of code of the ID of the undertaking	Legal name of the undertaking	Type of under- taking	Legal form	Category (mutual/ non- mutual)	Supervisory authority	% capital share	% used for the establishment of accounting consolidated accounts	% voting rights	Level of influence	Proportional share used for the Group solvency calculation	Inclusion in the scope of Group supervision [Yes/No]	Method used and under method 1, treatment of the undertaking	Size	Regulation status	Internal model used for Group reporting
C0010	C0020	C0030	C0040	C0050	C0060	C0070	C0080	C0180	C0190	C0200	C0220	C0230	C0240	C0260	Ado	ditional informat	ion
USA	529900K9B0N5BT6948 47US07160	2	PIMCO GP V LLC	10	Limited Liability Company	2		100	96	100	1	96	Yes	4	small	nr	no
USA	529900K9B0N5BT6948 47US07170	2	PIMCO GP VII LLC	10	Limited Liability Company	2		100	96	100	1	96	Yes	4	small	nr	no
USA	529900K9B0N5BT6948 47US07180	2	PIMCO GP IX LLC	10	Limited Liability Company	2		100	96	100	1	96	Yes	4	small	nr	no
USA	529900K9B0N5BT6948 47US07190	2	PIMCO GP X LLC	10	Limited Liability Company	2		100	96	100	1	96	Yes	4	small	nr	no
USA	529900K9B0N5BT6948 47US07200	2	PIMCO GP XI LLC	10	Limited Liability Company	2		100	96	100	1	96	Yes	4	small	nr	no
USA	529900K9B0N5BT6948 47US07210	2	PIMCO GP XII LLC	10	Limited Liability Company	2		100	96	100	1	96	Yes	4	small	nr	no
USA	529900K9B0N5BT6948 47US07220	2		10	Limited Liability Company	2		100	96	100	1	96	Yes	4	small	nr	no
USA	54930045TZHETDA1Y8 50	1	San Francisco Reinsurance Company	3		2	California Department of Insurance	100	100	100	1	100	Yes	1	big	icor	yes
USA	529900K9B0N5BT6948 47US07290	2	Inforce Solutions LLC	10	Limited Liability Company	2		100	100	100	1	100	Yes	7	small	nr	no
USA	529900K9B0N5BT6948 47US07320	2	PIMCO REIT Management LLC	10	Limited Liability Company	2		100	96	100	1	96	Yes	4	small	nr	no
USA	529900K9B0N5BT6948 47US07330	2	PIMCO GP XIV LLC	10	Limited Liability Company	2		100	96	100	1	96	Yes	4	small	nr	no
USA	529900K9B0N5BT6948 47US07360	2		99	Limited Partnership	2		100	100	100	1	100	Yes	1	n/a	nr	no
USA	529900K9B0N5BT6948 47US07390	2	Allianz Chicago Private Reit LP	10	Limited Partnership	2		100	100	100	1	100	Yes	1	big	nr	no
USA	529900K9B0N5BT6948 47US07420	2	AZ/JH Co-Investment Venture (IL) LP	99	Limited Partnership	2		80	80	50	2	80	Yes	10	big	nr	no
USA	529900K9B0N5BT6948 47US07430	2		99	Limited Partnership	2		80	80	50	2	80	Yes	10	big	nr	no
USA	529900K9B0N5BT6948 47US07560	2		99	Investment Fund	2		96	95	95	1	95	Yes	7	n/a	nr	no
USA	529900K9B0N5BT6948 47US07600	2	AllianzGI Emerging Markets Debt Fund	99	Investment Fund	2		43	43	43	1	43	Yes	7	n/a	nr	no
USA	529900K9B0N5BT6948 47US07660	2		99	Investment Fund	2		100	100	100	1	100	Yes	7	n/a	nr	no
USA	529900K9B0N5BT6948 47US07750	2	AllianzGI Best Styles Emerging Markets Equity Fund	99	Investment Fund	2		85	85	85	1	85	Yes	7	n/a	nr	no
USA	549300IQWAU8OCFDP X26	1	PIMCO RealPath Blend 2055 Fund	99	Investment Fund	2		38	38	38	1	38	Yes	7	n/a	nr	no

Country	Identification code of the undertaking	Type of code of the ID of the undertaking	Legal name of the undertaking	Type of under- taking	Legal form	Category (mutual/ non- mutual)	Supervisory authority	% capital share	% used for the establishment of accounting consolidated accounts	% voting rights	Level of influence	Proportional share used for the Group solvency calculation	Inclusion in the scope of Group supervision [Yes/No]	Method used and under method 1, treatment of the undertaking	Size	Regulation status	Internal model used for Group reporting
C0010	C0020	C0030	C0040	C0050	C0060	C0070	C0080	C0180	C0190	C0200	C0220	C0230	C0240	C0260	Ad	ditional informatio	on
USA	5493003398VI0HLGNW 73	1	PIMCO RealPath 2055 Fund	99	Investment Fund	2		72	71	71	1	71	Yes	7	n/a	nr	no
USA	529900K9B0N5BT6948 47US08060	2	PIMCO Real Return Limited Duration Fund	99	Investment Fund	2		31	31	31	1	31	Yes	7	n/a	nr	no
USA	529900K9B0N5BT6948 47US08100	2	AMLI-Allianz Investment LP	99	Limited Partnership	2		75	75	50	2	75	Yes	10	medium	nr	no
USA	529900K9B0N5BT6948 47US08110	2	PIMCO GP XV LLC	10	Limited Liability Company	2		100	96	100	1	96	Yes	4	small	nr	no
USA	529900K9B0N5BT6948 47US08120	2	114 Venture LP	99	Limited Partnership	2		50	50	50	2	50	Yes	10	big	nr	no
USA	529900K9B0N5BT6948 47US08170	2	Allianz Renewable Energy Partners of America LLC	10	Limited Liability Company	2		100	100	100	1	100	Yes	1	big	nr	no
USA	529900K9B0N5BT6948 47US08200	2	Waterford Blue Lagoon LP	99	Limited Partnership	2		49	49	49	2	49	Yes	10	big	nr	no
USA	529900K9B0N5BT6948 47US08310	2	PIMCO COF II LLC	10	Limited Liability Company	2		100	96	100	1	96	Yes	4	small	nr	no
USA	529900K9B0N5BT6948 47US08320	2	PIMCO GP XVI LLC	10	Limited Liability Company	2		100	96	100	1	96	Yes	4	small	nr	no
USA	529900K9B0N5BT6948 47US08330	2	PIMCO GP XVII LLC	10	Limited Liability Company	2		100	96	100	1	96	Yes	4	small	nr	no
USA	529900K9B0N5BT6948 47US08350	2	NGI Group Holdings LLC	99	Limited Liability Company	2		30	30	30	2	30	Yes	10	small	nr	no
USA	529900K9B0N5BT6948 47US08360	2	Lennar Multifamily Venture LP	99	Limited Partnership	2		11	11	11	2	11	Yes	10	big	nr	no
USA	529900K9B0N5BT6948 47US08370	2	APK US Investment GP LLC	10	Limited Liability Company	2		100	100	100	1	100	Yes	4	small	nr	no
USA	529900K9B0N5BT6948 47US08380	2	APK US Investment LP	10	Limited Partnership	2		100	100	100	1	100	Yes	4	medium	nr	no
USA	529900K9B0N5BT6948 47US08400	2	Blue Vista Student Housing Select Strategies Fund L.P.	99	Limited Partnership	2		25	25	25	2	25	Yes	10	small	nr	no
USA	529900K9B0N5BT6948 47US08410	2	Allianz France US REIT LP	10	Limited Partnership	2		100	100	100	1	100	Yes	1	big	nr	no
USA	529900K9B0N5BT6948 47US08420	2	Allianz France US REIT GP LLC	10	Limited Liability Company	2		100	100	100	1	100	Yes	1	small	nr	no
USA	529900K9B0N5BT6948 47US08430	2	The State-Whitehall Company LP	99	Limited Partnership	2		50	50	50	2	50	Yes	10	medium	nr	no
USA	529900K9B0N5BT6948 47US08450	2	Allianz Presse US REIT GP LLC	10	Limited Liability Company	2		100	100	100	1	100	Yes	1	small	nr	no
USA	529900K9B0N5BT6948 47US08460	2	Allianz Presse US REIT LP	10	Limited Partnership	2		100	100	100	1	100	Yes	1	medium	nr	no
USA	529900K9B0N5BT6948 47US08470	2	PIMCO GP XVIII LLC	10	Limited Liability Company	2		100	96	100	1	96	Yes	4	small	nr	no

185

Country	Identification code of the undertaking	Type of code of the ID of the undertaking	Legal name of the undertaking	Type of under- taking	Legal form	Category (mutual/ non- mutual)	Supervisory authority	% capital share	% used for the establishment of accounting consolidated accounts	% voting rights	Level of	Proportional share used for the Group solvency calculation	Inclusion in the scope of Group supervision [Yes/No]	Method used and under method 1, treatment of the undertaking	Size	Regulation status	Internal model used for Group reporting
C0010	C0020	C0030	C0040	C0050	C0060	C0070	C0080	C0180	C0190	C0200	C0220	C0230	C0240	C0260	Ado	litional informati	on
USA	529900K9B0N5BT6948 47US08480	2	EP Tactical GP LLC	10	Limited Liability Company	2		100	96	100	1	96	Yes	4	small	nr	no
USA	529900K9B0N5BT6948 47US08490	2	Podium Fund HY REIT Owner LP	99	Limited Partnership	2		44	44	44	2	44	Yes	10	small	nr	no
USA	529900K9B0N5BT6948 47US08500	2	Allianz HY Investor LP	10	Limited Partnership	2		100	100	100	1	100	Yes	1	big	nr	no
USA	529900K9B0N5BT6948 47US08530	2	Allianz HY Investor GP LLC	10	Limited Liability Company	2		100	100	100	1	100	Yes	1	small	nr	no
USA	529900K9B0N5BT6948 47US08550	2	LBA IV-PPI Venture LLC	99	Limited Liability Company	2		45	45	45	2	45	Yes	10	big	nr	no
USA	529900K9B0N5BT6948 47US08590	2	LBA IV-PPII-Office Venture LLC	99	Limited Liability Company	2		45	45	45	2	45	Yes	10	medium	nr	no
USA	529900K9B0N5BT6948 47US08600	2	LBA IV-PPII-Retail Venture LLC	99	Limited Liability Company	2		45	45	45	2	45	Yes	10	medium	nr	no
USA	529900K9B0N5BT6948 47US08630	2	PIMCO GP XIX LLC	10	Limited Liability Company	2		100	96	100	1	96	Yes	4	small	nr	no
USA	529900K9B0N5BT6948 47US08640	2	PIMCO GP XX LLC	10	Limited Liability Company	2		100	96	100	1	96	Yes	4	small	nr	no
USA	529900K9B0N5BT6948 47US08670	2	Bravo II CIV LLC	10	Limited Liability Company	2		100	96	100	1	96	Yes	4	small	nr	no
USA	529900K9B0N5BT6948 47US08680	2	COF II CIV LLC	10	Limited Liability Company	2		100	96	100	1	96	Yes	4	small	nr	no
USA	529900K9B0N5BT6948 47US08710	2	PIMCO GP XXI LLC	10	Limited Liability Company	2		100	96	100	1	96	Yes	4	small	nr	no
USA	549300YQPRPLSRBEJ3 46	1	Allianz US Private Credit Solutions GP LLC	10	Limited Liability Company	2		100	100	100	1	100	Yes	4	small	nr	no
USA	549300XXTLPW4O13L 282	1	Allianz US Private Credit Solutions GP II LLC	10	Limited Liability Company	2		100	100	100	1	100	Yes	4	small	nr	no
USA	529900K9B0N5BT6948 47US08800	2	PIMCO GP XXII LLC	10	Limited Liability Company	2		100	96	100	1	96	Yes	4	small	nr	no
USA	529900K9B0N5BT6948 47US08810	2	PIMCO GP XXI-C LLC	10	Limited Liability Company	2		100	96	100	1	96	Yes	4	small	nr	no
USA	529900K9B0N5BT6948 47US08820	2	Lincoln Infrastructure USA Inc.	10	Corporation	2		100	100	100	1	100	Yes	1	small	nr	no
USA	529900K9B0N5BT6948 47US08830	2	AllianzGI Global High Yield Fund	99	Investment Fund	2		95	95	95	1	95	Yes	7	n/a	nr	no
USA	529900K9B0N5BT6948 47US08840	2	Columbia REIT - 333 Market Street LP	99	Limited Partnership	2		22	22	22	2	22	Yes	10	small	nr	no
USA	529900K9B0N5BT6948 47US08850	2	Columbia REIT-University Circle LP	99	Limited Partnership	2		22	22	22	2	22	Yes	10	small	nr	no
USA	529900K9B0N5BT6948 47US08890	2	AllianzGI Renewable Energy Fund III (US) GP LLC	10	Limited Liability Company	2		100	100	100	1	100	Yes	4	small	nr	no

Country	Identification code of the undertaking	Type of code of the ID of the undertaking	Legal name of the undertaking	Type of under- taking	Legal form	Category (mutual/ non- mutual)	Supervisory authority	% capital share	% used for the establishment of accounting consolidated accounts	% voting rights	Level of influence	Proportional share used for the Group solvency calculation	Inclusion in the scope of Group supervision [Yes/No]	Method used and under method 1, treatment of the undertaking	Size	Regulation status	Internal model used for Group reporting
C0010	C0020	C0030	C0040	C0050	C0060	C0070	C0080	C0180	C0190	C0200	C0220	C0230	C0240	C0260	Ad	lditional informat	ion
USA	529900K9B0N5BT6948 47US08940	2	1800 M Street Venture LP	99	Limited Partnership	2		43	43	43	2	43	Yes	10	small	nr	no
USA	529900K9B0N5BT6948 47US08960	2	1515 Broadway Realty LP	99	Limited Partnership	2		35	35	35	2	35	Yes	10	small	nr	no
USA	529900K9B0N5BT6948 47US09000	2	Allianz Renewable Energy Partners of America 2 LLC	10	Limited Liability Company	2		100	100	100	1	100	Yes	1	small	nr	no
USA	54930080OF6FE5475D 38	1	AllianzGI Managed Futures	99	Limited Liability Company	2		99	99	99	1	99	Yes	4	n/a	nr	no
USA	549300ISX5TXR41IFH2 0	1	AllianzGI Multi Asset Opportunities LLC	99	Limited Liability Company	2		99	99	99	1	99	Yes	4	n/a	nr	no
USA	529900K9B0N5BT6948 47US09110	2	PIMCO GP XXIV LLC	10	Limited Liability Company	2		100	96	100	1	96	Yes	4	small	nr	no
USA	529900K9B0N5BT6948 47US09120	2	BRAVO III CIV LLC	10	Limited Liability Company	2		100	96	100	1	96	Yes	4	small	nr	no
USA	529900K9B0N5BT6948 47US09160	2	AllianzGI Real Estate Debt Fund	99	Investment Fund	2		100	100	100	1	100	Yes	7	n/a	nr	no
USA	549300MCMRGG5KY4I 027	1	AllianzGI International Small Cap Opportunities LLC	99	Limited Liability Company	2		99	99	99	1	99	Yes	4	n/a	nr	no

LIST OF TABLES

Table 1: Non-life – reconciliation of the underwriting performance as shown in the financial statements and in the QRT S.05.01.0	2_12
Table 2: Non-life – underwriting performance by material geographical area	12
Table 3: Non-life – underwriting performance by material Solvency II line of business	13
Table 4: Life – reconciliation of the underwriting performance as shown in the financial statements and in the QRT S.05.01.02	14
Table 5: Life – underwriting performance by material geographical area	14
Table 6: Life – underwriting performance by material Solvency II line of business	15
Table 7: Asset allocation	16
Table 8: Development of the investment result	16
Table 9: Development of interest and similar income (net of interest expenses) – split by instruments	16
Table 10: Composition of the other comprehensive income	17
Table 11: Board committees	21
Table 12: Group committees	22
Table 13: Supervisory Board committees	23
Table 14: Allianz Group policies	28
Table 15: Key elements of the risk management process and their relation to risk categories the Allianz Group is exposed to	36
Table 16: Allianz Group ad-hoc ORSA triggers	39
Table 17: Provider jurisdictions	44
Table 18: Solvency II Capital Requirement per risk category	48
Table 19: Risk mitigation techniques to mitigate counterparty risk	54
Table 20: Impact of selected credit scenarios on internal credit risk	
Table 21: Rating distribution of Allianz Group's fixed-income portfolio ¹ – fair value	
Table 22: Reconciliation between IFRS and Solvency II	62
Table 23: Consolidated MVBS technical provisions by aggregated Solvency II LoB	
Table 24: Consolidated reinsurance recoverables by aggregated Solvency II LoB	70
Table 25: Technical provisions and reinsurance recoverables by aggregated Solvency II LoB	71
Table 26: Details of technical provisions net of reinsurance recoverables by Solvency II LoB	
Table 27: Non-life consolidated MVBS (net of reinsurance) technical provision movements compared to previous year	73
Table 28: Life consolidated MVBS (net of reinsurance) technical provision movements compared to previous year	73
Table 29: Valuation differences of technical provisions (scope and valuation)	74
Table 30: Reinsurance recoverables according to IFRS and MVBS	74
Table 31: Changes in defined benefit plans	80
Table 32: Asset allocation of plan assets	
Table 33: Assumptions for defined benefit plans	81
Table 34: Future minimum lease payments – operating leases	83
Table 35: Reconciliation between IFRS and MVBS excess of assets over liabilities	89
Table 36: Eligible Own Funds (excluding Own Funds from other financial sector and from undertakings included via D&A)	
Table 37: Eligible Own Funds (including Own Funds from other financial sector and from undertakings included via D&A)	90
Table 38: Breakdown of basic Own Funds (after deductions)	91
Table 39: Breakdown of basic Own Funds (after deductions)	
Table 40: Subordinated bonds outstanding as of 31 December 2017 – counted under transitional rules	92
Table 41: Subordinated bonds outstanding as of 31 December 2017 – not counted under transitional rules	
Table 42: Overview of major deductions relating to unavailable Solo Own Funds by legal entity	
Table 43: Own Funds movement	
Table 44: Change in Own Funds per tier	
Table 45: Undertaking-specific parameters used by entities within the Allianz Group	
Table 46: Overview of differences between the standard formula and the internal model by risk module	100

LIST OF FIGURES

Figure 1: Internal control framework	24
Figure 2: Top Risk Assessment on Group level	38
Figure 3: Own Funds as defined by Solvency II	88
Figure 4: Illustration of the compilation process for eligible Own Funds (in € thou)	88
Figure 5: Structure of the internal model	98
Figure 6: The structure of the standard formula	99